



# HR Analytics Dashboard



Female



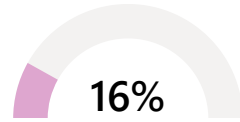
Male

Human  
Resources

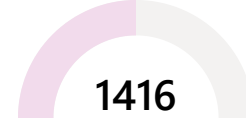
Research &  
Development

Sales

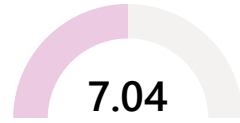
Attrition Rate



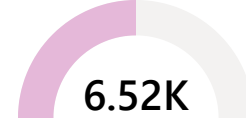
Count of Employee



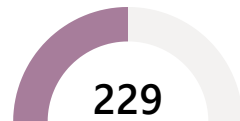
Average Years



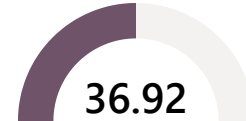
Average Salary



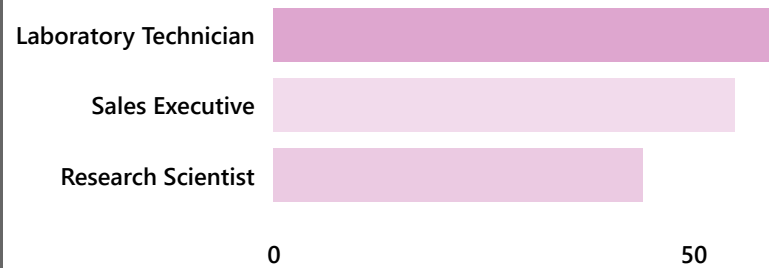
Attrition



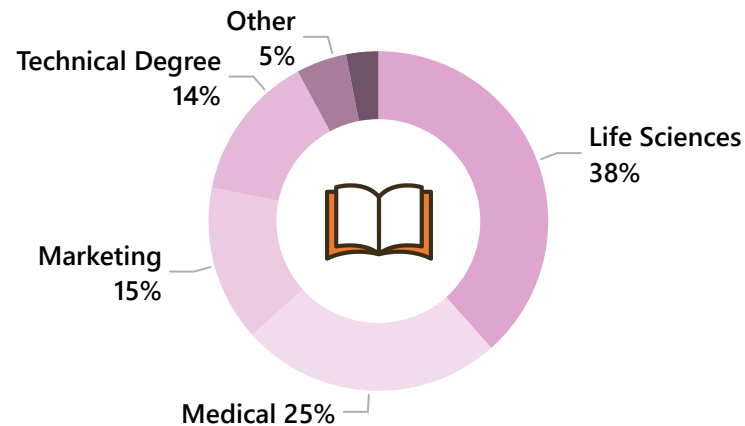
Count of Employee



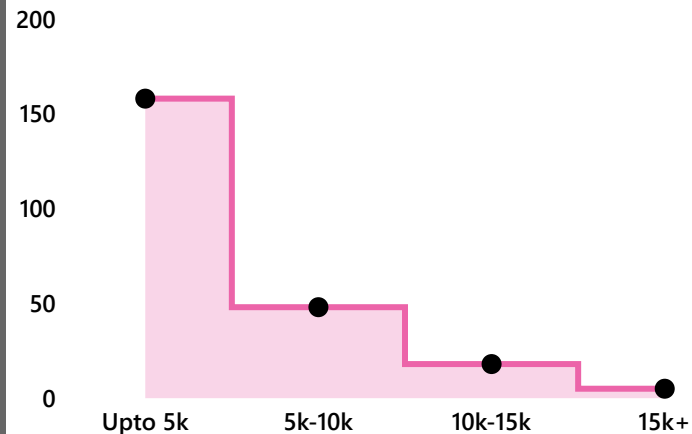
## Attrition by Job Role



## Attrition by Education



## Attrition by SalarySlab



JobRole

1 2 3 4 Total

Sales Representative	7	10	9	7	33
Sales Executive	16	9	18	12	55
Research Scientist	11	10	14	9	44
Research Director	0	1	1	0	2
Manufacturing Director	2	2	3	2	9
Total	36	32	45	30	143

## Attrition by Years at Company

