

Credit Card Transaction Report

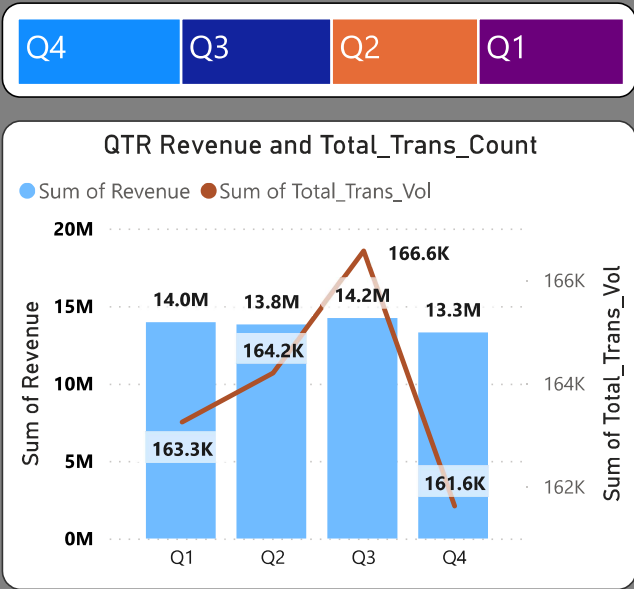
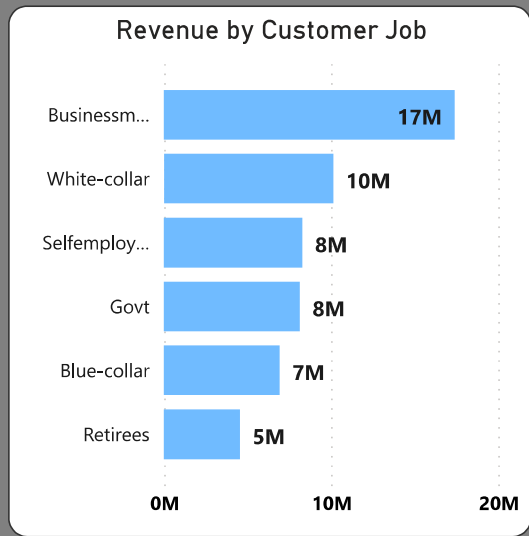
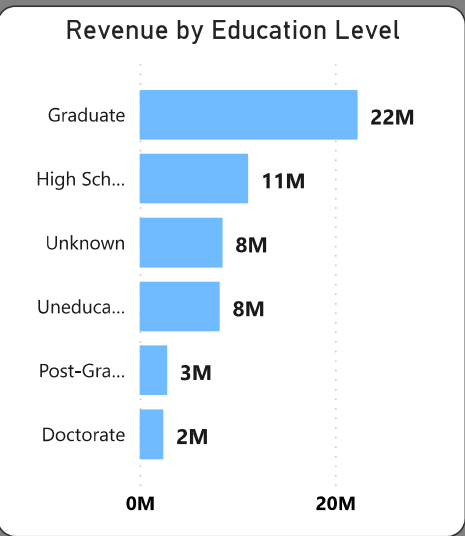
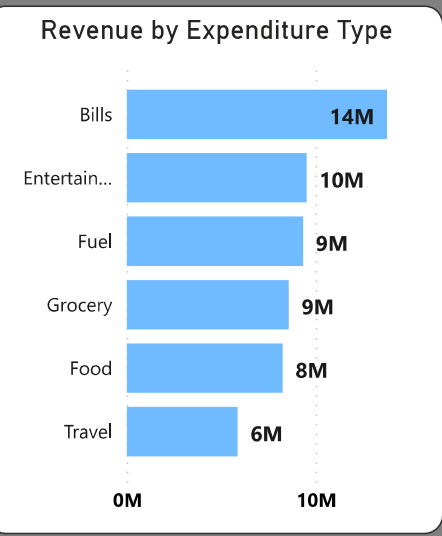
Revenue
55M

Total Interest
8M

Trans_Amount
45M

Trans_Count
656K

Card_Category	Sum of Revenue	Sum of Total_Trans_Amt	Sum of Interest_Earned
Blue	46139398	36957875	6495888
Gold	2454072	2024078	373784
Platinum	1135608	953314	161629
Silver	5586332	4586746	812081
Total	55315410	44522013	7843382



Week_Start_Date
All

Silver Blue Gold Platinum

Med Low High

F M

Revenue by Use Chip

Use Chip	Revenue (M)
Swipe	35M
Chip	17M
Online	3M

Revenue by Card Category

Card Category	Revenue (M)
Blue	46M
Silver	6M
Gold	2M
Platinum	1M

Credit Card Customer Report

Q4

Q3

Q2

Q1

Week_Start_Date

All

Revenue

55M

Total Interest

8M

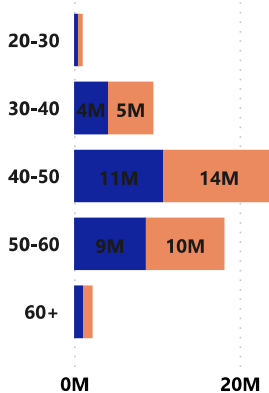
Income

576M

CSS

3.19

Revenue by Age Group



M

30M

F

25M

Silver

Blue

Gold

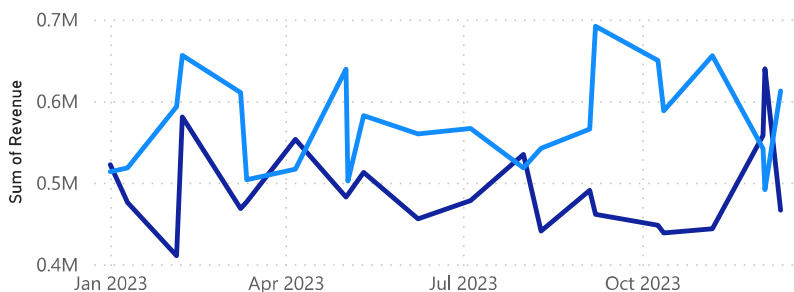
Platinum

Swipe

Online

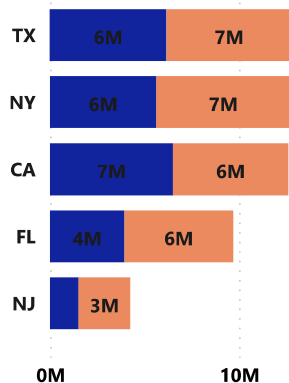
Chip

Revenue by Week

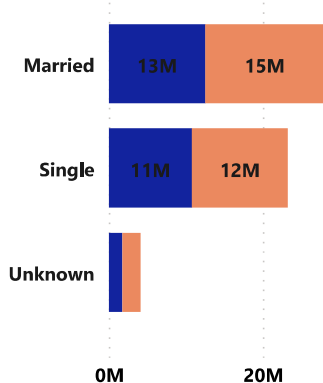


Customer_Job	Sum of Revenue	Sum of Income	Sum of Interest_Earned
Blue-collar	6904279	72262158	952801
Businessman	17387832	186959919	2539390
Govt	8111701	88773989	1160016
Retirees	4535184	48675030	630359
Total	55315410	575914439	7843382

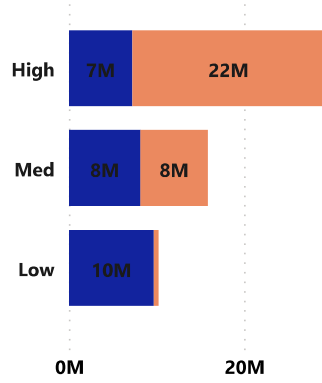
Top 5 State code



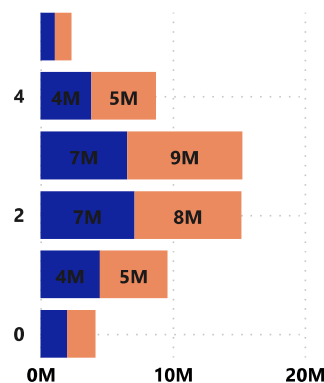
Revenue by Marital Status



Revenue by Income Group



Revenue by Dependent Count



Revenue by Education Level

