

# ROAD ACCIDENT ANALYSIS

Road Surface

All

Weather\_Conditions

All

Total CY Casualties

195.7K

-11.9%

Total CY Accidents

144.4K

-11.7%

CY Fatal Casualties

2.9K

-33.3%

CY Serious Casualties

27.0K

-16.2%

CY Slight Casualties

165.8K

-10.6%

Casualties by Vehicle Type



**Agricultural**

399



**Bike**

15610



**Bus**

6573



**Car**

155804



**Others**

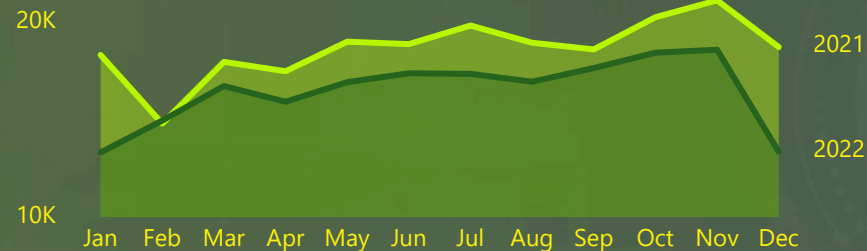
1446



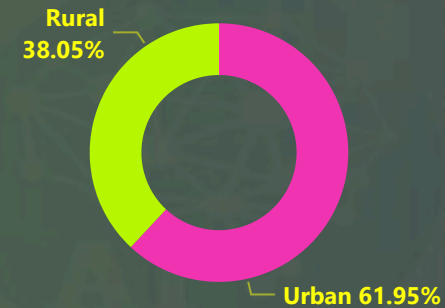
**Van**

15905

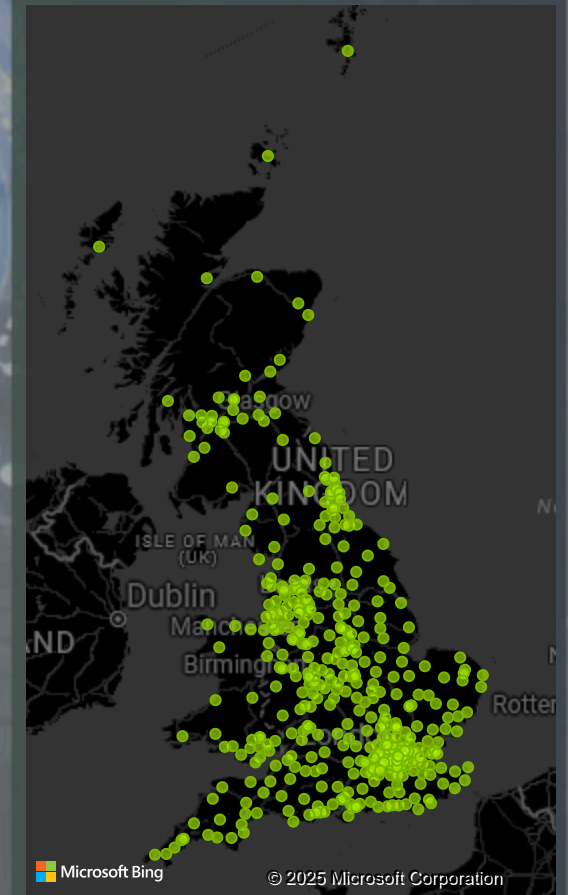
CY Casualties vs PY Casualties Monthly Trend



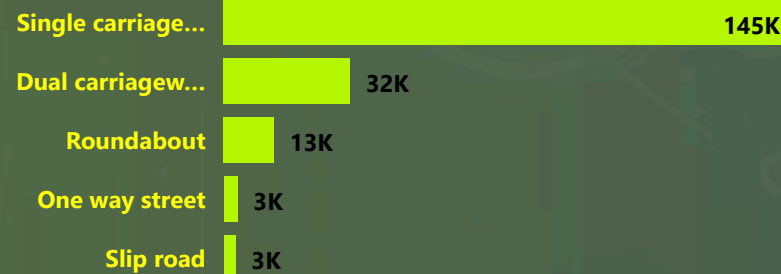
CY Casualties by Urban/Rural



Casualties by Location



CY Casualties by Road\_Type



Casualties by Light Condition

