

Netflix Userbase Dashboard

Female

Male

Country

All

Total Monthly Revenue

31.27K

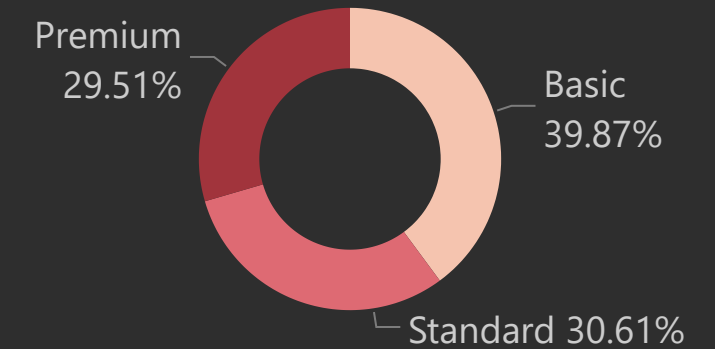
Total no. of Subscribers

2500

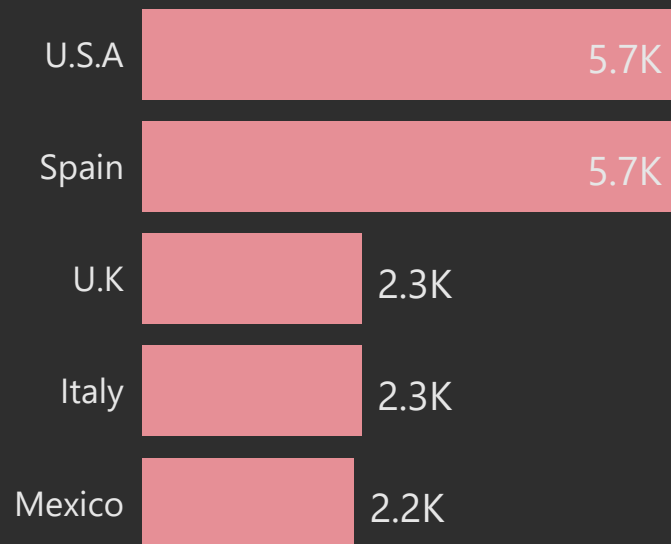
User's Avg time on Netflix

0.99

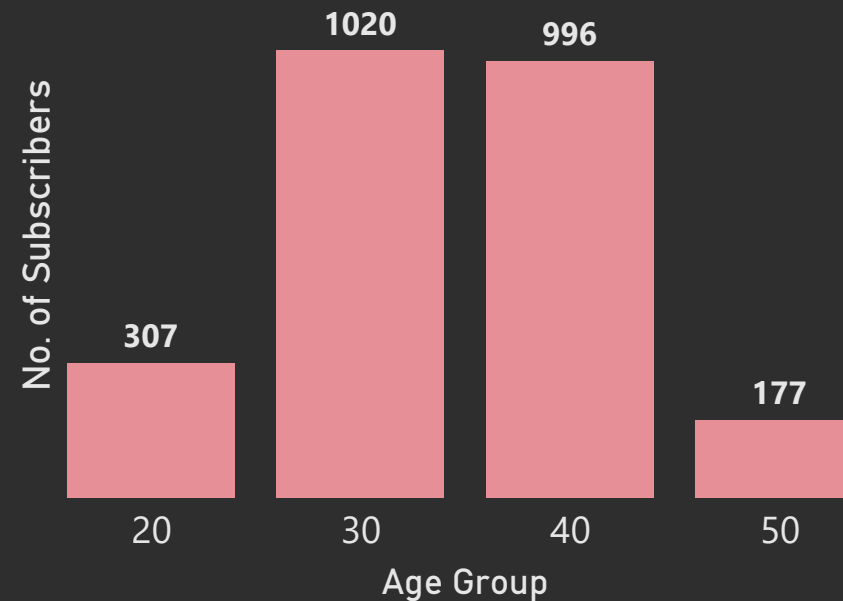
Monthly Revenue by Subscription Type



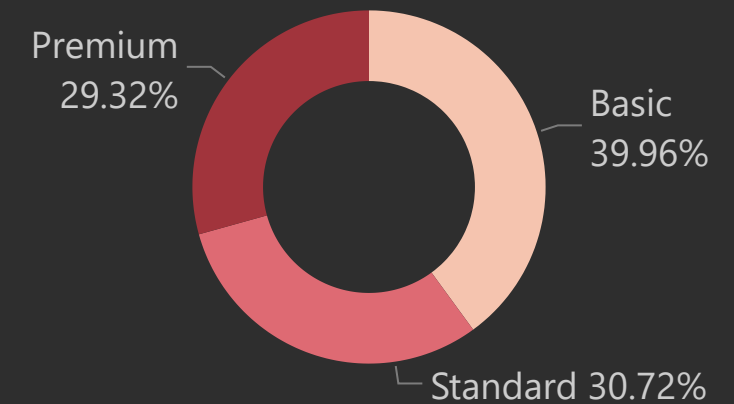
Top 5 Countries on the bases of Monthly Revenue



No. of Subscribers on the bases of Age Groups



No. of subscribers by Subscription Type



Report & Insights :

1. **U.S.A, Spain & U.K are the 3 Top countries on the bases of Monthly Revenue.**
2. **Most of the subscribers are between the age group of 30 to 49 (80.64%).**
3. **Female Subscribers are more the Male Subscribers.**
4. **Most of the revenue is generated by Basic & Standard Plans~(70%).**
5. **Most of the subscribers chose Basic & Standard Plans~(71%).**