

# Credit Card Transaction Report

Revenue

57M

Tot. Interest

8M

Amount

46M

Total Transaction

667K

Q4

Q3

Q2

Q1

week\_start\_date

All

F

M

Gold

Silver

Blue

Platinum

card_category	Sum of Revenue	Sum of total_trans_amt	Sum of total_trans_ct
---------------	----------------	------------------------	-----------------------

Silver	5659109	4647596	49172
--------	---------	---------	-------

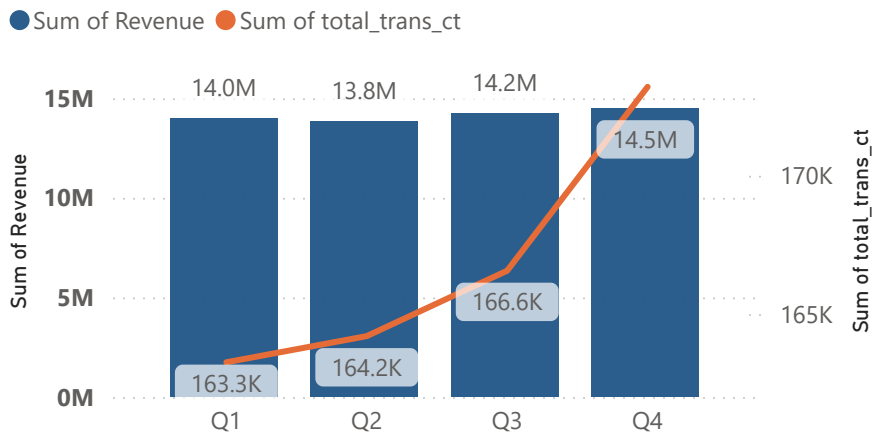
Platinum	1135608	953314	7490
----------	---------	--------	------

Gold	2533682	2091362	18781
------	---------	---------	-------

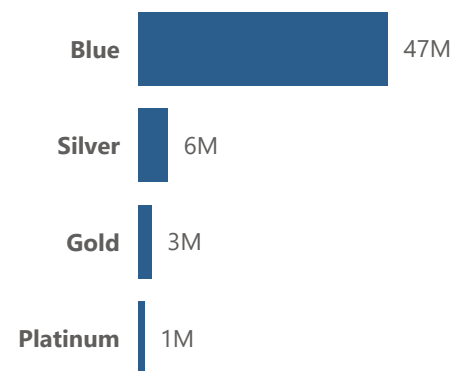
Blue	47188612	37840749	591791
------	----------	----------	--------

Total	56517011	45533021	667234
-------	----------	----------	--------

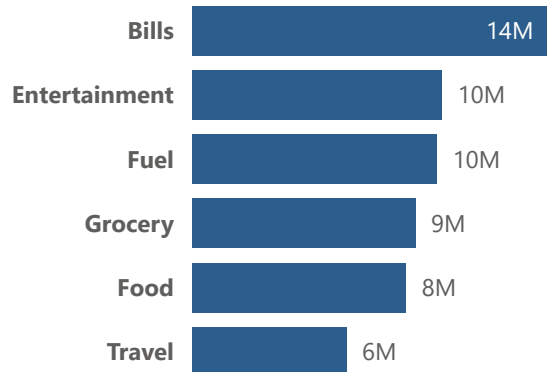
Revenue and total\_trans\_ct by qtr



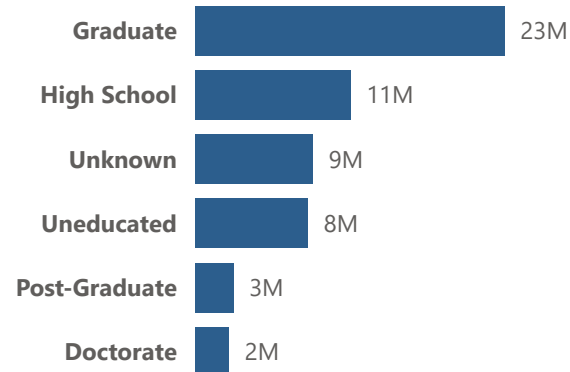
Revenue by Card Type



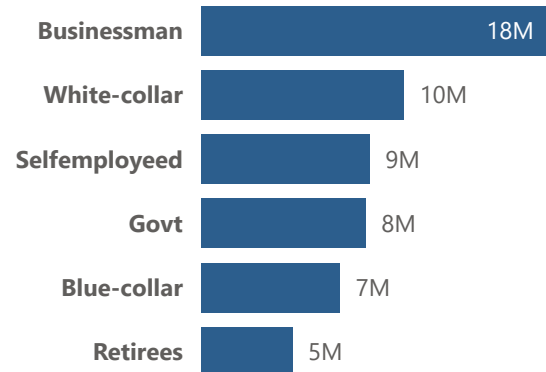
Revenue by exp\_type



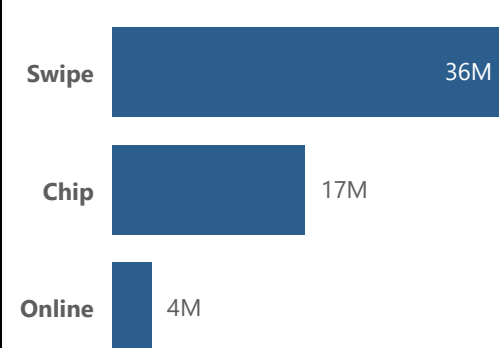
Revenue by Education Level



Revenue by Employment



Revenue by Expenditure Type



# Credit Card Customer Report

Q4

Q3

Q2

Q1

week\_start\_date

All

Revenue

57M

Tot. Interest

8M

Income

588M

CSS

3.2

M

F

Gold

Silver

Blue

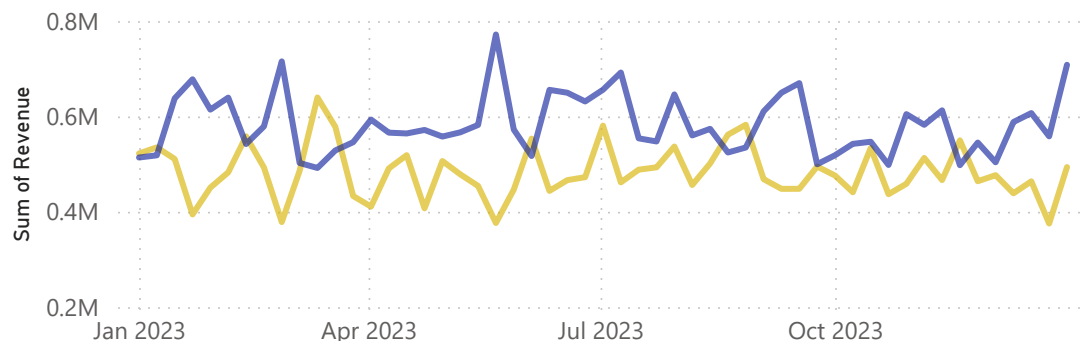
Platinum

Swipe

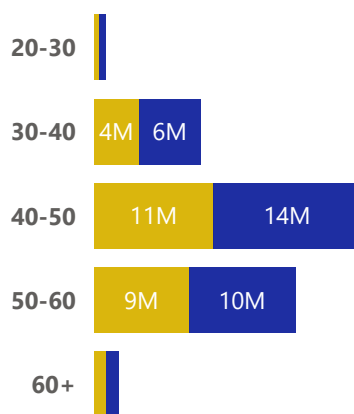
Online

Chip

Revenue by Year, Month, Day and gender

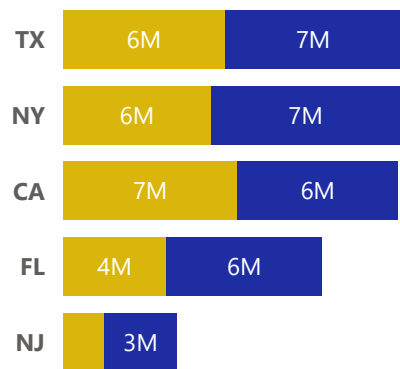


Revenue by Age Group

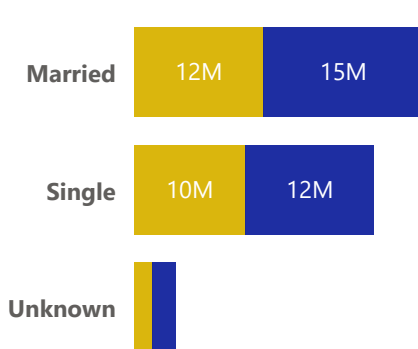


customer_job	Sum of Revenue	Sum of interest_earned	Sum of income
Businessman	17697472	2584604	19035043
White-collar	10283124	1464691	10561847
Govt	8335534	1182231	9083472
Selfemployeed	8542826	1141510	7765993
Blue-collar	7040606	967751	7351697
Total	56517011	7982480	58759978

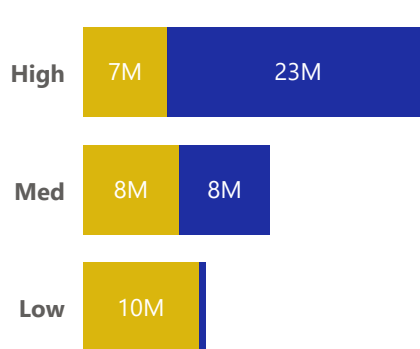
Top 5 State



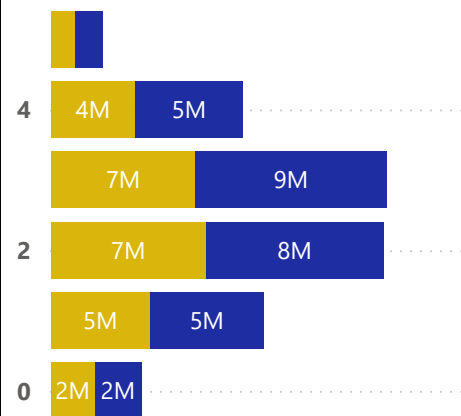
Revenue by Marital Status



Revenue by Income Group



Revenue by Dependent



Revenue by Education Level

