



## BANK LOAN REPORT | OVERVIEW

SUMMARY

OVERVIEW

DETAILS

grade

A	B	C
D	E	F
G		

purpose

car
credit card
Debt consol...
educational
home impr...
house
major purc...

TOTAL LOAN APPLICATIONS

38.6K

MTD  
4.3K

MOM  
6.9%

TOTAL FUNDED AMOUNT

\$435.8M

MTD  
\$54.0M

MOM  
13.0%

TOTAL AMOUNT RECEIVED

\$473.1M

MTD  
\$58.1M

MOM  
15.8%

AVG INTEREST RATE

12.05%

MTD  
12.36%

MOM  
3.5%

AVG DTI

13.33%

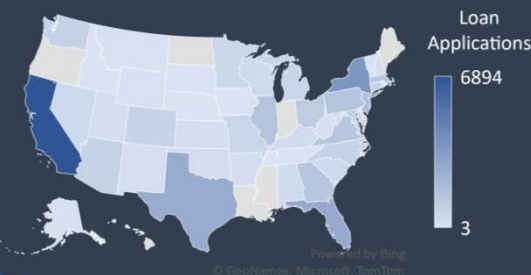
MTD  
13.67%

MOM  
2.7%

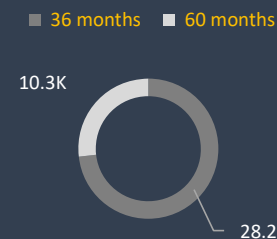
TOTAL LOAN APPLICATIONS BY MONTH



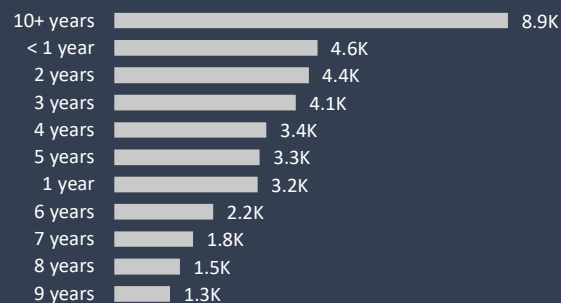
TOTAL LOAN APPLICATIONS BY STATES



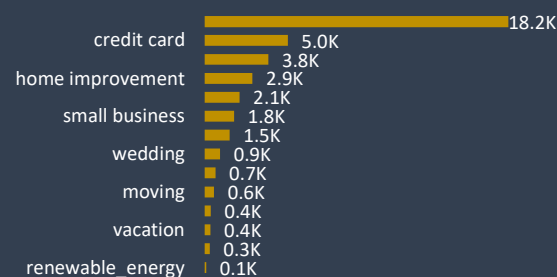
TOTAL LOAN APPLICATIONS BY TERM



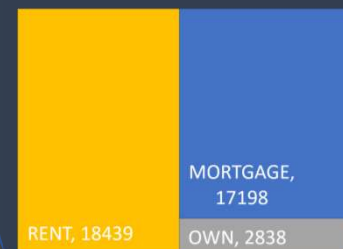
TOTAL LOAN APPLICATIONS BY EMP LENGTH



TOTAL LOAN APPLICATIONS BY PURPOSE



TOTAL LOAN APPLICATIONS BY HOME OWNERSHIP





## BANK LOAN REPORT | SUMMARY

SUMMARY

OVERVIEW

DETAILS

grade

A

B

C

D

E

F

G

purpose

car

credit card

Debt cons...

educational

home imp...

house

major pur...

TOTAL LOAN APPLICATIONS

38.6K

MTD  
4.3K

MOM  
6.9%

TOTAL FUNDED AMOUNT

\$435.8M

MTD  
\$54.0M

MOM  
13.0%

TOTAL AMOUNT RECEIVED

\$473.1M

MTD  
\$58.1M

MOM  
15.8%

AVG INTEREST RATE

12.05%

MTD  
12.36%

MOM  
3.5%

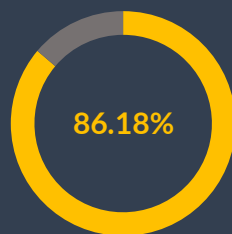
AVG DTI

13.33%

MTD  
13.67%

MOM  
2.7%

GOOD LOANS ISSUED



GOOD LOANS TOTAL APPLICATIONS

33.2K

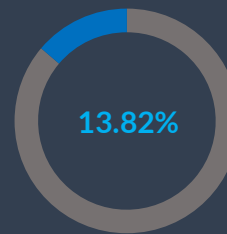
GOOD LOANS FUNDED AMOUNT

\$370.2M

GOOD LOANS RECEIVED AMOUNT

\$435.8M

BAD LOANS ISSUED



BAD LOANS TOTAL APPLICATIONS

5.3K

BAD LOANS FUNDED AMOUNT

\$65.5M

BAD LOANS RECEIVED AMOUNT

\$37.3M

LOAN APPLICATIONS

Fully Paid

32.1K

Charged Off

5.3K

Current

1.1K

FUNDED AMOUNT

Fully Paid

\$351.4M

Charged Off

\$65.5M

Current

\$18.9M

AMOUNT RECEIVED

Fully Paid

\$411.6M

Charged Off

\$37.3M

Current

\$24.2M

INTEREST RATE

Fully Paid

11.64%

Charged Off

13.88%

Current

15.10%

DTI

Fully Paid

13.17%

Charged Off

14.00%

Current

14.72%