



City

All

Month_...

☐ Jan

☐ Feb

☐ Mar

☐ Apr

☐ May

☐ Jun

☐ Jul

☐ Aug

☐ Sep

Day Na...

☐ Sun

☐ Mon

☐ Tue

☐ Wed

☐ Thu

☐ Fri

☐ Sat

SALES DASHBOARD

Sum of Sales



34.5M

Profit Margin

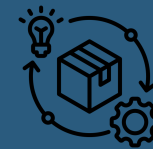


58.8%

Sum of Quantity...



209K



Product

All

Top 5 Products by sales count

Lightning Charging Cable

347.1K

USB-C Charging Cable

286.5K

Wired Headphones

246.5K

AAA Batteries (4-pack)

92.7K

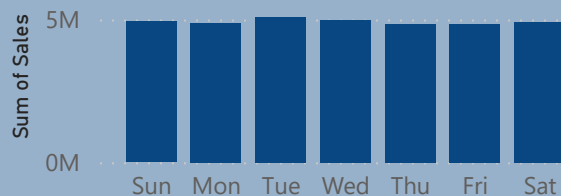
AA Ba...

106.1K

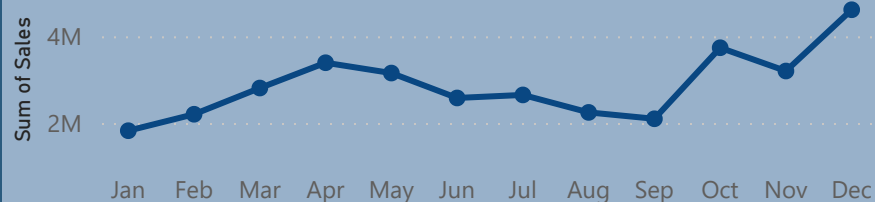
Top 5 Cities by Sales



Sum of Sales by Day Name



Sum of Sales by Month_Name



Top 5 Best Selling Products

