

# Cucumber Report

25 Apr 2025, 11:37:39 am

Start : Apr 25, 11:36:19.918 am

End : Apr 25, 11:37:38.696 am

Duration : 1 m 18.778 s

Features

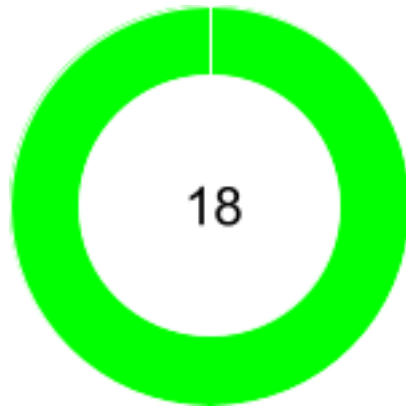
Scenarios

Steps

PASSED - 1  
FAILED - 0  
SKIPPED - 0

PASSED - 1  
FAILED - 0  
SKIPPED - 0

PASSED - 18  
FAILED - 0  
SKIPPED - 0

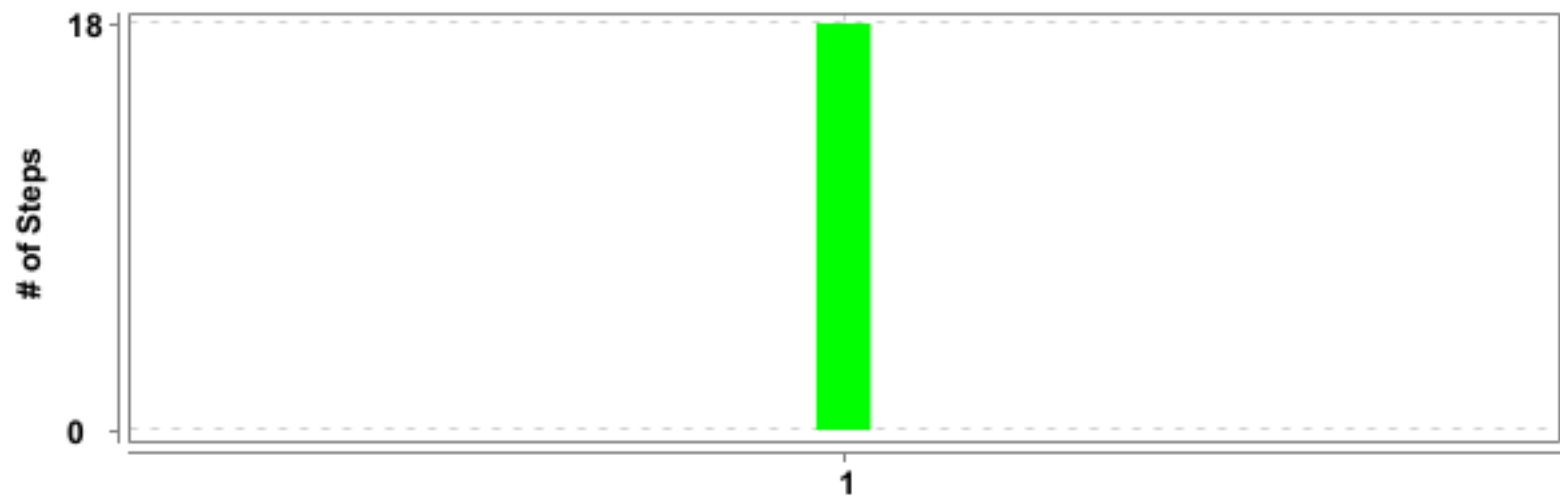


Feature		Scenario				Step			
Name	Duration	T	P	F	S	T	P	F	S
<u>Create Service Request link</u>	1 m 18.778 s	1	1	0	0	18	18	0	0

<b><i>TAG</i></b>	<b><i>Scenario</i></b>				<b><i>Feature</i></b>			
<b><i>Name</i></b>	<b><i>T</i></b>	<b><i>P</i></b>	<b><i>F</i></b>	<b><i>S</i></b>	<b><i>T</i></b>	<b><i>P</i></b>	<b><i>F</i></b>	<b><i>S</i></b>
@smoke	1	1	0	0	1	1	0	0


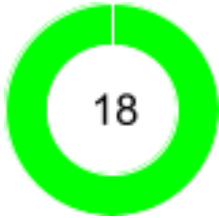


#	Feature Name	T	P	F	S	Duration
1	Create Service Request link	1	1	0	0	1 m 18.778 s

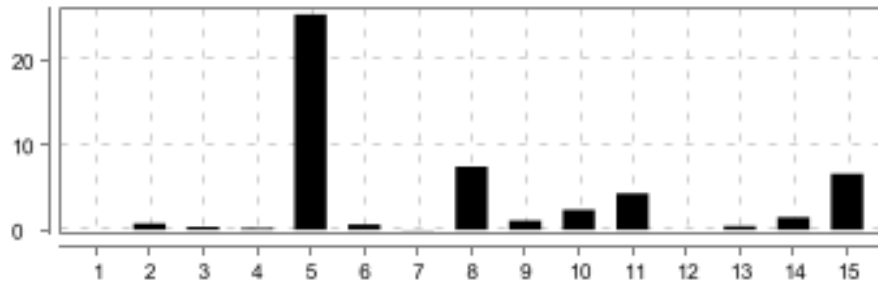
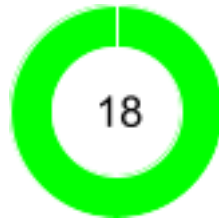


#	Feature Name	Scenario Name	T	P	F	S	Duration
1	Create Service Request link	verifying Admin can Create Service Request link	18	18	0	0	1 m 18.771 s

## Create Service Request link

<b>PASSED</b>	<b>DURATION - 1 m 18.778 s</b>	Scenarios Total - 1 Pass - 1 Fail - 0 Skip - 0		Steps Total - 18 Pass - 18 Fail - 0 Skip - 0	
/ 11:36:19.918 am // 11:37:38.696 am /					

## verifying Admin can Create Service Request link

<div>PASSED</div>	<div>DURATION - 1 m 18.771 s</div>	<div></div>	<div>Steps</div> <div>Total - 18</div> <div>Pass - 18</div> <div>Fail - 0</div> <div>Skip - 0</div>	<div></div>
<div>/ 11:36:19.925 am // 11:37:38.696 am /</div>				
<div>Create Service Request link</div>				
<div>@smoke</div>				

#	Step / Hook Details						Status	Duration
1	Given User navigates to login page						PASSED	0.002 s
2	When User enters valid email address raghvendraarvind@gmail.com into email field						PASSED	0.742 s
3	And User enters valid password Test@1234 into password field						PASSED	0.362 s
4	And User clicks on Login button						PASSED	0.192 s
5	Then User should get successfully logged in and Create Service Request link is display						PASSED	25.377 s
6	When user click Create Service Request link						PASSED	0.613 s
7	Then Client Information page is display						PASSED	0.032 s
8	When the user enters the following details:						PASSED	7.434 s
	Choose an Account	Branch	Branch Person	Loan Type	Reference Number	Loan Amount (INR)		
	AU SMALL FINANCE BANK L*	Service Branch 1	Service brach one Cont*	Home Loan Purchase	REF-789456	50000		
	* The data cell text(s) have been cropped to fit in the available space.							
9	When user clicks on Save&Next						PASSED	1.072 s
10	Then success message is dislay and user navigate to Service Details page.						PASSED	2.367 s
11	When user Select Seviles and Technical Report Type						PASSED	4.279 s
12	When User is on the Add Applicant/Co-Applicant Details section						PASSED	0.002 s

#	Step / Hook Details	Status	Duration
13	And User enters Name as "Abhishek", selects Customer Type and Applicant Type from dropdowns	PASSED	0.447 s
14	And User enters Mobile Number and Enter Additional Information and Add Address	PASSED	1.463 s
15	And User click Add Address button and fill Required details : <div> <div>Address</div> <div>Pincode</div> <div>Mansarovar</div> <div>302020</div> </div>	PASSED	6.589 s
16	When User navigates to the Add Collateral Details section and verify Collateral Id it should be disabled and selects Collateral Type from dropdown	PASSED	0.111 s
17	And User clicks the "Add Address" button and fills in the required details: <div> <div>Address</div> <div>Pincode</div> <div>Mansarovar</div> <div>302020</div> </div>	PASSED	6.727 s
18	And user clicks on Submit Button	PASSED	15.061 s