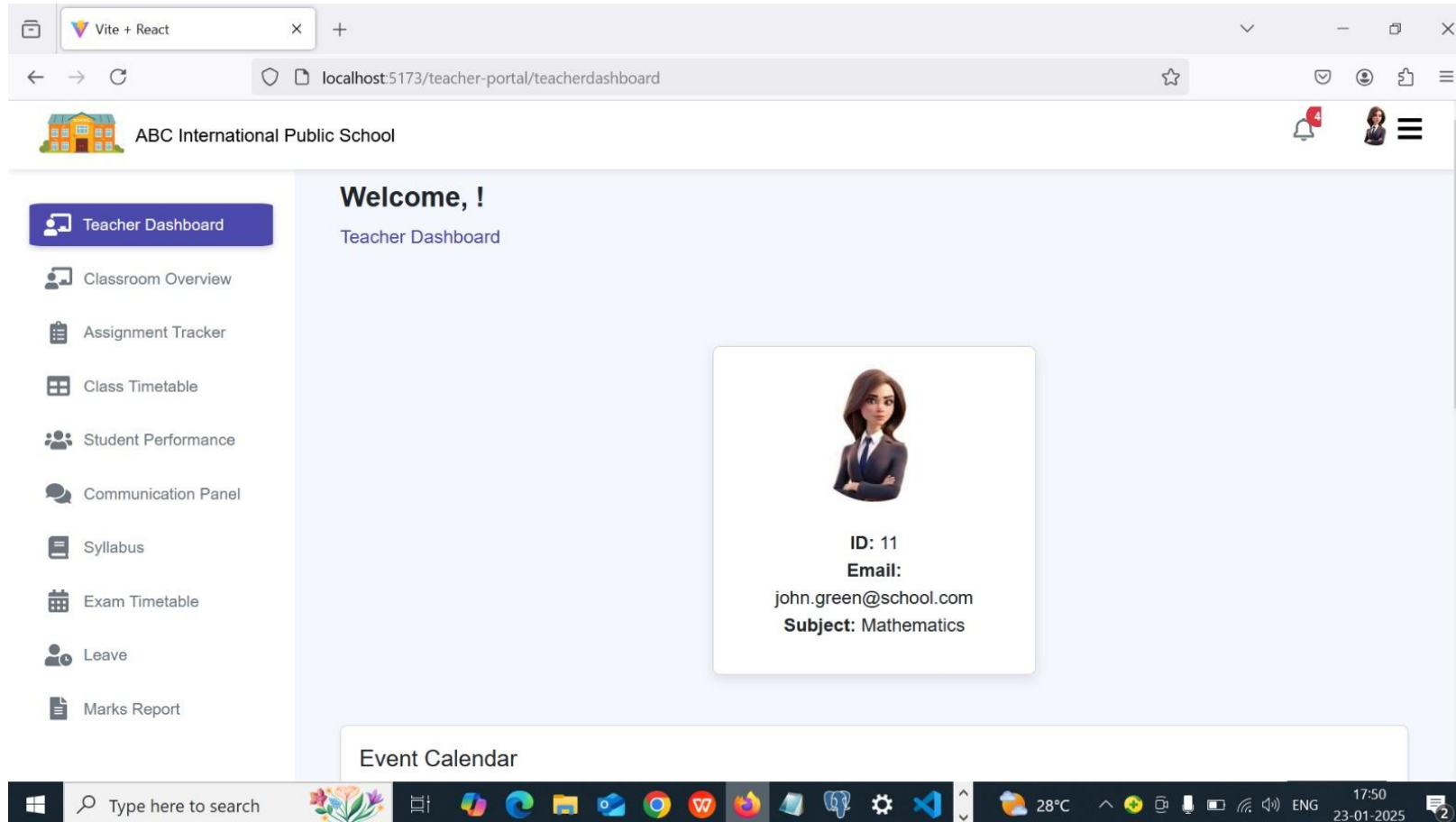


‘Teacher portal’

“Teach, Inspire, Connect”

Teacher Dashboard :welcome board for the teacher .



Event Calendar :It shows upcoming events in the calendar .

The screenshot displays a web application interface for a teacher's dashboard. The browser's address bar shows the URL `localhost:5173/teacher-portal/teacherdashboard`. The dashboard header includes the school name "ABC International Public School" and navigation icons. A sidebar on the left lists various dashboard features: Teacher Dashboard, Classroom Overview, Assignment Tracker, Class Timetable, Student Performance, Communication Panel, Syllabus, Exam Timetable, Leave, and Marks Report. The main content area features an "Event Calendar" for "March 2025". The calendar is a grid with days of the week as columns and dates as rows. A blue event bar labeled "Conference 2025" is positioned over the date 10th, which is a Monday. Navigation controls for the calendar include a "today" button and arrows for previous and next months. The Windows taskbar at the bottom shows the system date as 23-01-2025 and time as 17:50.

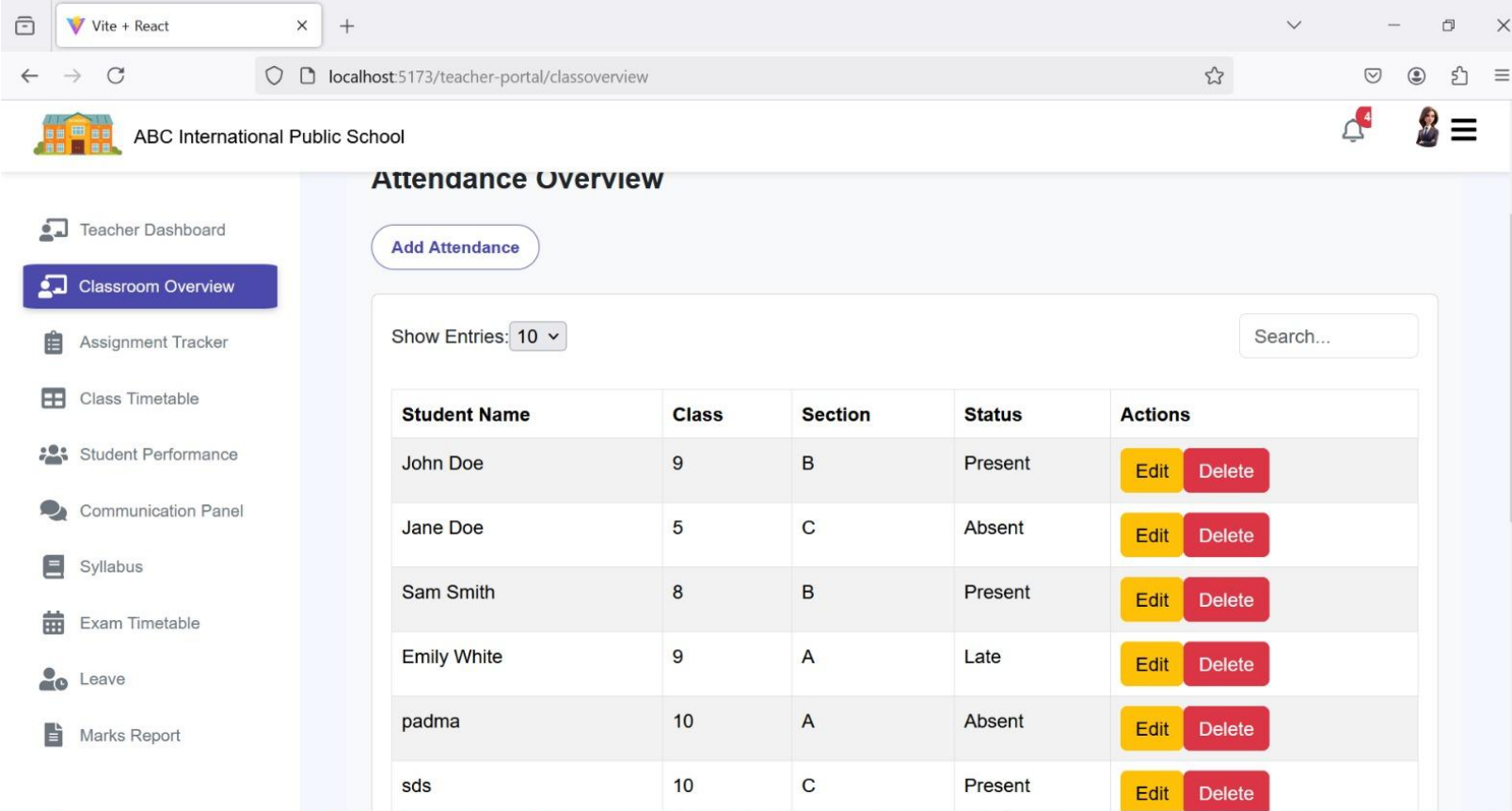
Sun	Mon	Tue	Wed	Thu	Fri	Sat
23	24	25	26	27	28	1
2	3	4	5	6	7	8
9	10 Conference 2025	11	12	13	14	15
16	17	18	19	20	21	22
23	24	25	26	27	28	29

Marks overview: Functionality of “Add Marks” is to add the student details and can be “edit” and “delete” the student data.

The screenshot displays a web application interface for a school. The browser address bar shows 'localhost:5173/teacher-portal/classoverview'. The page header includes the school name 'ABC International Public School' and a notification bell. The left sidebar contains navigation links: Teacher Dashboard, Classroom Overview (selected), Assignment Tracker, Class Timetable, Student Performance, Communication Panel, Syllabus, Exam Timetable, Leave, and Marks Report. The main content area is titled 'Class Room Overview' and has two tabs: 'Marks' (active) and 'Attendance'. Below the tabs is the 'Marks Overview' section, which includes an 'Add Marks' button, a 'Show 10' dropdown, and a search bar. A table lists student marks with columns for Student ID, Student Name, Class, Section, Subject, Marks, Exam Type, and Actions. The table contains three rows of data.

Student ID	Student Name	Class	Section	Subject	Marks	Exam Type	Actions
12	Jane Smith	9	B	English	85	Final	Edit Delete
13	Alice Johnson	8	C	Science	88	Midterm	Edit Delete
14	Bob Brown	7	A	History	80	Final	Edit Delete

Attendance overview: Functionality of “Add Attendance” is to add the attendance of the student and according to their section and class.



The screenshot displays a web application interface for a school's attendance management system. The browser's address bar shows the URL `localhost:5173/teacher-portal/classoverview`. The page header identifies the institution as "ABC International Public School".

The left sidebar contains the following navigation options:

- Teacher Dashboard
- Classroom Overview** (highlighted)
- Assignment Tracker
- Class Timetable
- Student Performance
- Communication Panel
- Syllabus
- Exam Timetable
- Leave
- Marks Report

The main content area is titled "Attendance Overview" and features an "Add Attendance" button. Below this, there is a "Show Entries" dropdown menu set to "10" and a search bar labeled "Search...".

The central table displays the following attendance records:

Student Name	Class	Section	Status	Actions
John Doe	9	B	Present	<button>Edit</button> <button>Delete</button>
Jane Doe	5	C	Absent	<button>Edit</button> <button>Delete</button>
Sam Smith	8	B	Present	<button>Edit</button> <button>Delete</button>
Emily White	9	A	Late	<button>Edit</button> <button>Delete</button>
padma	10	A	Absent	<button>Edit</button> <button>Delete</button>
sds	10	C	Present	<button>Edit</button> <button>Delete</button>

The Windows taskbar at the bottom shows the system time as 17:51 on 23-01-2025, with a temperature of 28°C.

Assignment Tracker: The students assignments are appeared which are to be conduct by the teacher.

The screenshot displays a web application interface for a school. The browser's address bar shows the URL `localhost:5173/teacher-portal/assignment-tracker`. The page header includes the school's logo and name, "ABC International Public School", along with a notification bell and a user profile icon. A left sidebar contains a menu with the following items: "Teacher Dashboard", "Classroom Overview", "Assignment Tracker" (which is highlighted in blue), "Class Timetable", "Student Performance", "Communication Panel", "Syllabus", "Exam Timetable", "Leave", and "Marks Report". The main content area is a form for adding a new assignment. It contains the following fields: "Teacher Name", "Class", "Section", "Title", "Due Date" (with a date picker icon), "Subject", and "Source File" (with a "Browse..." button). Below the form is a blue "Add Assignment" button. The Windows taskbar at the bottom shows the search bar, various application icons, and system information including the temperature (28°C), time (17:51), and date (23-01-2025).

Teacher Name

Class

Section

Title

Due Date

Subject

Source File

Browse... No file selected.

Add Assignment

Assignment List: The students assignments are appeared which are already done by students can be seen.

ABC International Public School

Teacher Dashboard
Classroom Overview
Assignment Tracker
Class Timetable
Student Performance
Communication Panel
Syllabus
Exam Timetable
Leave
Marks Report

Assignments List

Show Entries: 5

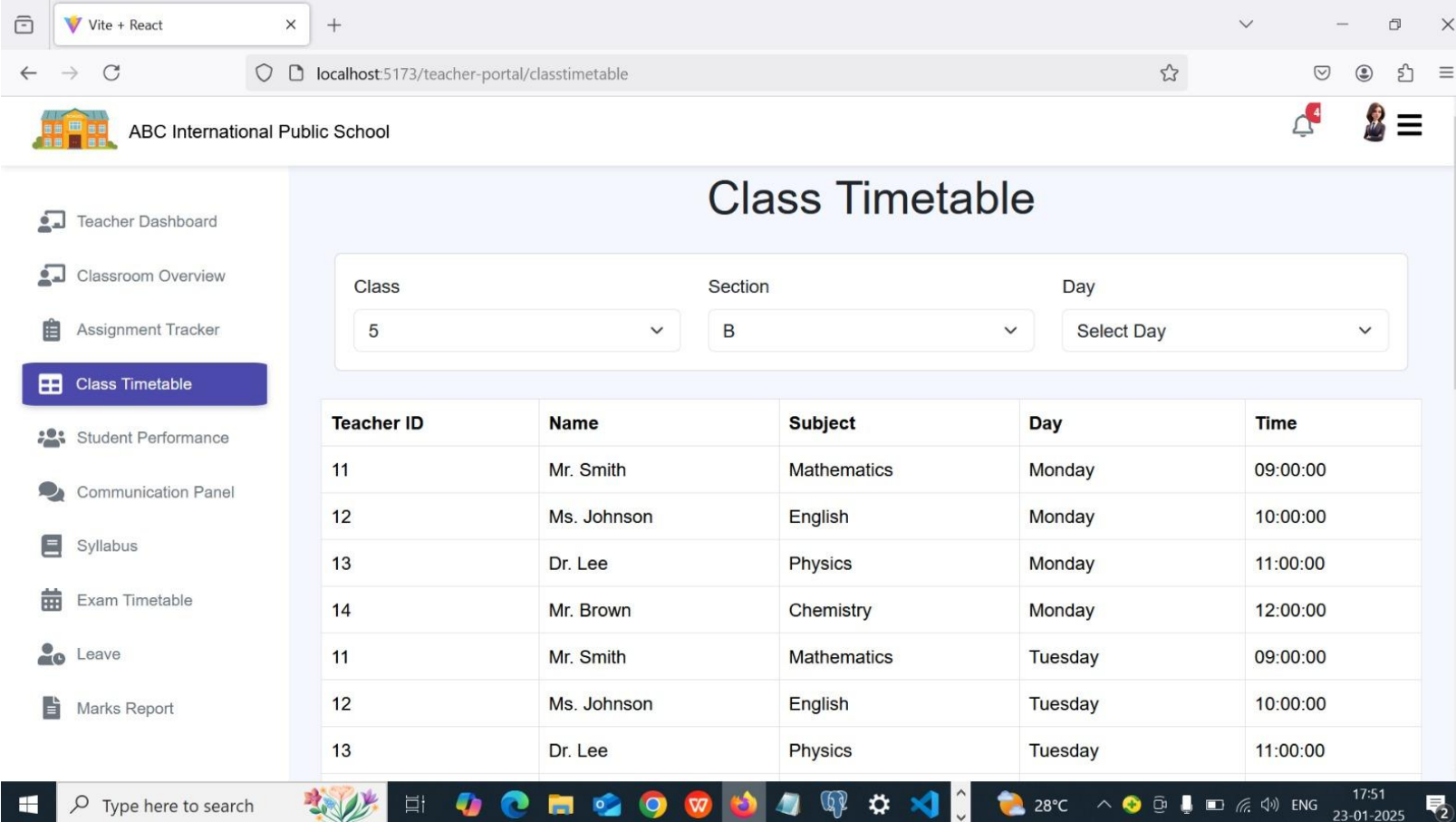
Search: Search assignments

ID	Title	Class	Section	Due Date	Subject	Actions
2	Science Project	9B	B	2025-02-04T18:30:00.000Z	Science	Delete
4	avggsvhg	10	A	2025-01-23T18:30:00.000Z	asgy	Delete
5	avggsvhg	10	A	2025-01-23T18:30:00.000Z	asgy	Delete
7	avggsvhg	10	A	2025-01-23T18:30:00.000Z	asgy	Delete
9	avggsvhg	10	A	2025-01-23T18:30:00.000Z	asgy	Delete

Showing 1 to 5 of 21 entries

Previous Page 1 of 5 Next

Class Timetable: Shedule for the all teachers based on their subjects to different classes and sections .



The screenshot displays a web application for a school's class timetable. The browser address bar shows the URL `localhost:5173/teacher-portal/class timetable`. The page header identifies the institution as "ABC International Public School". A sidebar on the left provides navigation options: Teacher Dashboard, Classroom Overview, Assignment Tracker, Class Timetable (highlighted), Student Performance, Communication Panel, Syllabus, Exam Timetable, Leave, and Marks Report. The main content area, titled "Class Timetable", features three filters: Class (set to 5), Section (set to B), and Day (set to Select Day). Below these filters is a table listing the timetable for the selected filters.

Teacher ID	Name	Subject	Day	Time
11	Mr. Smith	Mathematics	Monday	09:00:00
12	Ms. Johnson	English	Monday	10:00:00
13	Dr. Lee	Physics	Monday	11:00:00
14	Mr. Brown	Chemistry	Monday	12:00:00
11	Mr. Smith	Mathematics	Tuesday	09:00:00
12	Ms. Johnson	English	Tuesday	10:00:00
13	Dr. Lee	Physics	Tuesday	11:00:00

Filteration of the teacher accordingly

The screenshot shows a web application interface for a school. The browser address bar indicates the URL is `localhost:5173/teacher-portal/class timetable`. The page title is "ABC International Public School". The main heading is "Class Timetable".

On the left, there is a sidebar menu with the following items:

- Teacher Dashboard
- Classroom Overview
- Assignment Tracker
- Class Timetable** (highlighted)
- Student Performance
- Communication Panel
- Syllabus
- Exam Timetable
- Leave
- Marks Report

The main content area features three dropdown filters:

- Class: 5
- Section: B
- Day: Tuesday

Below the filters is a table displaying the timetable data:

Teacher ID	Name	Subject	Day	Time
11	Mr. Smith	Mathematics	Tuesday	09:00:00
12	Ms. Johnson	English	Tuesday	10:00:00
13	Dr. Lee	Physics	Tuesday	11:00:00
14	Mr. Brown	Chemistry	Tuesday	12:00:00

The Windows taskbar at the bottom shows the search bar, task view button, and several application icons. The system tray on the right displays the temperature (28°C), time (17:51), date (23-01-2025), and language (ENG).

Student Performance overview: Class and section wise performance of the students.

ABC International Public School

Student Performance Overview

Select Class: 10 Select Section: A Select Exam Type: Monthly

Fetch Data

Show Entries: 5 Search by name or subject

Student ID	Name	Subject	Marks
12	Alice Johnson	Science	92
13	Robert Lee	Mathematics	78
13	Michael Brown	Science	74
12	Emily White	English	91

Communication Panel: It is used for communicate with each other.

The screenshot displays a web application interface for 'ABC International Public School'. The browser's address bar shows the URL 'localhost:5173/teacher-portal/communication-panel'. The application has a sidebar on the left with the following navigation items: Teacher Dashboard, Classroom Overview, Assignment Tracker, Class Timetable, Student Performance, Communication Panel (highlighted in blue), Syllabus, Exam Timetable, Leave, and Marks Report. The main content area features a 'Note' form with the following fields: 'Select Role' (a dropdown menu), 'ID' (a dropdown menu), 'Name' (a text input field), 'Title' (a text input field), and 'Description' (a larger text input area). At the bottom of the form are two buttons: 'Send' (blue) and 'Cancel' (red). The Windows taskbar at the bottom shows the search bar, various application icons, and system information including the temperature (27°C), time (17:52), and date (23-01-2025).

All communicational records can be seen here.

ABC International Public School

Communication Records

Message ID	Role	ID	Name	Title	Description	Date	Action
3	parent	xdf	fdg	dfgdfg	dfgdfg	2025-01-21T18:30:00.000Z	<button>Send</button> <button>Delete</button>
4	teacher	aghsdh	jhsgayudg	ushuah	ushuah	2025-01-21T18:30:00.000Z	<button>Send</button> <button>Delete</button>
5	teacher	whsguwdi	gwqeg	jkwhi	jkwhi	2025-01-21T18:30:00.000Z	<button>Send</button> <button>Delete</button>
9	teacher	sanjana	today ypur child was in leave	sghah	sghah	2025-01-22T18:30:00.000Z	<button>Send</button> <button>Delete</button>
10	teacher	Padmavathi	meeting	dfxf	dfxf	2025-01-22T18:30:00.000Z	<button>Send</button> <button>Delete</button>

Syllabus: According to the class the subject details and required file can be seen and files can be emend by the teacher .

The screenshot displays a web application interface for 'ABC International Public School'. The browser address bar shows 'localhost:5173/teacher-portal/syllabus'. The application has a sidebar menu with options: Teacher Dashboard, Classroom Overview, Assignment Tracker, Class Timetable, Student Performance, Communication Panel, Syllabus (highlighted), Exam Timetable, Leave, and Marks Report. The main content area is titled 'Syllabus Details' and is divided into two sections: 'Class 10' and 'Class 7'. Each section contains a table of syllabus entries with 'Edit' and 'Delete' buttons, and an 'Add Syllabus' button at the bottom.

Class 10	
Subject: Mathematics Sub-Topic: sadsa Date: 2025-01-21T18:30:00.000Z Download File	Edit Delete
Subject: telugu Sub-Topic: fdx Date: 2025-01-21T18:30:00.000Z Download File	Edit Delete
Add Syllabus	

Class 7	
Subject: kannada Sub-Topic: poem Date: 2025-01-24T18:30:00.000Z Download File	Edit Delete
Add Syllabus	

Exam Timetable: The exams which are conducted by the teacher will be presented her.

Vite + React

localhost:5173/teacher-portal/examtimetable

ABC International Public School

4

Teacher Dashboard

Classroom Overview

Assignment Tracker

Class Timetable

Student Performance

Communication Panel

Syllabus

Exam Timetable

Leave

Marks Report

Class Exam Time Table

Select Class

10

Select Section

A

Select Exam Type

Monthly

Search by Subject or Date

Day	Subject	Exam Date	Time
Monday	Mathematics	2025-02-10	09:00:00
Monday	Science	2025-02-10	11:00:00

Type here to search

pgAdmin 4

27°C 17:52 23-01-2025 ENG

Teacher Leave Request: Request from the teacher to higher authority to take leave .

The screenshot displays a web application interface for a school's teacher portal. A modal window titled "Teacher Leave Request" is open, allowing a teacher to submit a leave request. The background shows a sidebar menu with options like Teacher Dashboard, Classroom Overview, Assignment Tracker, Class Timetable, Student Performance, Communication Panel, Syllabus, Exam Timetable, Leave, and Marks Report. A table of leave requests is visible in the background, showing columns for #, Teacher, Reason, and Status.

Teacher Leave Request

Teacher Name
Enter your name

Leave From
dd / mm / yyyy

Leave To
dd / mm / yyyy

Reason
Enter the reason for leave

Submit Cancel

#	Teacher	Reason	Status
1	David B	Vacation	Rejected
2	Mr. Joh	xssX	pending
3	Mr. Joh	ssaddf	pending
4	Mr. Joh	add	pending
5	Padma	hghjh	pending

we can see the requests of teacher and students.

The screenshot displays a web application interface for 'ABC International Public School'. The browser address bar shows 'localhost:5173/teacher-portal/leave'. The left sidebar contains navigation links: Teacher Dashboard, Classroom Overview, Assignment Tracker, Class Timetable, Student Performance, Communication Panel, Syllabus, Exam Timetable, Leave (highlighted), and Marks Report. The main content area is divided into two sections: 'Teacher Leave Requests' and 'Student Leave Requests'. The 'Teacher Leave Requests' table lists five requests, with one rejected and four pending. The 'Student Leave Requests' table lists two requests, one rejected and one approved.

Teacher Leave Requests

#	Teacher Name	Leave From	Leave To	Reason	Status
1	David Brown	2025-04-19T18:30:00.000Z	2025-04-24T18:30:00.000Z	Vacation	Rejected
2	Mr. John Green	2025-01-22T18:30:00.000Z	2025-01-29T18:30:00.000Z	xssX	pending
3	Mr. John Green	2025-01-22T18:30:00.000Z	2025-01-22T18:30:00.000Z	ssaddf	pending
4	Mr. John Green	2025-01-22T18:30:00.000Z	2025-01-22T18:30:00.000Z	add	pending
5	Padmavathi	2025-01-23T18:30:00.000Z	2025-01-24T18:30:00.000Z	hghjh	pending

Student Leave Requests

#	Student Name	Leave From	Leave To	Reason	Status	Actions
1	Jane Smith	2025-01-21T18:30:00.000Z	2025-01-24T18:30:00.000Z	Family emergency	rejected	
2	Emily Clark	2025-01-31T18:30:00.000Z	2025-02-02T18:30:00.000Z	Vacation	approved	

Marks Report: monthly reports of the students.

The screenshot displays a web application interface for ABC International Public School. The browser's address bar shows the URL `localhost:5173/teacher-portal/marksreport`. The application header includes the school's logo and name, along with notification and user profile icons. A sidebar on the left lists various navigation options: Teacher Dashboard, Classroom Overview, Assignment Tracker, Class Timetable, Student Performance, Communication Panel, Syllabus, Exam Timetable, and Leave. The 'Marks Report' option is highlighted in the sidebar.

The main content area is titled 'Marks Reports' and features three tabs: 'Monthly Report' (selected), 'Quarterly Report', and 'Final Exam Report'. Below the tabs, the 'Monthly Report' section is active, showing a 'Back to Form' button and a 'Send Report' button. A search bar is present with the placeholder text 'Search by Subject, Marks, or Pass/Fail'.

Subject	Marks	Pass/Fail	Actions
English	85	Pass	<button>Add Marks</button>

The Windows taskbar at the bottom shows the search bar, application icons, and system status including temperature (27°C), time (17:54), and date (23-01-2025).

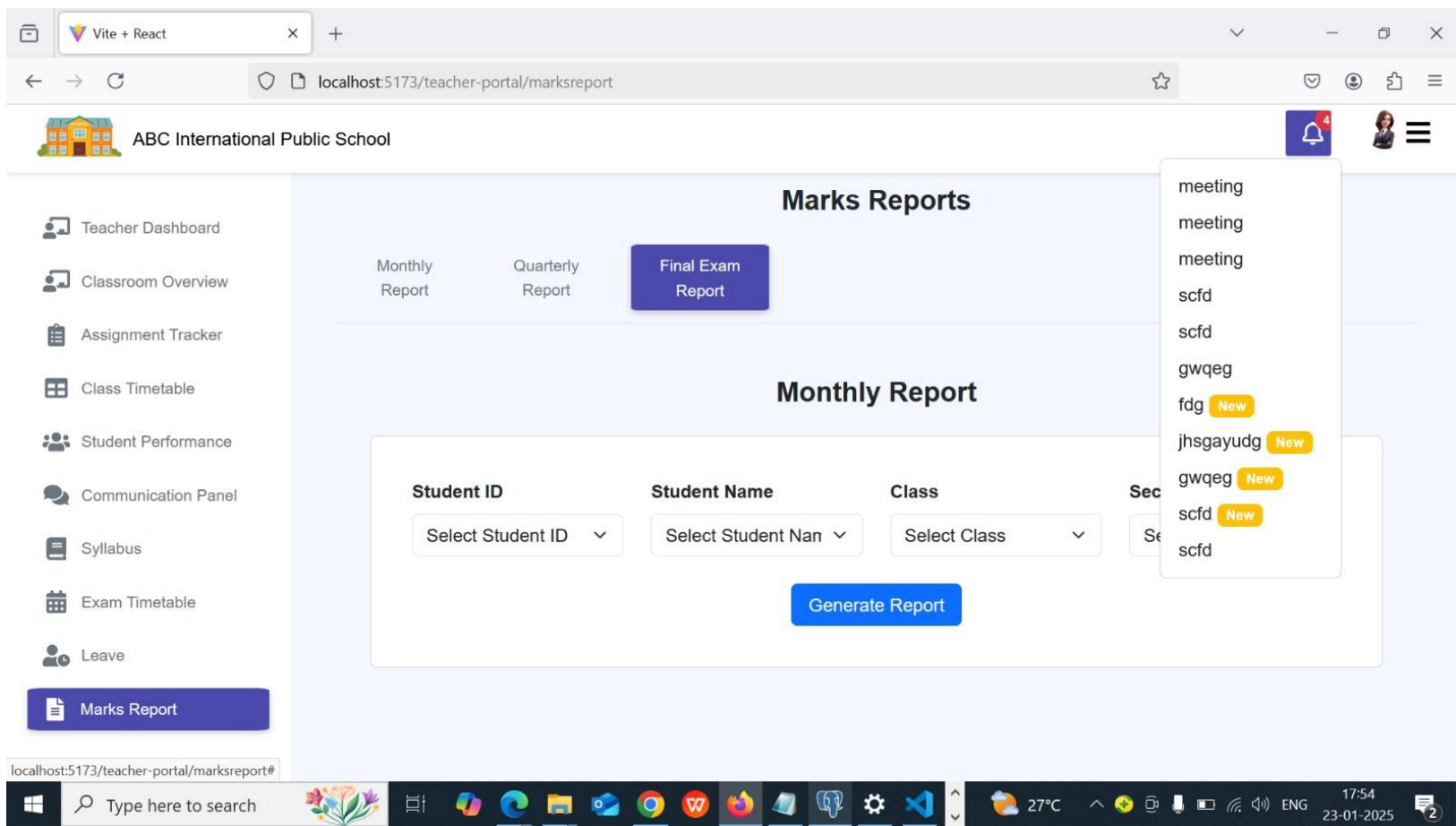
Marks Report: Quarterly reports of the students.

The screenshot shows a web application for ABC International Public School. The browser address bar indicates the URL is localhost:5173/teacher-portal/marksreport. The page header includes the school logo and name, along with a notification bell and a user profile icon. The sidebar on the left lists various navigation options: Teacher Dashboard, Classroom Overview, Assignment Tracker, Class Timetable, Student Performance, Communication Panel, Syllabus, Exam Timetable, and Leave. The main content area is titled 'Marks Reports' and features three tabs: Monthly Report, Quarterly Report (which is the active tab), and Final Exam Report. Below the tabs, there is a section titled 'Monthly Report' containing a form with four dropdown menus: Student ID, Student Name, Class, and Section. Each dropdown menu has a placeholder text: 'Select Student ID', 'Select Student Name', 'Select Class', and 'Select Section'. A blue 'Generate Report' button is positioned below the dropdowns. The Windows taskbar at the bottom shows the search bar, several application icons, and system information including the temperature (27°C), time (17:54), and date (23-01-2025).

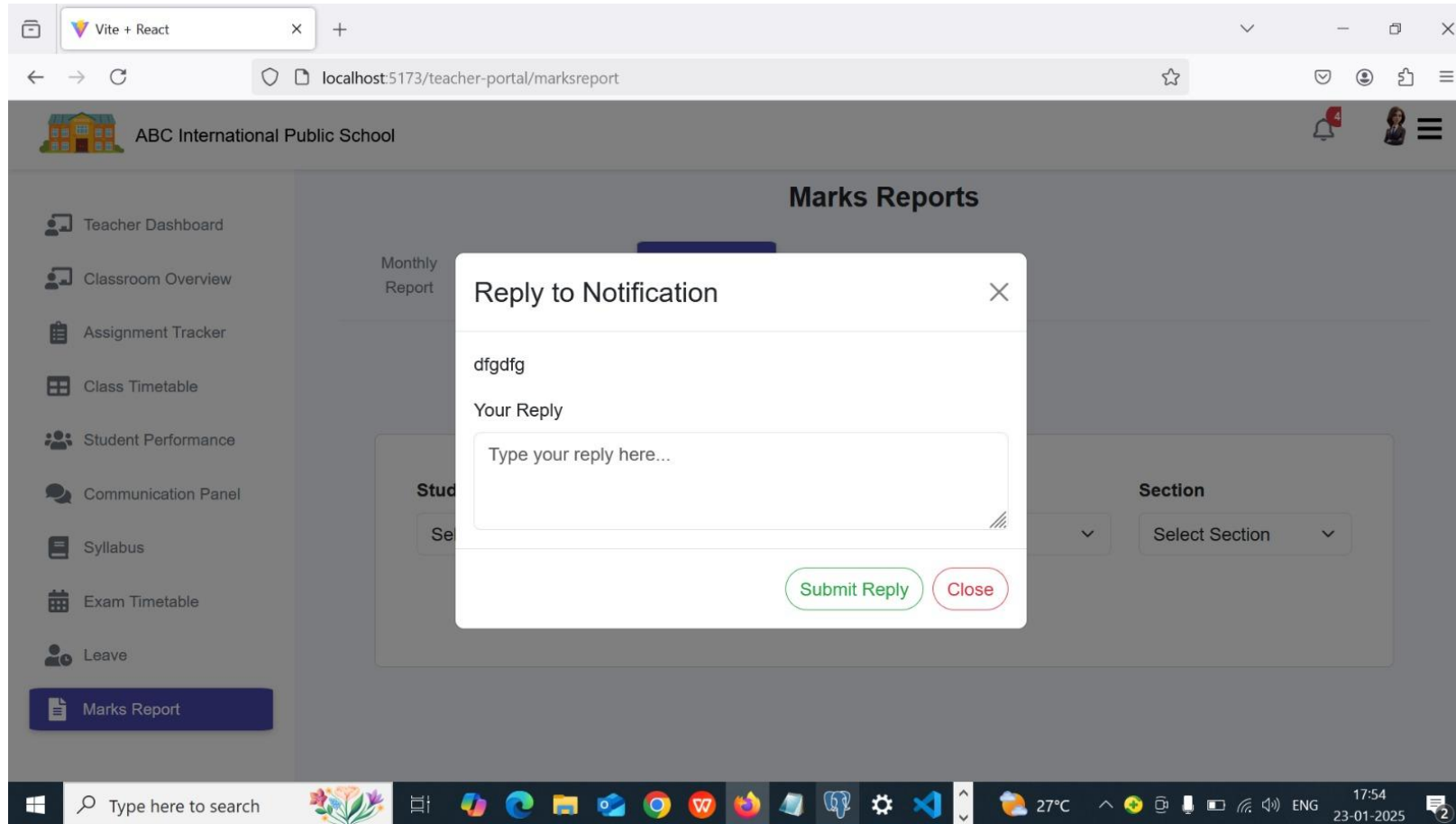
Marks Report: Final exam reports of the students.

The screenshot shows a web application for ABC International Public School. The browser address bar indicates the URL is localhost:5173/teacher-portal/marksreport. The application header includes the school logo and name, along with notification and user profile icons. A sidebar on the left lists various navigation options: Teacher Dashboard, Classroom Overview, Assignment Tracker, Class Timetable, Student Performance, Communication Panel, Syllabus, Exam Timetable, and Leave. The main content area is titled 'Marks Reports' and features three tabs: Monthly Report, Quarterly Report, and Final Exam Report. The 'Monthly Report' tab is currently selected, displaying a form with four dropdown menus labeled 'Student ID', 'Student Name', 'Class', and 'Section'. Each dropdown has a placeholder text: 'Select Student ID', 'Select Student Name', 'Select Class', and 'Select Section'. A blue 'Generate Report' button is positioned below the dropdowns. The Windows taskbar at the bottom shows the search bar, application icons, and system tray information including temperature (27°C), time (17:54), and date (23-01-2025).

Notifications: All the new messages can be seen .



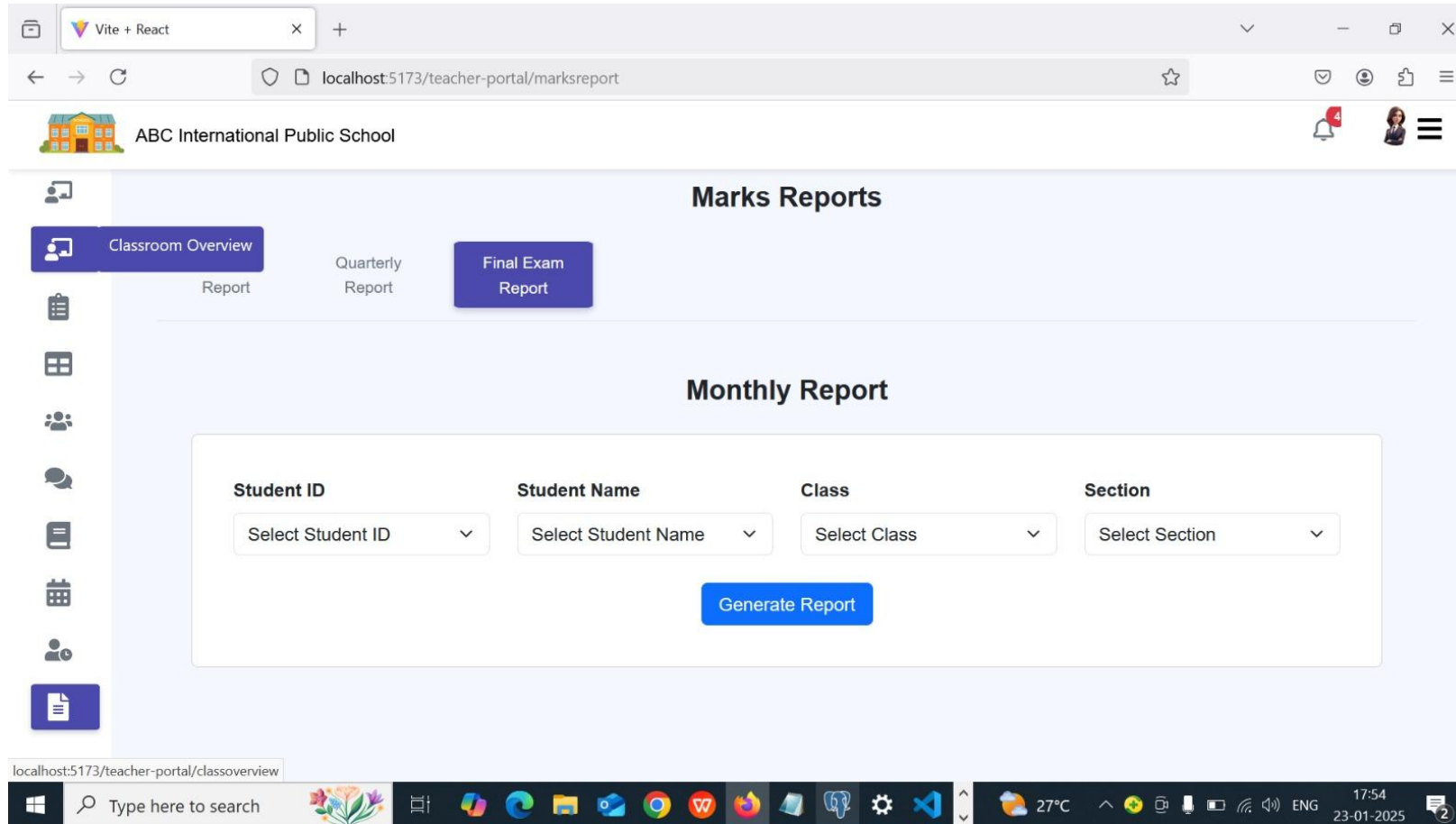
RESPONSE TO THE NOTIFIATION



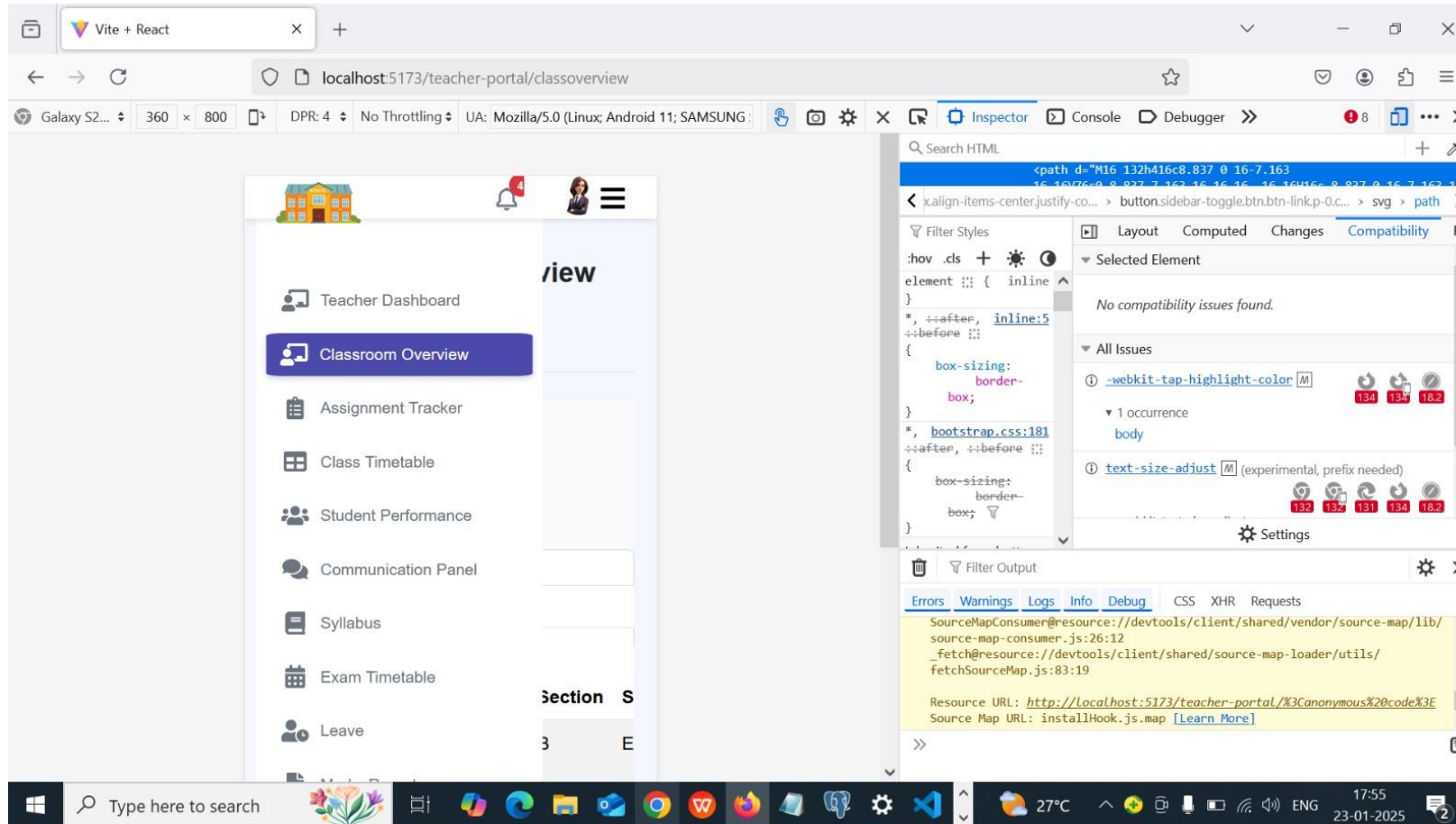
LOGIN DETAILS OF THE TEACHER.

The screenshot displays a web application for a teacher portal. The browser window shows the URL `localhost:5173/teacher-portal/marksreport`. The page header includes the school logo and name, "ABC International Public School", and user information: "ID: 11", "Name: Padmavathi", and a "Logout" button. The sidebar on the left lists various navigation options: Teacher Dashboard, Classroom Overview, Assignment Tracker, Class Timetable, Student Performance, Communication Panel, Syllabus, Exam Timetable, Leave, and Marks Report (highlighted). The main content area is titled "Marks Reports" and features three tabs: "Monthly Report", "Quarterly Report", and "Final Exam Report". The "Monthly Report" tab is active, showing a form with four dropdown menus: "Student ID" (Select Student ID), "Student Name" (Select Student Nan), "Class" (Select Class), and "Section" (Select Section). A "Generate Report" button is located below the form. The Windows taskbar at the bottom shows the search bar, application icons, and system tray information including temperature (27°C), time (17:54), and date (23-01-2025).

When ham burger collapsed the icons will appear with tool tips text as shown



MOBILE RESPONSIVE



Full screen of the section as required without sidebar.

