

Row Labels	Sum of quantity	Average of total_price	Sum of total_price	Theoretical Revenue	Theoretical-Actual	Margin of Error
Chicken	11050	18.11553398	195919.5	200176.6505	4257.150485	2.17%
Classic	14888	15.09384046	220053.1	224717.0967	4663.996701	2.08%
Supreme	11987	17.67827121	208197	211909.437	3712.436953	1.75%
Veggie	11649	16.91767403	193690.45	197073.9848	3383.534807	1.72%
						1.93%

actual revenue	
\$8,17,860.05	
expected revenue margin of error	increase in revenue
\$9,18,200.00	\$9,00,485.19
	9.18%

Chicken Pizza						
Price Of Pizza	Quantity Sold					
200176.6505	10000	10500	11000	11500	12000	% inc/dec in prices
\$17.90	\$1,79,000.00	\$1,87,950.00	\$1,96,900.00	\$2,05,850.00	\$2,14,800.00	-1.19%
\$18.00	\$1,80,000.00	\$1,89,000.00	\$1,98,000.00	\$2,07,000.00	\$2,16,000.00	-0.64%
\$18.10	\$1,81,000.00	\$1,90,050.00	\$1,99,100.00	\$2,08,150.00	\$2,17,200.00	-0.09%
\$18.20	\$1,82,000.00	\$1,91,100.00	\$2,00,200.00	\$2,09,300.00	\$2,18,400.00	0.47%
% inc in quantity so	-10%	-5%	0%	4%	9%	

Supreme Pizza						
Price Of Pizza	Quantity Sold					
211909.437	11000	11500	12000	12500	13000	% inc/dec in prices
\$17.60	\$1,93,600.00	\$2,02,400.00	\$2,11,200.00	\$2,20,000.00	\$2,28,800.00	-0.44%
\$17.70	\$1,94,700.00	\$2,03,550.00	\$2,12,400.00	\$2,21,250.00	\$2,30,100.00	0.12%
\$17.80	\$1,95,800.00	\$2,04,700.00	\$2,13,600.00	\$2,22,500.00	\$2,31,400.00	0.69%
\$17.90	\$1,96,900.00	\$2,05,850.00	\$2,14,800.00	\$2,23,750.00	\$2,32,700.00	1.25%
% inc in quantity so	-8.23%	-4.06%	0.11%	4.28%	8.45%	

Classic Pizza						
Price Of Pizza	Quantity Sold					
224717.0967	14000	14500	15000	15500	16000	% inc/dec in prices
\$15.00	\$2,10,000.00	\$2,17,500.00	\$2,25,000.00	\$2,32,500.00	\$2,40,000.00	-0.62%
\$15.10	\$2,11,400.00	\$2,18,950.00	\$2,26,500.00	\$2,34,050.00	\$2,41,600.00	0.04%
\$15.20	\$2,12,800.00	\$2,20,400.00	\$2,28,000.00	\$2,35,600.00	\$2,43,200.00	0.70%
\$15.30	\$2,14,200.00	\$2,21,850.00	\$2,29,500.00	\$2,37,150.00	\$2,44,800.00	1.37%
% inc in quantity so	-6%	-3%	1%	4%	7%	

Veggie Pizza						
Price Of Pizza	Quantity Sold					
197073.9848	11000	11500	12000	12500	13000	% inc/dec in prices
\$16.80	\$1,84,800.00	\$1,93,200.00	\$2,01,600.00	\$2,10,000.00	\$2,18,400.00	-0.70%
\$16.90	\$1,85,900.00	\$1,94,350.00	\$2,02,800.00	\$2,11,250.00	\$2,19,700.00	-0.10%
\$17.00	\$1,87,000.00	\$1,95,500.00	\$2,04,000.00	\$2,12,500.00	\$2,21,000.00	0.49%
\$17.10	\$1,88,100.00	\$1,96,650.00	\$2,05,200.00	\$2,13,750.00	\$2,22,300.00	1.08%
% inc in quantity so	-5.57%	-1.28%	3.01%	7.31%	11.60%	

Pizza Sales

Total Revenue
\$ 817 860

Total Orders
21350

Total Pizzas Sold
49574

Average Order Value
\$ 38.31

Average Pizzas Per Order
2.32

Busiest Day And Time

DAYS
Orders are **Highest** on
WEEKENDS, Friday/Saturday

TIME
Order are **Highest** during
12-1PM and 4-7PM

Daily Trends For Total Orders



Hourly Trends For Total Orders

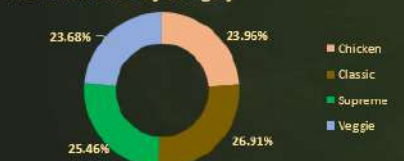


Sales By Size/Category

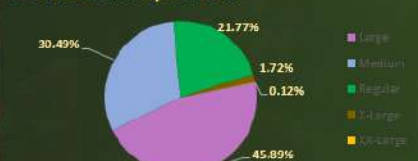
CATEGORY
Classic Category Contributes
To **Maximum** Sales/Orders

SIZE
LARGE Size Pizza Contribute
To **Maximum** Sales


% Of Pizza Sales By Category



% Of Pizza Sales By Pizza Size



Total Pizza Sales By Category




Best & Worst Sellers

BEST SELLER
Classic Deluxe Was **The Best**
Selling pizza

WORST SELLER
Brie Carre Pizza Was **The**
Least Sold Pizza

Top 5 Best Seller By Total Pizzas Sold



Bottom 5 Selling Pizzas By Totals Sales



order_date

