

Filter by City

All

▼

Filter by Room Type

All

▼

Filter by Month

May 22

Jun 22

Jul 22

Filter by Week

19

20

21

22

23

24

25

26

27

28

29

30

31

1.69bn

7.34K

2.56K

Revenue

RevPAR

DSRN

↑ 0.00

↑ 0.00

↑ 0.00

57.79%

12.70K

70.14%

Occupancy %

ADR

Realisation %

↑ 0.00

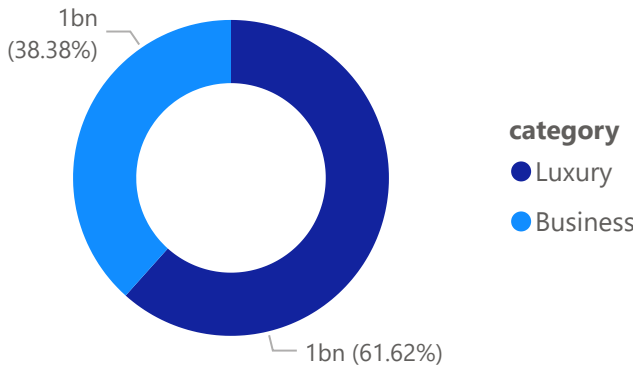
↑ 0.00

↓ 0.00

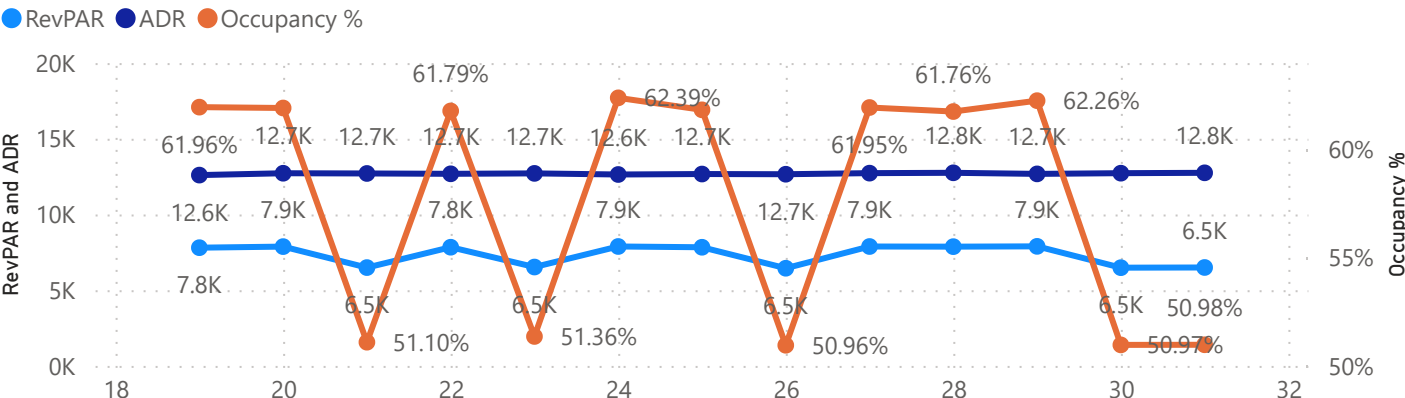
Values below are WoW changes

day_type	RevPAR	Occupancy %	ADR	Realisation %
weekend	7,971.63	62.64%	12,725.49	70.59%
weekday	7,082.53	55.85%	12,682.41	69.94%
Total	7,336.56	57.79%	12,695.75	70.14%

Revenue by category



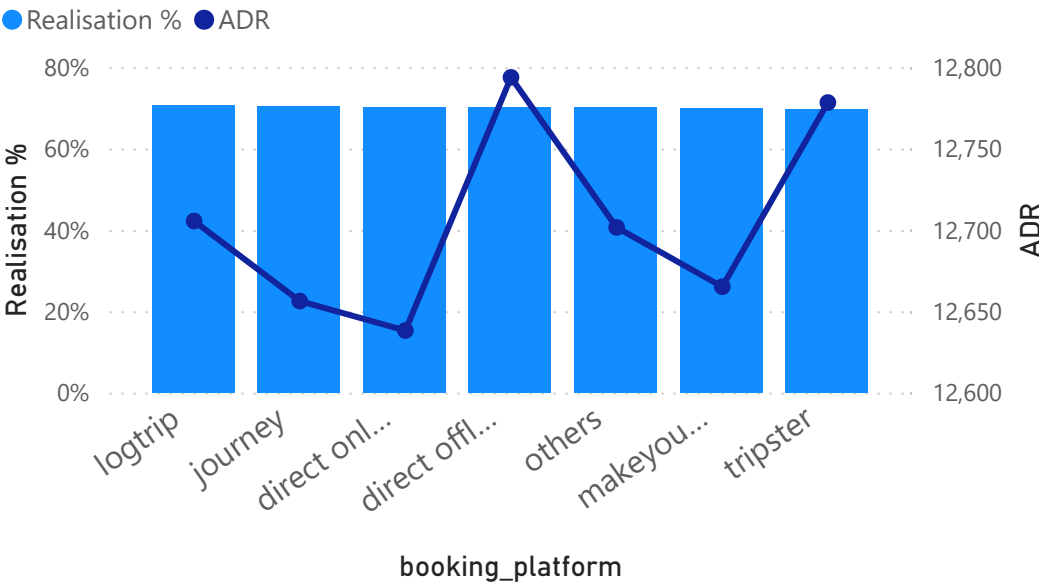
Trends by key Metrics



Property by Key Metrics

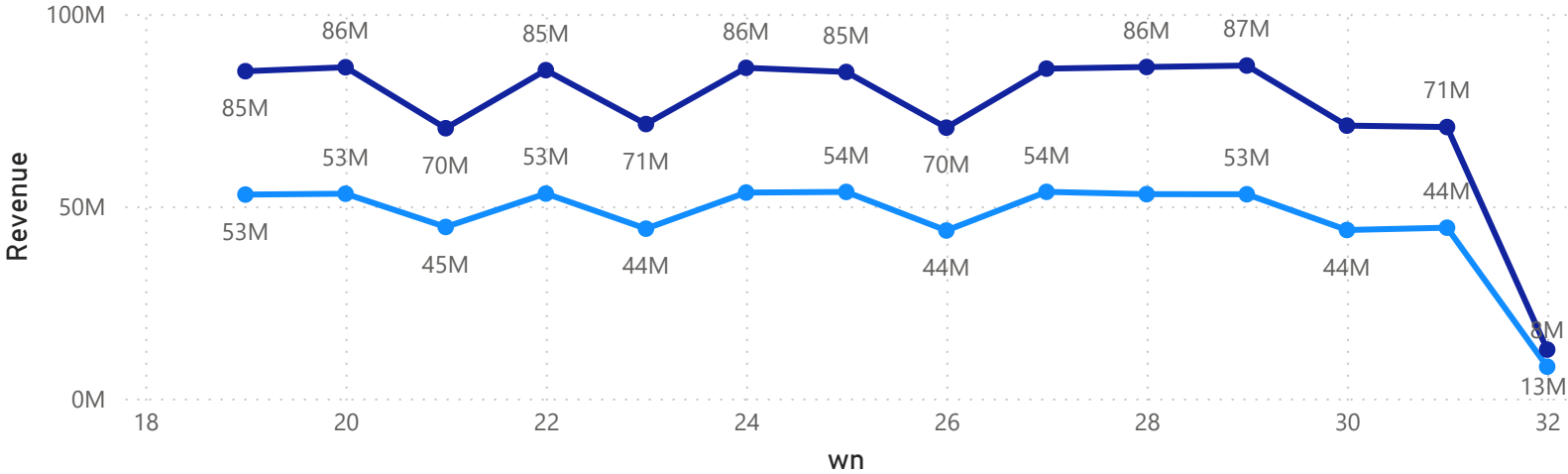
property_id	property_name	12.70K	Total Bookings	ADR	Average rating	DBRN	DSRN	DURN	RevPAR	Cancellation %	Realisation %	Occu
16559	Atliq Exotica		7251	16,141	4.32	81	122	57	10,629	24.63%	70.39%	
17558	Atliq Grands		4975	14,839	3.05	55	103	39	7,953	25.67%	69.91%	
17559	Atliq Exotica	Mumbai	6074	15,293	4.32	67	102	48	10,107	24.04%	70.81%	
17560	Atliq City	Mumbai	5940	14,629	3.04	66	124	46	7,763	25.12%	69.51%	
17561	Atliq Blu	Mumbai	5120	14,271	4.30	57	86	40	9,447	24.41%	70.14%	
17562	Atliq Bay	Mumbai	3388	15,167	2.37	38	84	26	6,803	25.44%	69.60%	
17563	Atliq Palace	Mumbai	6259	16,016	4.29	70	105	49	10,592	24.38%	70.67%	
17564	Atliq Seasons	Mumbai	3934	16,597	2.30	44	98	31	7,397	24.81%	70.59%	
18558	Atliq Grands	Hyderabad	4420	10,331	3.06	49	92	34	5,514	25.07%	69.73%	
18559	Atliq Exotica	Hyderabad	5192	9,111	2.33	58	129	41	4,061	24.33%	70.57%	
18560	Atliq City	Hyderabad	6553	9,185	4.26	73	110	52	6,068	24.13%	70.91%	
18561	Atliq Blu	Hyderabad	6374	8,676	4.25	71	108	50	5,679	24.27%	70.36%	
18562	Atliq Bay	Hyderabad	7246	9,446	4.31	81	122	57	6,216	24.68%	70.20%	
18563	Atliq Palace	Hyderabad	4669	9,480	3.07	52	98	36	5,014	26.00%	69.57%	
16558	Atliq Grands	Delhi	3114	11,436	4.25	35	53	24	7,525	25.08%	70.01%	
16560	Atliq City	Delhi	54M	4635	3.01	52	96	37	6,281	24.03%	71.20%	
16561	Atliq Blu	Delhi	57M	4362	4.28	48	74	34	8,612	25.56%	69.85%	
16562	Atliq Bay	Delhi	56M	4762	3.07	53	99	37	6,254	25.24%	69.34%	
16563	Atliq Palace	Delhi	88M	7054	4.27	78	118	55	8,269	25.19%	70.02%	
19558	Atliq Grands	Bangalore	54M	4316	2.37	48	108	34	5,527	24.49%	70.06%	
19559	Atliq Exotica	Bangalore	59M	4645	3.04	52	96	37	6,851	24.54%	70.76%	
19560	Atliq City	Bangalore	81M	5904	4.28	66	100	45	8,965	26.46%	69.00%	
Total		1688M	132939	12,696	3.62	1,477	2,556	1,036	7,337	24.84%	70.14%	

Realisation % and ADR by Booking Platform



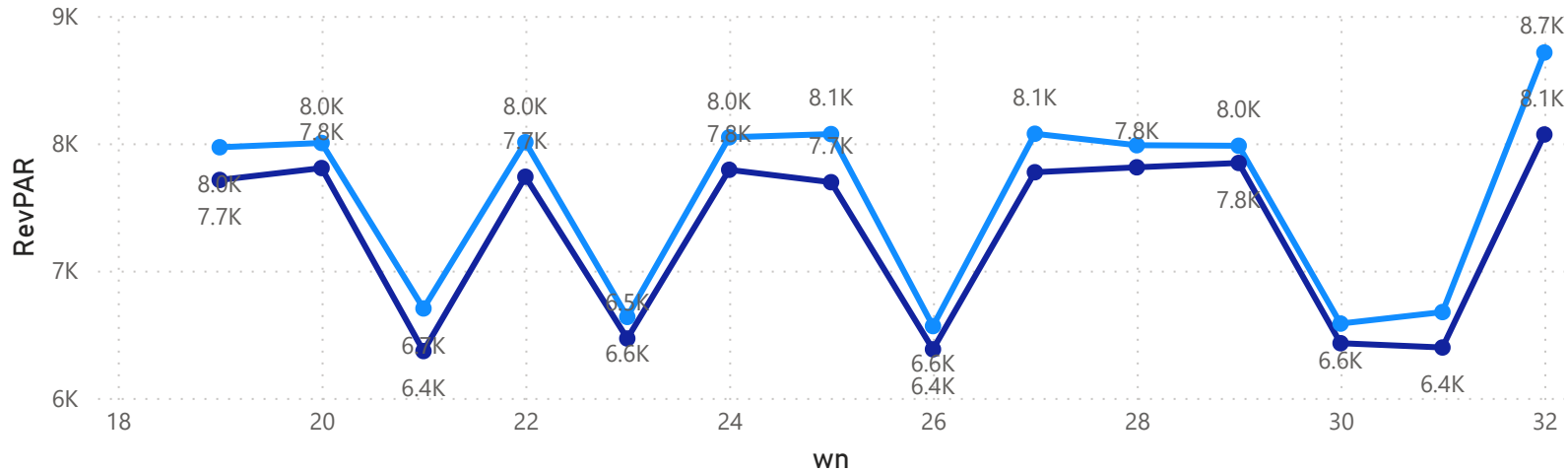
Revenue by wn and category

category ● Business ● Luxury



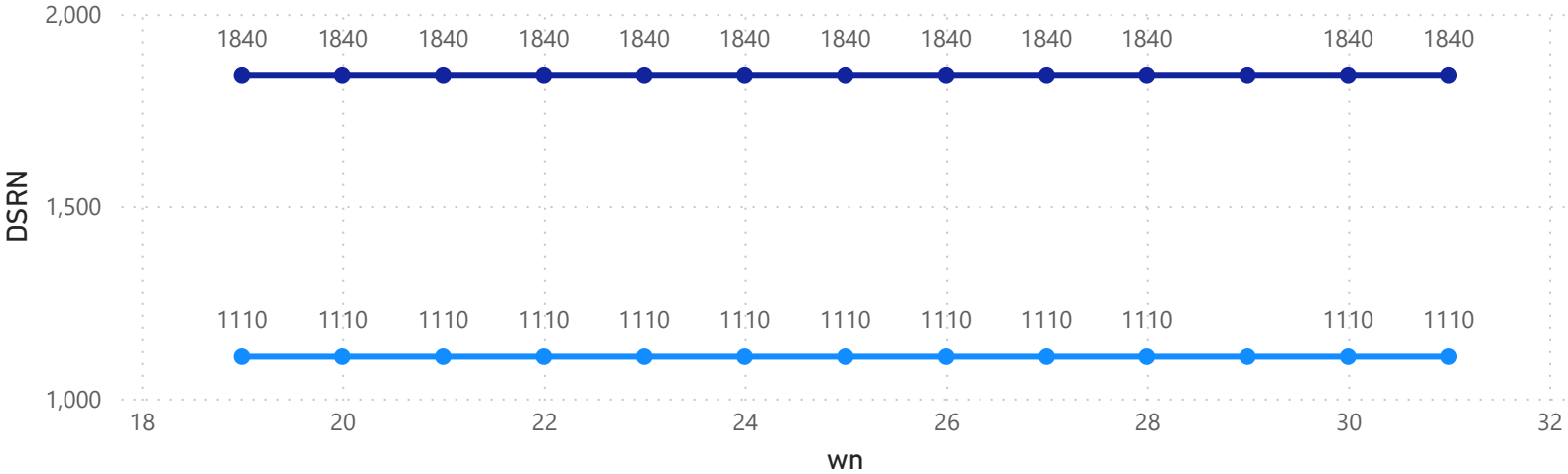
RevPAR by wn and category

category ● Business ● Luxury



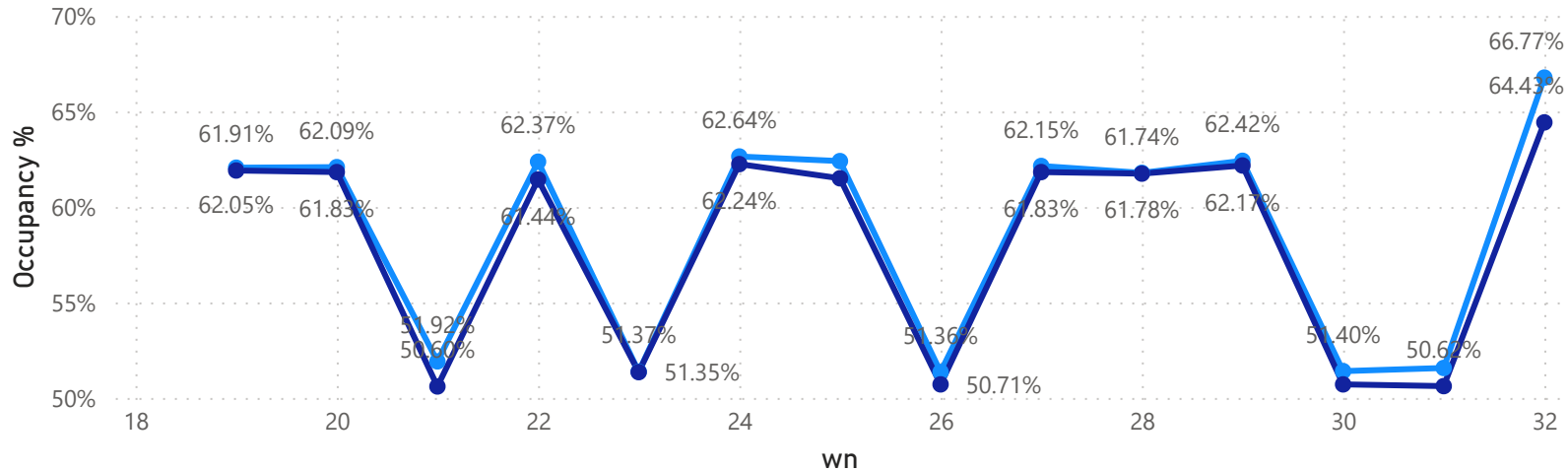
DSRN by wn and category

category ● Business ● Luxury



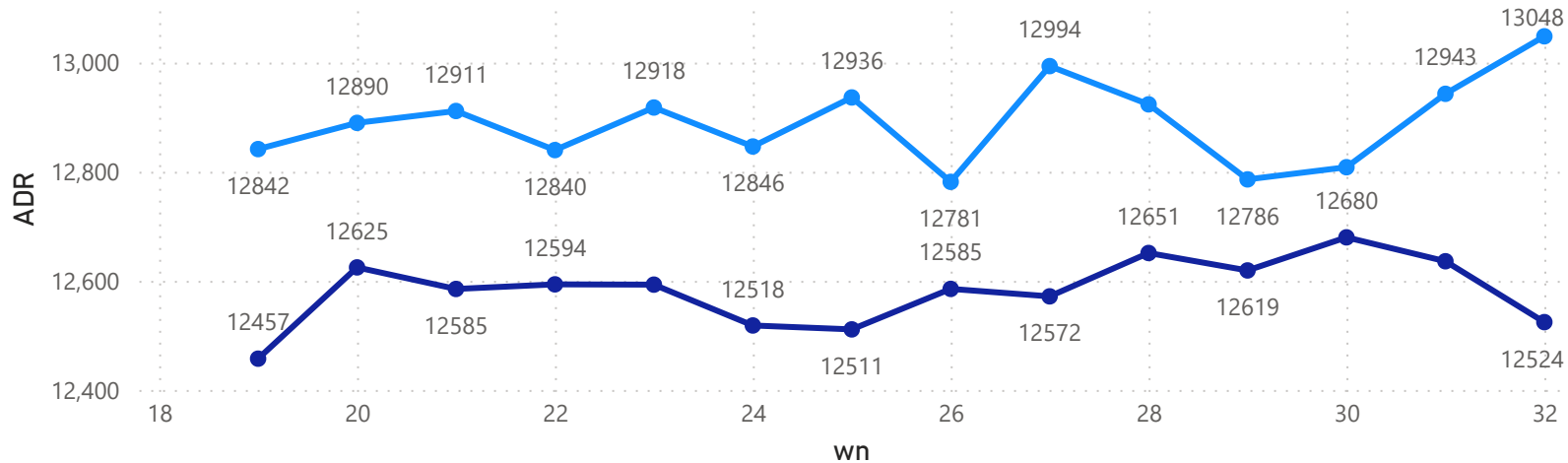
Occupancy % by wn and category

category ● Business ● Luxury



ADR by wn and category

category ● Business ● Luxury



Realisation % by wn and category

category ● Business ● Luxury

