



# SALES DISTRIBUTION DASHBOARD

By Abhishek Kumar Singh



## MONTH

Jan	Feb	Mar	Apr
May	Jun	Jul	Aug
Sep	Oct	Nov	Dec

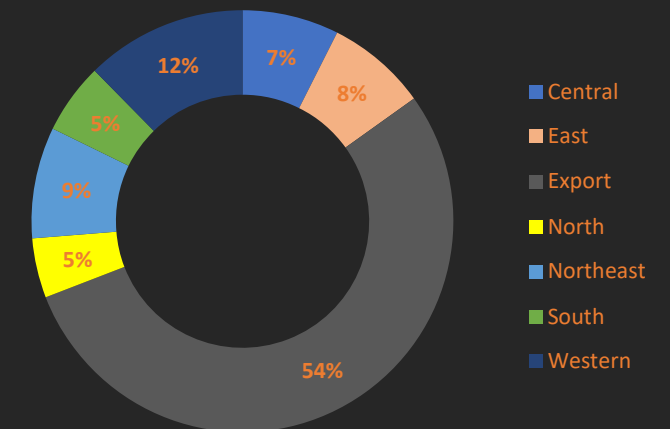
## TOTAL SALES

9,84,571.06

## TOP 3 CUSTOMERS

- 1 Customer33  
60,929
- 2 Customer22  
45,113
- 3 Customer23  
43,063

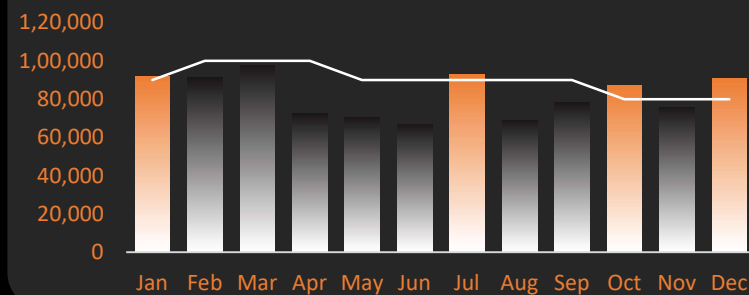
## REGION



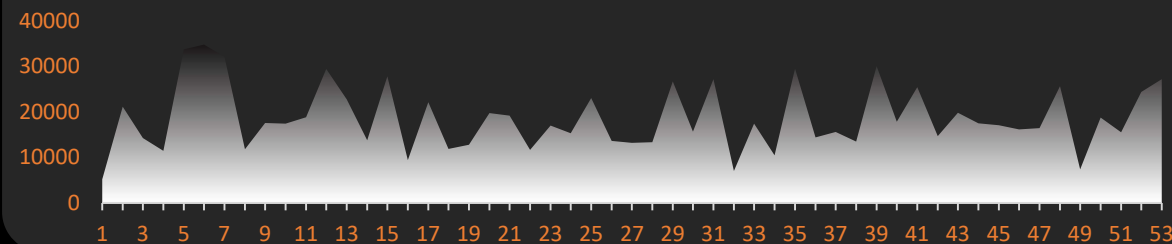
## REGION

- Central
- East
- Export
- North
- Northeast

## MONTHLY (TARGET VS ACTUAL)



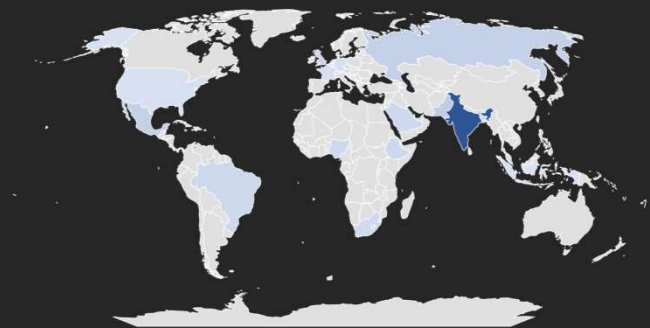
## WEEKLY



## TOP 10 PRODUCTS

Product30	57,969
Product41	57,554
Product24	49,599
Product19	41,580
Product22	41,055
Product32	40,883
Product21	39,660
Product05	38,591
Product42	38,232
Product10	34,992

## COUNTRY



Powered by Bing  
© Australian Bureau of Statistics, GeoNames, Microsoft, Navinfo, OpenStreetMap, TomTom, Zenrin