

Credit Card Transaction Report

Q4

Q3

Q2

Q1

Week_Start_Date

All

Revenue

57M

Total Interest

8.0M

Amount

45.5M

Transaction Count

667.2K

Card_Category	Sum of Revenue	Sum of Total_Trans_Amt	Sum of Interest_Earned
---------------	----------------	------------------------	------------------------

Blue	47188612	37840749	6614173
------	----------	----------	---------

Silver	5659109	4647596	821923
--------	---------	---------	--------

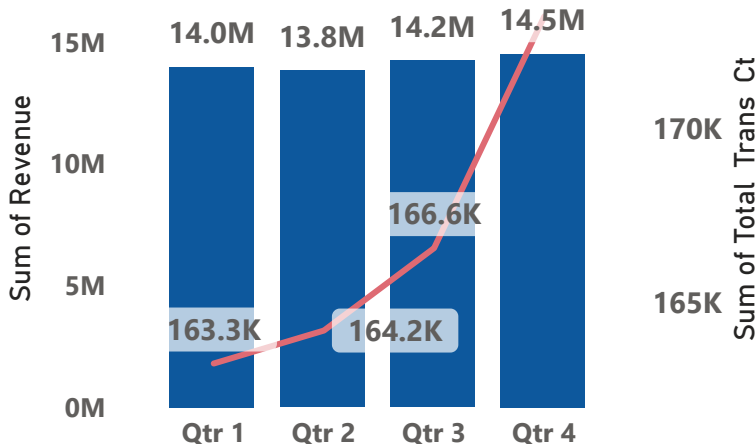
Gold	2533682	2091362	384755
------	---------	---------	--------

Platinum	1135608	953314	161629
----------	---------	--------	--------

Total	56517011	45533021	7982480
-------	----------	----------	---------

QTR Revenue and Total Trans cout

Sum of Revenue Sum of Total_Trans_Ct



F

M

Low

Mid

High

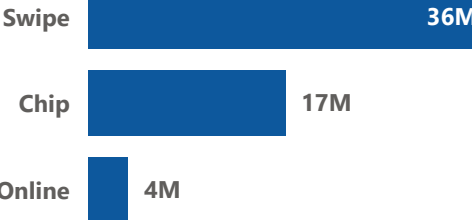
Gold

Silver

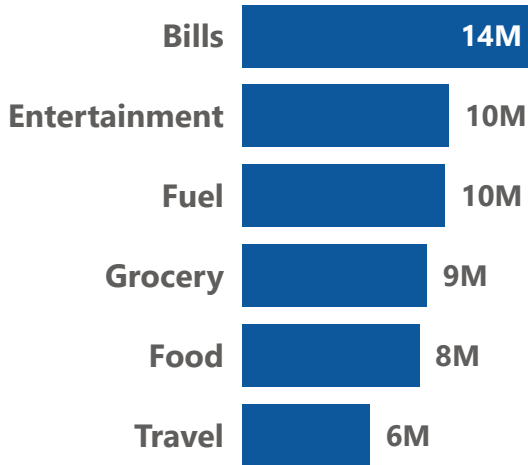
Blue

Platin...

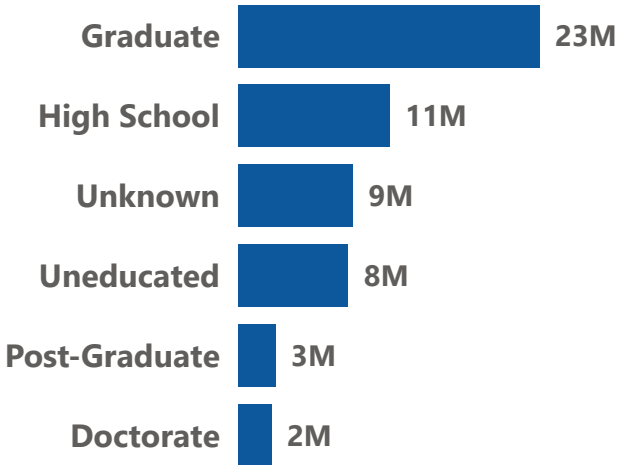
Revenue by Customer Job



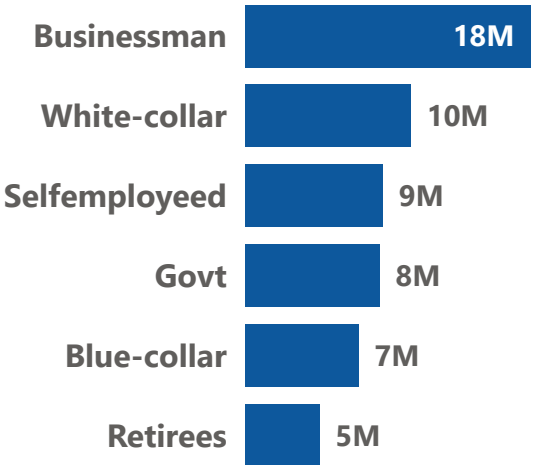
Revenue by Expenditure Type



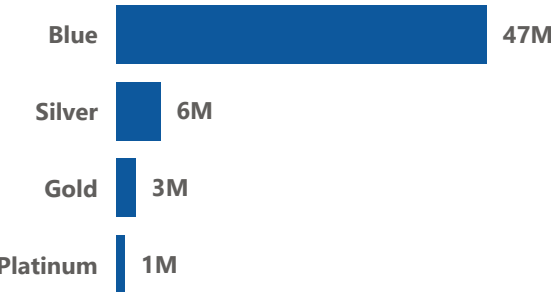
Revenue by Education Level



Revenue by Customer Job



Revenue by Customer Job



Credit Card Transaction

Revenue

57M

Total Interest

8.0M

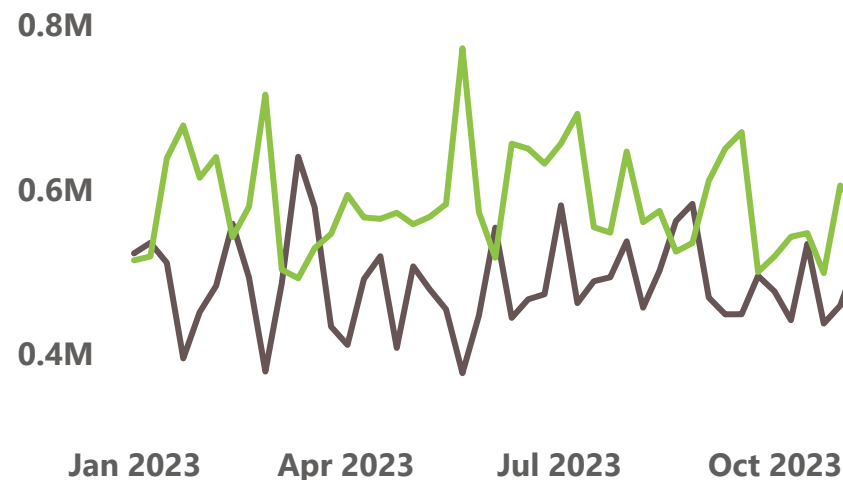
Income

588M

CSS

3.19

Revenue By Week



Q4

Q3

Q2

Q1

Week_Start_Date

All

Swipe

Online

Chip

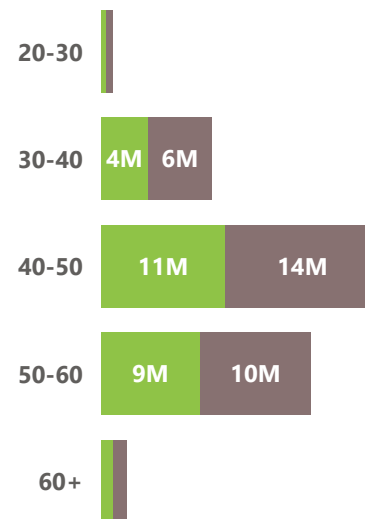
Gold

Silver

Blue

Platin...

Revenue by Age Group



M

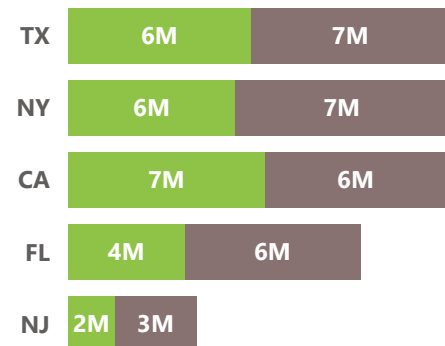
31M

F

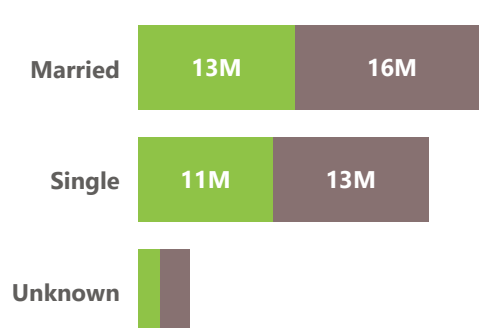
26M

Customer_Job	Sum of Revenue	Sum of Income	Sum of Interest_Earned
Blue-collar	7040606	73516911	967751
Businessman	17697472	190350431	2584604
Govt	8335534	90834727	1182231
Retirees	4617448	49619308	641692
Selfemployeed	8542826	77659931	1141510
Total	56517011	587599783	7982480

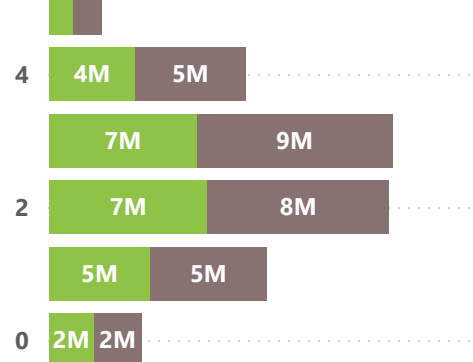
Top 5 States



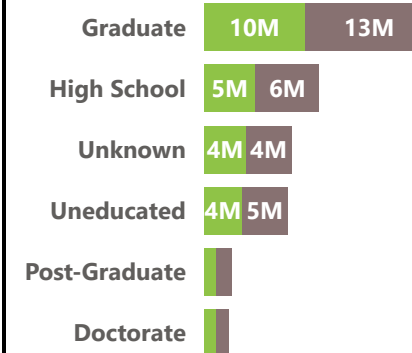
Revenue by Dependent Count



Revenue by Dependent Count



Revenue by Education



Revenue by Income Group

