

1470

237

16.12%

37

6.5K

7.0

Count of EmpID

Sum of AttritionCount

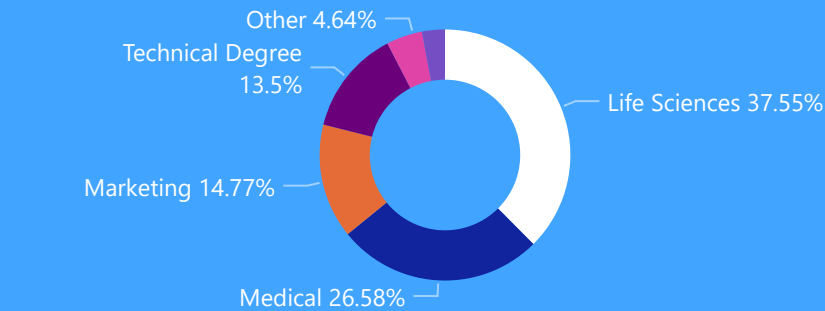
AttritionRate

AverageAge

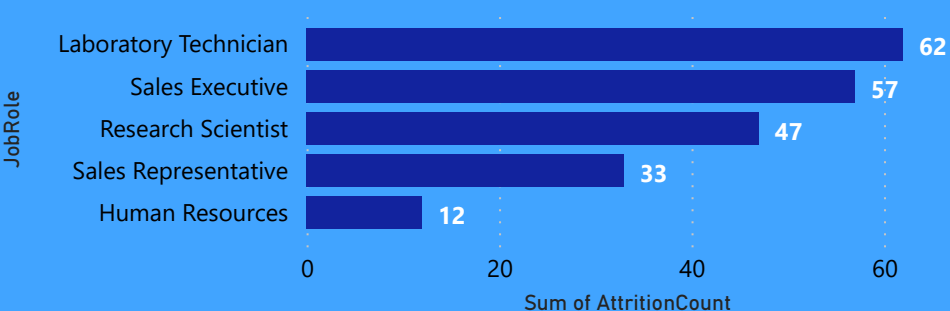
Average of MonthlyIncome

Average of YearsAtCompany

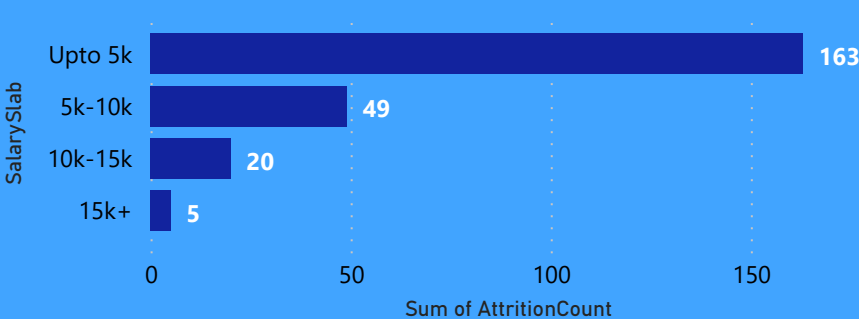
Sum of AttritionCount by EducationField



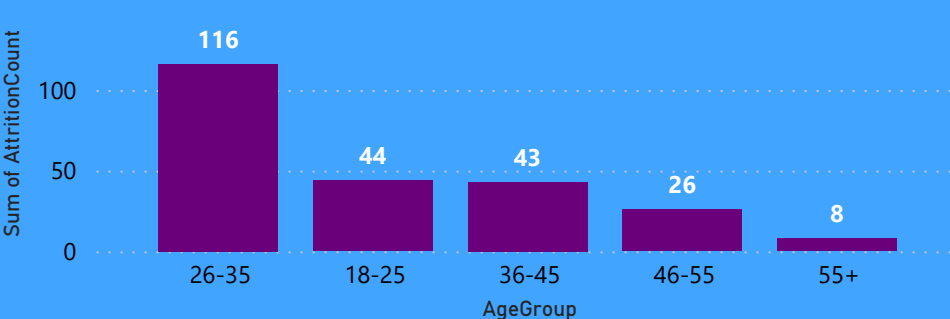
Sum of AttritionCount by JobRole



Sum of AttritionCount by SalarySlab

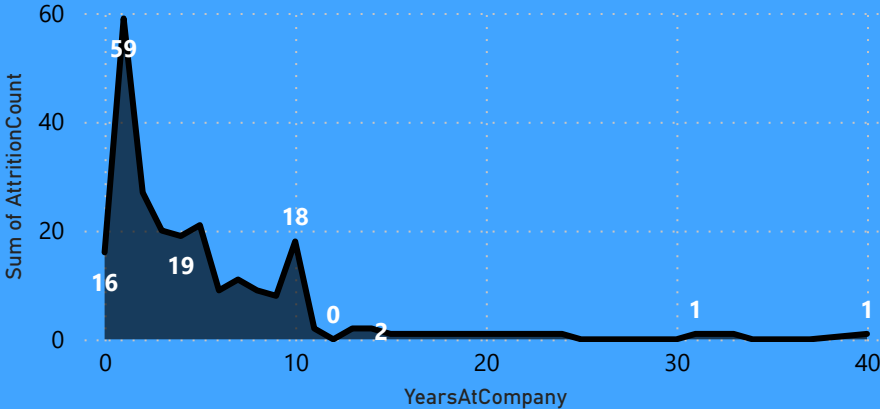


Sum of AttritionCount by AgeGroup

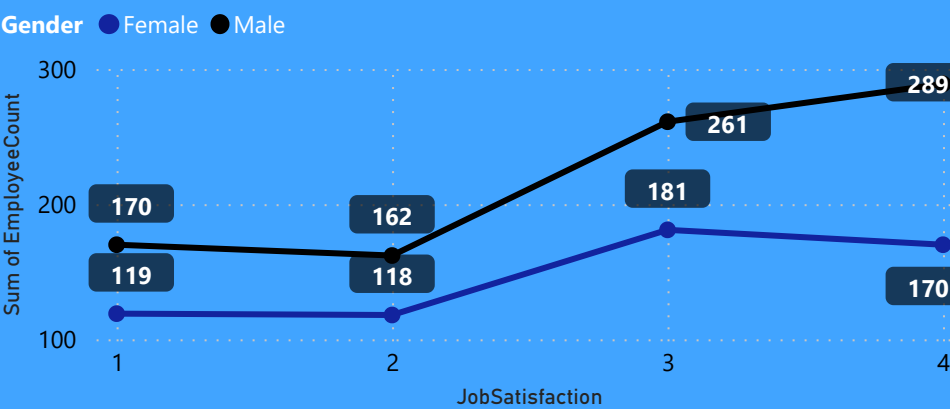


JobRole	1	2	3	4	Total
Healthcare Representative	2	2	1	4	9
Human Resources	5	2	3	2	12
Laboratory Technician	20	8	21	13	62
Manager	1	2	1	1	5
Manufacturing Director	2	2	4	2	10
Research Director	0	1	1	0	2
Research Scientist	13	10	15	9	47
Sales Executive	16	9	18	14	57
Sales Representative	7	10	9	7	33
Total	66	46	73	52	237

Sum of AttritionCount by YearsAtCompany



Sum of EmployeeCount by JobSatisfaction and Gender



Sum of Age by Gender

