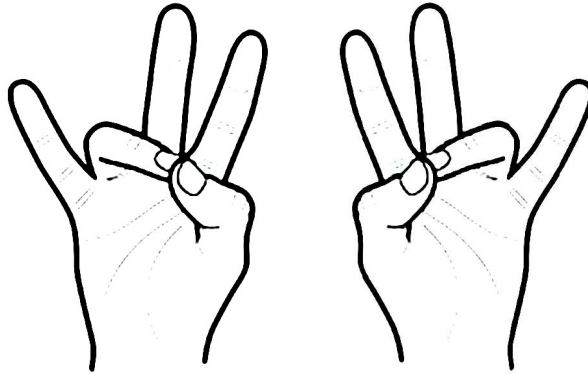


User Manual

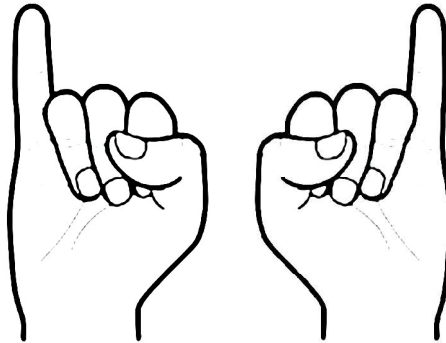
AI Virtual Mouse

Gesture 1:



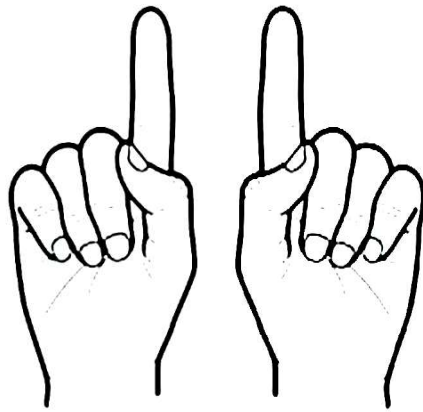
Maps shortcut to open Desktop (Window key +D)

Gesture 2:



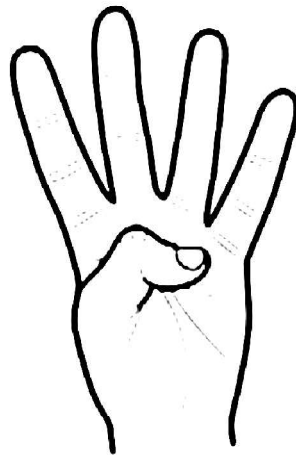
Maps shortcut to Open File Explorer (Window key + E)

Gesture 3:



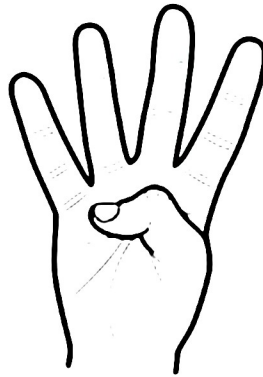
Maps shortcut to Create New Folder (Control key + Shift + N)

Gesture 4:



Maps the Y distance of **Right Hand** moved to increment of 5 units of Brightness.

Gesture 5:



Maps the Y distance of **Left Hand** moved to increment of 10 units of Volume.

Gesture 6:



Maps the Y distance of **Left Hand** moved to scroll the screen vertically.

Gesture 7:




Maps the Y distance of **Right Hand** moved to scroll the screen horizontally.

Gesture 8:



Maps the grab and drop functionality of the mouse.

Gesture 9:



Maps the print screen function to take the screen shot (Window Key + PrtScrn).

Gesture 10:



Maps the movement of index finger to move the mouse.

Gesture 11:



Maps the left click button of the mouse.

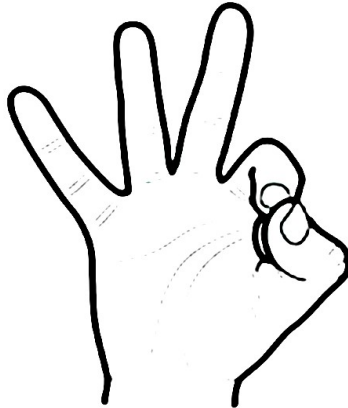
Gesture 12

:



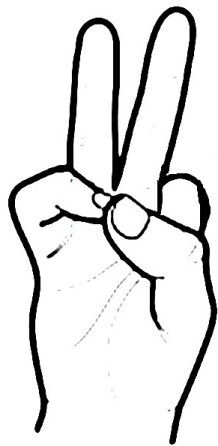
Maps the right click button of the mouse.

Gesture 13:



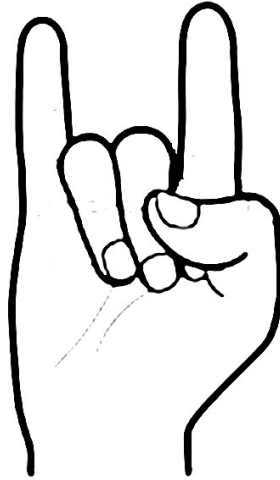
Maps the Tab Changing Functionality (Window Key + Alt + Tab).

Gesture 14:



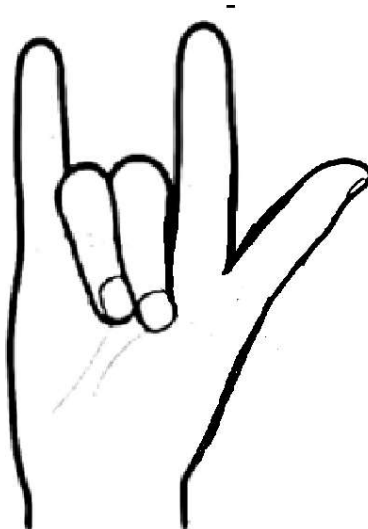
Open and Closes the Search Tab (Window Key).

Gesture 15:




Minimizes the Tab(s) Opened.

Gesture 16:



Maximizes the Tab(s) Opened

Gesture 17:



Neutral Palm State.