



## FILTERS

region	All
market	All
division	All



































Customer	NetSales 19	NetSales 20	NetSales 21	21 vs 20
Acclaimed Stores	2.57 M	5.85 M	6.21 M	6.23%
All-Out	0.10 M	0.42 M	0.45 M	7.05%
Amazon	20.91 M	58.65 M	46.99 M	-19.87%
Argos (Sainsbury's)	0.65 M	1.28 M	1.28 M	-0.33%
Atlas Stores	0.47 M	1.58 M	1.90 M	19.82%
AtliQ e Store	12.73 M	37.26 M	30.85 M	-17.21%
AtliQ Exclusive	15.48 M	33.06 M	35.86 M	8.47%
BestBuy	1.55 M	3.42 M	3.59 M	5.02%
Boulanger	0.62 M	2.06 M	2.36 M	14.42%
Chip 7	1.11 M	2.78 M	3.28 M	17.84%
Chiptec	0.25 M	1.44 M	1.75 M	22.18%
Control	1.75 M	4.05 M	4.61 M	13.68%
Coolblue	0.91 M	2.32 M	2.46 M	6.33%
Costco	2.19 M	5.08 M	5.45 M	7.35%
Croma	2.30 M	4.25 M	4.46 M	4.89%
Currys (Dixons Carphone)	0.58 M	1.14 M	1.07 M	-6.22%
Digimarket	1.48 M	2.48 M	2.34 M	-5.79%
Ebay	3.83 M	10.37 M	8.75 M	-15.64%
Electricalsara Stores	0.44 M	1.05 M	1.08 M	2.48%
Electricalsbea Stores	0.09 M	0.37 M	0.41 M	10.51%
Electricalslance Stores	0.52 M	1.30 M	1.34 M	3.28%
Electricalslytical	2.55 M	6.03 M	7.04 M	16.83%
Electricalsocity	3.36 M	6.84 M	6.99 M	2.21%
Electricalsquipo Stores	0.46 M	1.76 M	2.20 M	24.68%
Elite	0.69 M	2.12 M	2.40 M	13.37%
Elkj�p	1.04 M	2.73 M	2.96 M	8.44%
Epic Stores	0.77 M	2.17 M	2.44 M	12.43%
Euronics	0.71 M	2.00 M	2.28 M	13.98%

# AtliQ Hardwares

## Customer Net Sales Performance








All values in USD

Expert	1.45 M	3.46 M	3.73 M	 7.76%
Expression	2.59 M	5.50 M	5.68 M	 3.36%
Ezone	2.08 M	4.22 M	4.50 M	 6.61%
Flawless Stores	0.29 M	0.96 M	1.07 M	 12.01%
Flipkart	4.61 M	13.27 M	11.53 M	 -13.08%
Fnac-Darty	0.77 M	1.59 M	1.65 M	 3.33%
Forward Stores	1.20 M	2.30 M	2.42 M	 5.26%
Girias	2.10 M	4.63 M	4.91 M	 6.05%
Info Stores	0.31 M	0.95 M	1.10 M	 16.10%
Insight	0.81 M	1.55 M	1.67 M	 7.57%
Integration Stores	0.09 M	0.65 M	0.86 M	 33.05%
Leader	6.28 M	10.68 M	10.47 M	 -1.94%
Logic Stores	0.64 M	2.40 M	2.80 M	 16.74%
Lotus	2.07 M	4.15 M	4.90 M	 18.10%
Neptune	2.60 M	8.19 M	9.31 M	 13.66%
Nomad Stores	1.22 M	2.38 M	2.35 M	 -1.54%
Notebillig	0.37 M	0.64 M	0.64 M	 -0.53%
Nova	0.01 M	0.16 M	0.20 M	 21.78%
Novus	3.32 M	5.70 M	5.64 M	 -1.09%
Otto	0.37 M	0.69 M	0.70 M	 2.29%
Premium Stores	0.89 M	2.05 M	2.32 M	 13.42%
Propel	2.39 M	5.70 M	6.12 M	 7.51%
Radio Popular	1.09 M	2.85 M	3.09 M	 8.17%
Radio Shack	1.46 M	3.01 M	3.22 M	 6.90%
Reliance Digital	2.39 M	5.15 M	5.74 M	 11.33%
Relief	0.78 M	2.16 M	2.36 M	 9.04%
Sage	6.56 M	11.51 M	11.83 M	 2.76%
Saturn	0.34 M	0.64 M	0.73 M	 13.80%
Sorefoz	0.97 M	2.40 M	2.67 M	 11.29%
Sound	1.22 M	2.60 M	2.54 M	 -2.39%
Staples	2.36 M	4.96 M	4.99 M	 0.64%
Surface Stores	0.36 M	1.13 M	1.21 M	 7.33%
Synthetic	3.47 M	7.03 M	7.21 M	 2.65%
Taobao	0.58 M	2.23 M	1.95 M	 -12.72%

## AtliQ Hardwares

## Customer Net Sales Performance

All values in USD

UniEuro	1.27 M	3.76 M	4.27 M	 13.36%
Vijay Sales	2.20 M	4.64 M	4.80 M	 3.50%
Viveks	2.06 M	4.27 M	4.58 M	 7.15%
walmart	2.32 M	5.25 M	5.51 M	 4.93%
Zone	1.11 M	2.91 M	3.01 M	 3.51%
<b>Grand Total</b>	<b>147.13 M</b>	<b>352.18 M</b>	<b>347.07 M</b>	<b>-1.45%</b>

