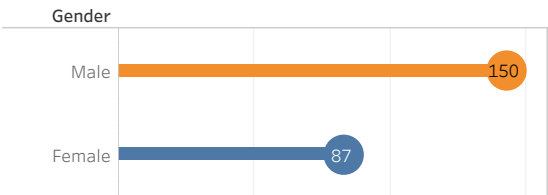


# HR Analytics scorecard

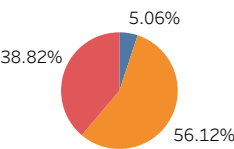
## KPI

Employee Count	Attrition Count	Active Employees	Attrition Rate	Age
1,470	237	1,233	16.12%	54,278

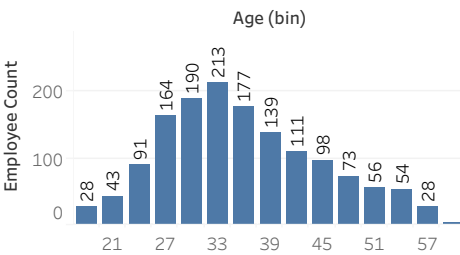
## Attrition by Gender



## Department Wise Attrition



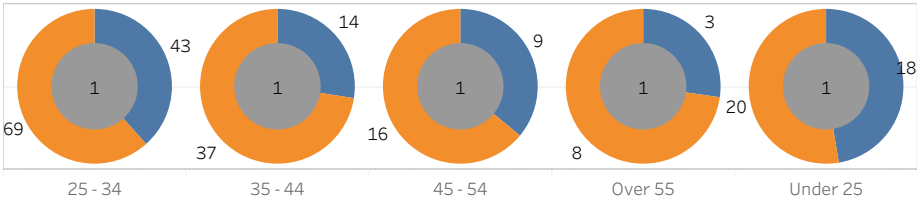
## No. of employee by Age Group



## Job Satisfaction Rating

Job Role	Job Satisfaction			
	1	2	3	4
Healthcare ..	26	19	43	43
Human Res..	10	16	13	13
Laboratory ..	56	48	75	80
Manager	21	21	27	33
Manufactur..	26	32	49	38
Research Di..	15	16	27	22
Research Sc..	54	53	90	95
Sales Execu..	69	54	91	112
Sales Repre..	12	21	27	23
Grand Total	289	280	442	459

## Attrition Rate by Gender for Different Age Group



## Education Field wise attrition

