

2002-2024  
WFP

NIGERIA

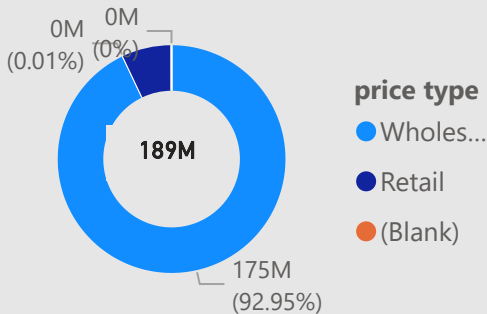
Select year  
year

All

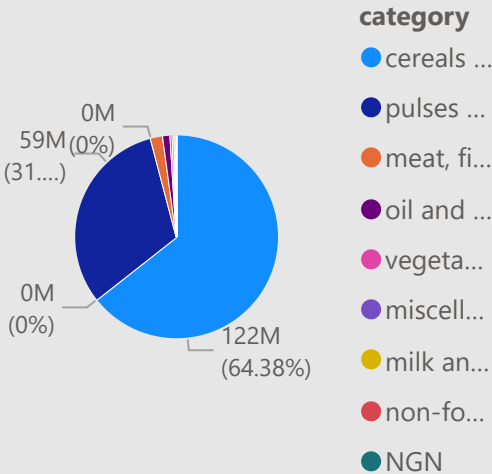
NGN 34K 189M 5580  
No of items Total Price Average\_price

Select Field  
Sum price Average\_price No of items

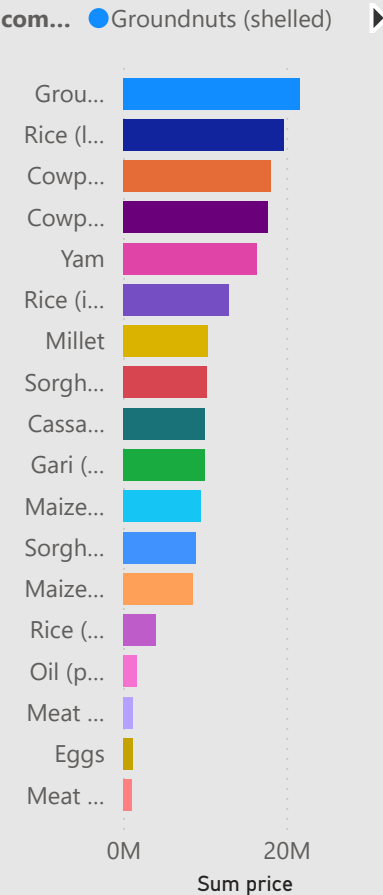
Sum price, Average\_price and No of items by price type



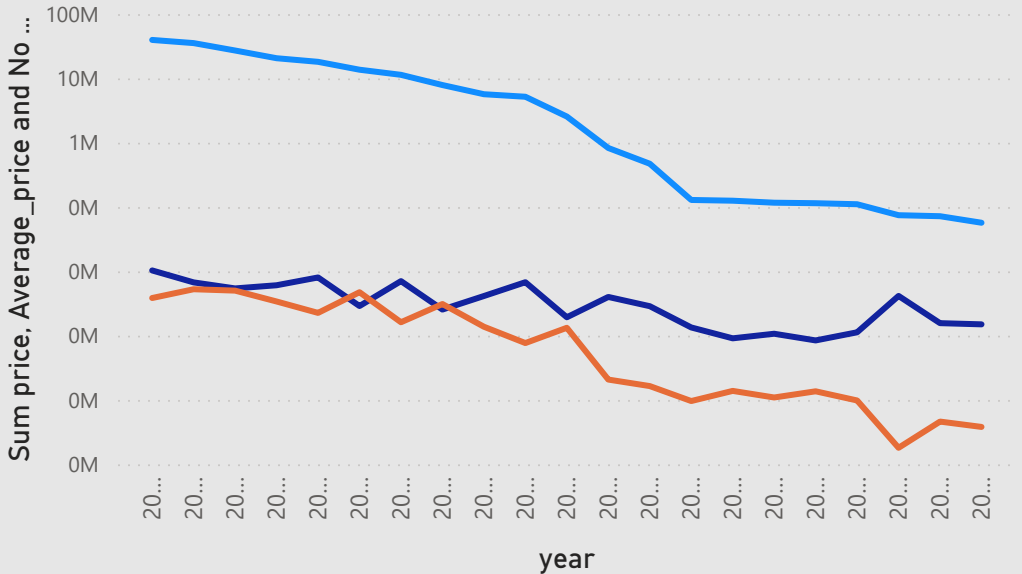
Sum price, Average\_price and No of items by category



Sum price by commodity and commodity



Sum price Average\_price No of items



market	price type	Sum price	No of items	Average_price
Yusufari	Retail	469648	786	598
Yunusari	Retail	489441	806	607
Tashan Bama	Retail	451550	793	569
Shani Main Market	Retail	22719	24	947
Saminaka	Retail	142753	447	319
Saminaka	Wholesale	9004844	495	18192
Pulka	Retail	195975	133	1473
Potiskum	Retail	575854	1203	479
Potiskum	Wholesale	8877168	429	20693
Nguru			1	
Nguru	Retail	296974	714	416
Mubi	Retail	141911	434	327
Mubi	Wholesale	10487645	488	21491
Total		188707075	33822	5580