



BANK LOAN REPORT | SUMMARY

SUMMARY

OVERVIEW

DETAILS

STATE

All

GRADE

All

PURPOSE

All

TOTAL LOAN APPLICATIONS

38.6K

MTD

4.3K

MoM

6.9%

TOTAL FUNDED AMOUNT

\$435.8M

MTD

\$54.0M

MoM

13.0%

TOTAL FUNDED AMOUNT

\$473.1M

MTD

\$58.1M

MoM

15.8%

AVG INTEREST RATE

12.0%

MTD

12.4%

MoM

3.5%

AVG DTI

13.3%

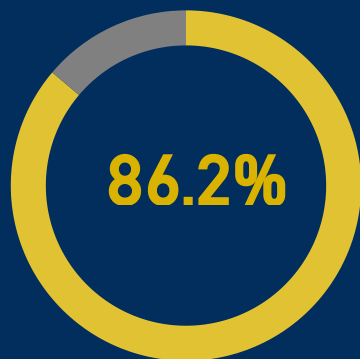
MTD

13.7%

MoM

2.7%

GOOD LOAN ISSUE



Good Loan Applications

33K

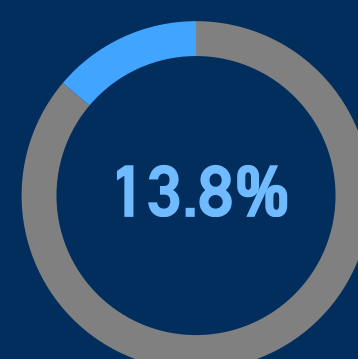
Good Loan Funded Amount

\$370.2M

Good Loan Received Amount

\$435.8M

BAD LOAN ISSUED



Bad Loan Applications

5K

Bad Loan Funded Amount

\$65.5M

Bad Loan Received Amount

\$37.3M

LOAN STATUS

Loan Status	Total Loan Applications	Total Funded Amount	Total Amount Received	MTD Funded Amount	MTD Total Amount Recieved	Avg Interest Rate	Avg DTI
Charged Off	5333	\$6,55,32,225	\$3,72,84,763	\$87,32,775	\$53,24,211	13.88%	14.00%
Current	1098	\$1,88,66,500	\$2,41,99,914	\$39,46,625	\$49,34,318	15.10%	14.72%
Fully Paid	32145	\$35,13,58,350	\$41,15,86,256	\$4,13,02,025	\$4,78,15,851	11.64%	13.17%
Grand Total	38576	\$43,57,57,075	\$47,30,70,933	\$5,39,81,425	\$5,80,74,380	12.05%	13.33%

BANK LOAN REPORT | OVERVIEW



SUMMARY

OVERVIEW

DETAILS

SELECT MEASURE

Total Loan Applicati...

STATE

All

GRADE

All

Good vs Bad Loan

All

TOTAL LOAN APPLICATIONS

38.6K

MTD

4.3K

MoM

6.9%

TOTAL FUNDED AMOUNT

\$435.8M

MTD

\$54.0M

MoM

13.0%

TOTAL FUNDED AMOUNT

\$473.1M

MTD

\$58.1M

MoM

15.8%

AVG INTEREST RATE

12.0%

MTD

12.4%

MoM

3.5%

AVG DTI

13.3%

MTD

13.7%

MoM

2.7%

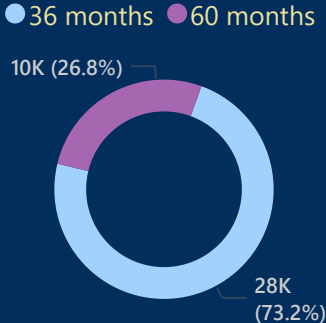
Total Loan Applications by Month



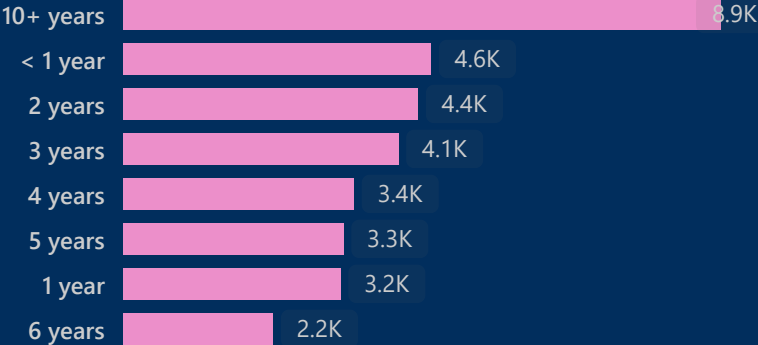
Total Loan Applications Recieved By State



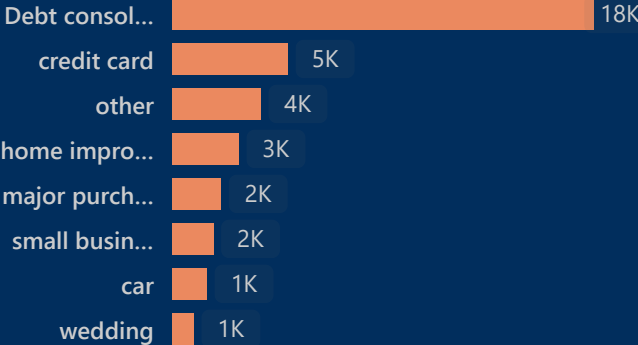
Total Loan Applications by Term



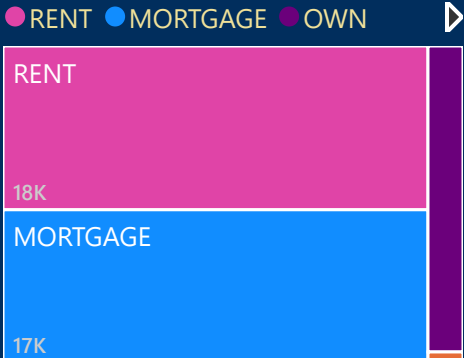
Total Loan Applications by Employee Length



Total Loan Applications by purpose



Total Loan Applications by Home Ownership



BANK LOAN REPORT | DETAILS



TOTAL LOAN APPLICATIONS		TOTAL FUNDED AMOUNT		TOTAL FUNDED AMOUNT		AVG INTEREST RATE		AVG DTI	
38.6K		\$435.8M		\$473.1M		12.0%		13.3%	
MTD	MoM	MTD	MoM	MTD	MoM	MTD	MoM	MTD	MoM
4.3K	6.9%	\$54.0M	13.0%	\$58.1M	15.8%	12.4%	3.5%	13.7%	2.7%

SUMMARY

OVERVIEW

DETAILS

STATE

All

GRADE

All

Good vs Bad Loan

All

ID	Purpose	Home Ownership	Grade	Sub Grade	Issue Date	Funded Amount	Sum of int_rate	Sum of installment	Total Amount Received
1068350	car	MORTGAGE	A	A1	01 January 2021	\$3,500	0.06	106.53	\$3,835
1072053	car	RENT	E	E1	01 January 2021	\$3,000	0.19	109.43	\$3,939
1069243	car	RENT	C	C5	05 January 2021	\$12,000	0.16	421.65	\$3,522
178977	small business	MORTGAGE	B	B4	08 January 2021	\$25,000	0.10	802.47	\$7,222
190846	home improvement	RENT	E	E2	08 January 2021	\$25,000	0.14	851.41	\$7,662
191730	Debt consolidation	RENT	E	E4	08 January 2021	\$20,000	0.14	687.25	\$24,741
192299	other	RENT	D	D4	08 January 2021	\$16,000	0.13	537.57	\$19,362
192311	Debt consolidation	RENT	B	B4	08 January 2021	\$10,000	0.10	320.99	\$10,995
192616	Debt consolidation	MORTGAGE	B	B5	08 January 2021	\$12,000	0.10	386.99	\$13,865
193452	small business	RENT	A	A5	08 January 2021	\$10,000	0.08	315.12	\$11,344
193586	major purchase	RENT	C	C2	08 January 2021	\$9,000	0.11	292.91	\$10,545
193630	Debt consolidation	RENT	A	A4	08 January 2021	\$4,000	0.08	125.48	\$4,443
194565	Debt consolidation	RENT	B	B3	08 January 2021	\$12,000	0.09	383.45	\$13,801
194762	Debt consolidation	RENT	E	E1	08 January 2021	\$15,450	0.13	523.78	\$17,924
195618	other	MORTGAGE	D	D2	08 January 2021	\$6,000	0.12	199.78	\$7,104
195655	Debt consolidation	OWN	B	B3	08 January 2021	\$18,000	0.09	575.17	\$20,706
196027	Debt consolidation	RENT	B	B2	08 January 2021	\$3,000	0.09	95.42	\$3,433