




Employee Data Analysis using Excel



STUDENT NAME : ABIRAMI .P
REGISTER NO: 312205832
DEPARTMENT: COMMERCE
COLLEGE : VIDHYA SAGAR WOMENS COLLEGE



PROJECT TITLE



Employee Performance Analysis using Excel

AGENDA

1. Problem Statement
2. Project Overview
3. End Users
4. Our Solution and Proposition
5. Dataset Description
6. Modelling Approach
7. Results and Discussion
8. Conclusion



PROBLEM STATEMENT



Identify the problem: Clearly articulate the specific challenges or questions related to employee performance that the project aims to address. * For example: "How can we identify top performers and areas for improvement within our organization?" * "Are there any disparities in performance based on factors such as department, experience, or age?"



PROJECT OVERVIEW

•Project goals: Outline the objectives of the project, such as improving employee engagement, optimizing resource allocation, or enhancing decision-making. * Scope: Define the boundaries of the project, including the specific data to be analyzed and the key performance indicators (KPIs) to be evaluated.



WHO ARE THE END USERS?

Target audience: Identify the primary stakeholders who will benefit from the project's findings. * For example: Human resource managers, department heads, executive leadership. * Needs and expectations: Understand the specific needs and expectations of the end users in terms of the information they require and how it can be used to inform their decisions.

OUR SOLUTION AND ITS VALUE PROPOSITION




Excel as the tool: Explain why Excel is a suitable tool for employee performance analysis, highlighting its versatility, affordability, and ease of use. * Key features: Discuss the specific Excel features that will be utilized, such as statistical functions, pivot tables, and data visualization tools. * Value proposition: Emphasize the benefits of using Excel for this project, such as cost-effectiveness, data-driven insights, and actionable recommendations

Dataset Description

Data sources: Specify where the data will be obtained (e.g., HR databases, performance reviews, employee surveys). * Data elements: Describe the key data elements that will be included in the analysis, such as employee demographics, performance metrics, and feedback. * Data quality: Discuss any potential data quality issues and how they will be addressed (e.g., missing data, inconsistencies)

THE "WOW" IN OUR SOLUTION



The "wow" solution in your employee performance analysis project can be achieved by incorporating elements that go beyond traditional methods and provide unique value to your organization.

Here are some ideas:

- Predictive analytics
- Gamification
- Real time feedback
- Data visualization
- Machine learning Applications
- Integration with HR system
- Employee Empowerment



MODELLING

Descriptive statistics: Explain how descriptive statistics (e.g., mean, median, standard deviation) will be used to summarize and understand the data. * Performance metrics: Outline the specific performance metrics that will be analyzed (e.g., sales, productivity, customer satisfaction). * Analysis techniques: Discuss the analytical techniques that will be employed, such as correlation analysis, regression analysis, or time series analysis

RESULTS

Key findings: Present the main results of the analysis, including any significant trends, patterns, or correlations. * Discussion: Interpret the findings and discuss their implications for the organization. * Recommendations: Offer actionable recommendations based on the analysis, such as changes to performance management processes, training initiatives, or compensation strategies.

conclusion

Summary: Recap the key points of the presentation, emphasizing the importance of employee performance analysis. * Future directions: Suggest potential areas for further research or analysis. * Call to action: Encourage the audience to implement the recommendations and continue to utilize Excel for data-driven decision-making. Additional Tips * Visual aids: Use clear and concise visuals (e.g., charts, graphs) to enhance understanding and engagement. * Practice: Rehearse your presentation to ensure a smooth delivery and effective communication. * Tailor your presentation: Adapt your content to the specific needs and interests of your audience. By following this outline and incorporating these tips, you can deliver a compelling and informative presentation on employee performance analysis using Excel.