

Sketch Wireframing Kit – v1.3

This is a collection of symbols and text styles for quickly mocking up web apps, created by your friends at Bohemian Coding, and released under the MIT license.

Document Structure

The document has 2 pages, as follows:

1. Welcome page (this one), with some default artboards for Responsive Web Design
2. A collection of all symbols available in the document

Symbols – Usage



Use the toolbar Symbols icon to add symbols from the predefined library to your document.

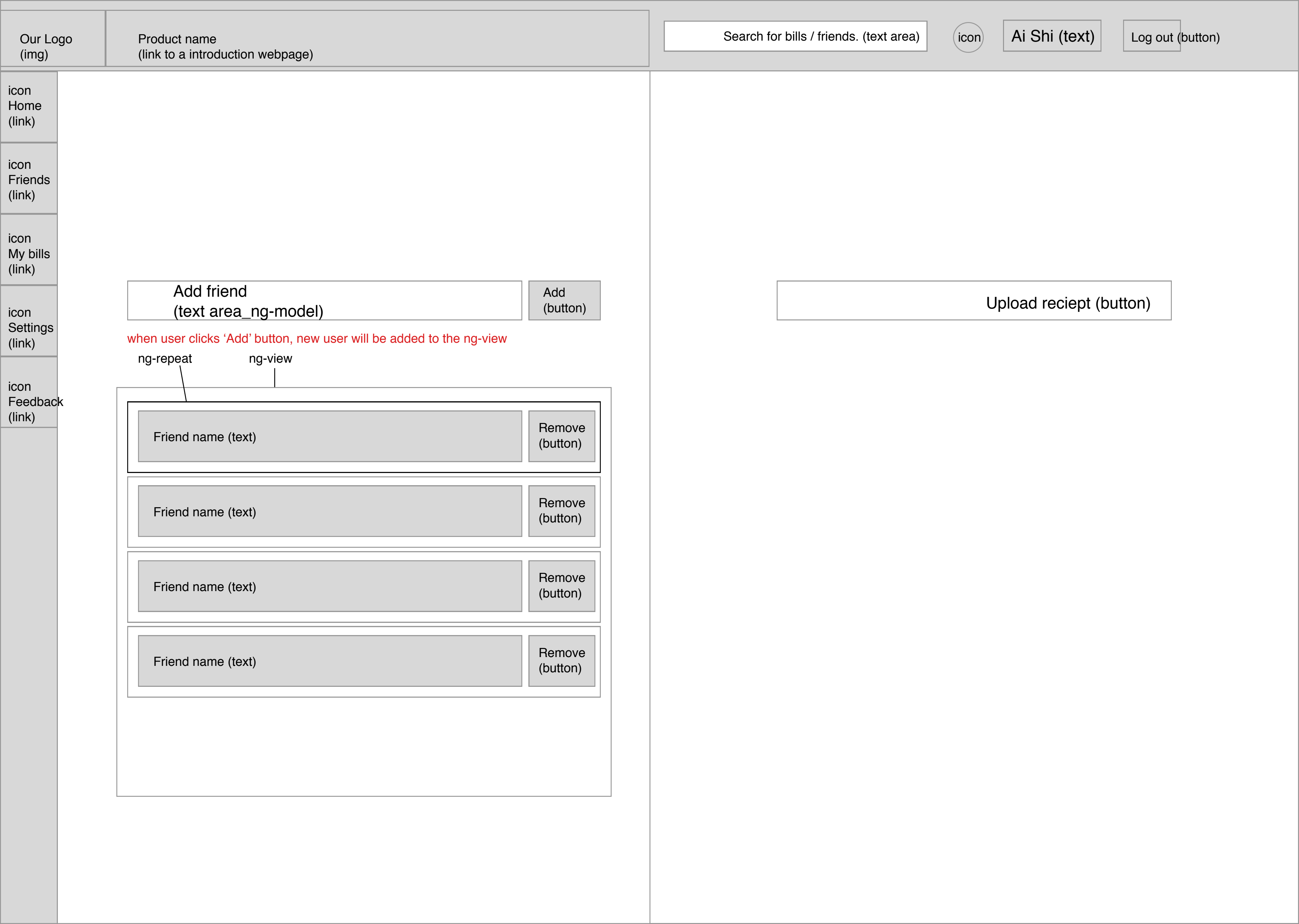
We have grouped them for your convenience, so you'll have no trouble finding the perfect symbol for your design.

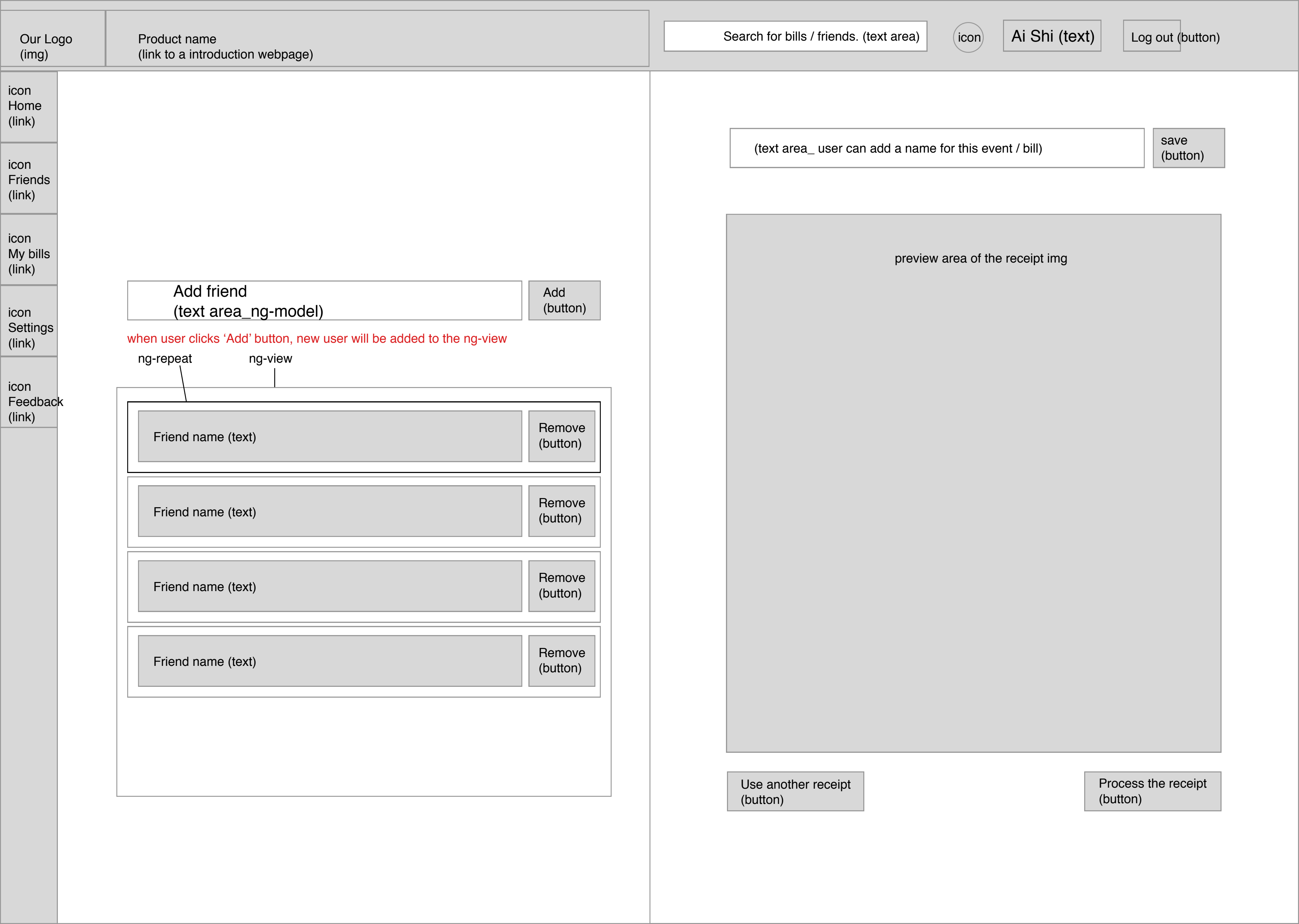
Text Styles – Usage

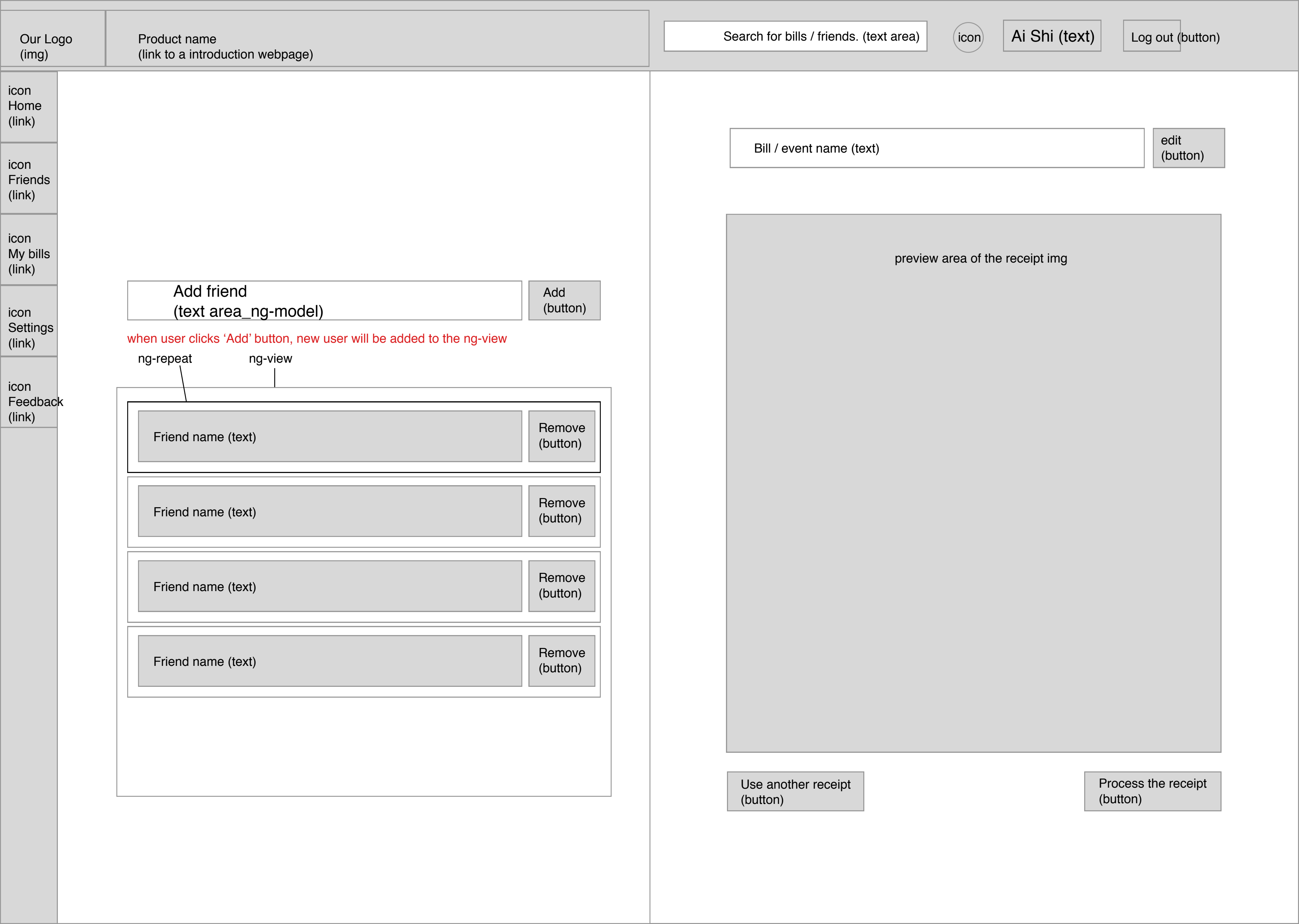


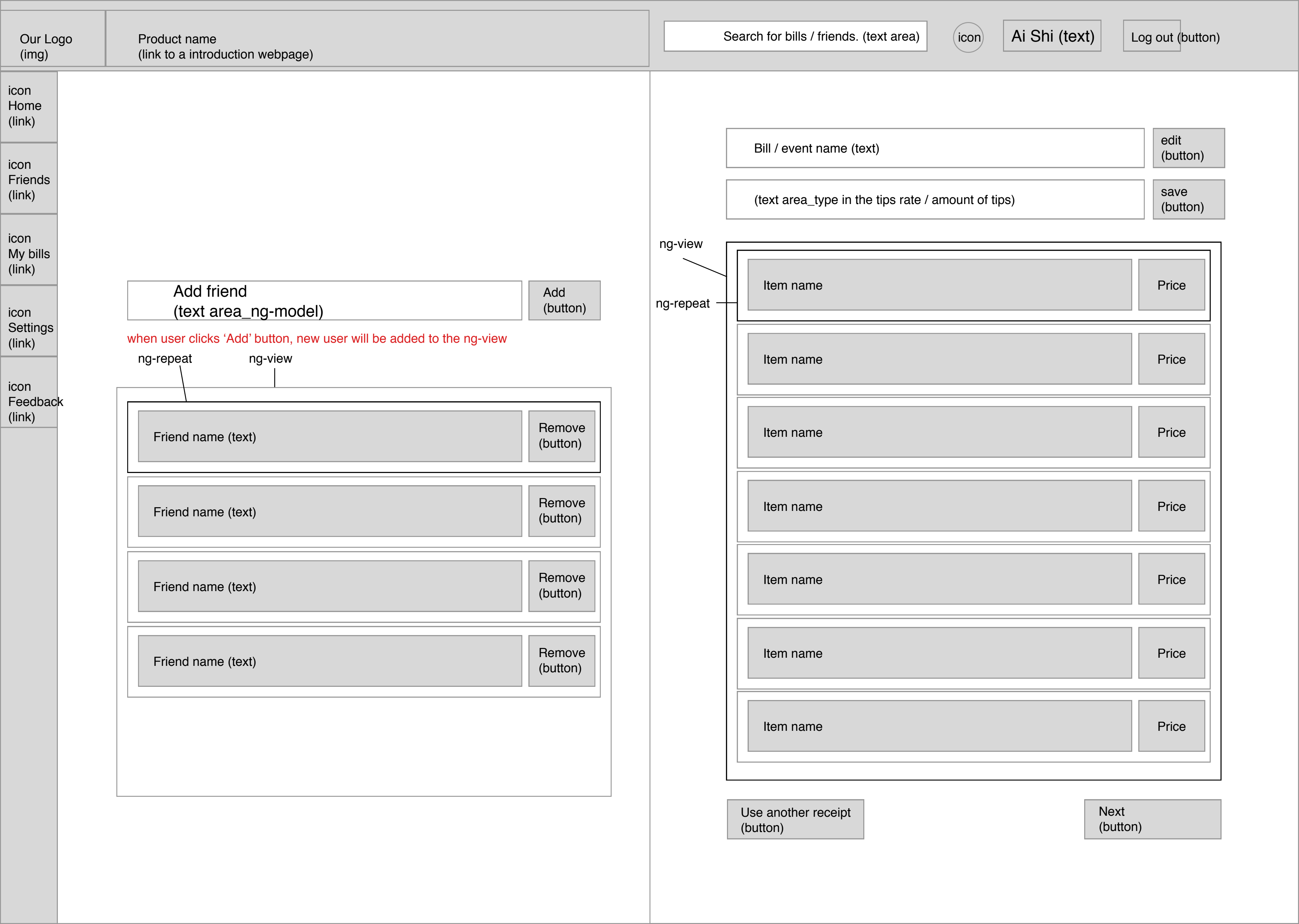
Use the toolbar Styled Text icon to add styled text layers from the predefined library to your document.

To update text layers that are using a shared text style, simply click the sync arrows that appear to the right of the style's name in the Inspector. To reset unsynced changes, hold down the Option key and click on the reset arrow that appears in its place.









icon
Home
(link)

icon
Friends
(link)

icon
My bills
(link)

icon
Settings
(link)

icon
Feedback
(link)

Friend name (text)

total: \$ 10.15

tip: \$ 0.15

Item name

10.00

Item name

Price

Item name

Price

Item name

Price

Item name

Price

Item name

Price

Item name

Price

Friend name (text)

total: \$ 20.30

tip: \$ 0.30

Item name

Price

Item name

5.00

Item name

15.00

Item name

Price

Item name

Price

Item name

Price

Item name

Price

Friend name (text)

total: \$ 15.22

tip: \$ 0.22

Item name

Price

Item name

Price

Item name

Price

Item name

Price

Item name

15.00

Item name

Price

Item name

Price

Sketch Wireframing Kit – v1.2 – Forms

This is a collection of symbols for quickly mocking up web applications, created by your friends at Bohemian Coding and released under the MIT license.

Form Elements	Form Elements (Disabled)	Form Elements with Focus	Validation Errors
<div>Text area content</div>	<div>Text area content (Disabled)</div>	<div>Text area content</div>	<div>Text area content</div>
<div>Input value</div>	<div>Input value (Disabled)</div>	<div>Input Value</div>	<div>Input Value</div>
<div>Placeholder</div>	<div>Input value (Disabled)</div>		
<div>Select Option</div>	<div>Select Option</div>		
<div><div><input checked="" type="radio"/> Radio Label</div><div><input type="radio"/> Radio Label</div><div><input type="radio"/> Radio Label</div></div>	<div><div><input type="radio"/> Radio Label</div><div><input type="radio"/> Radio Label</div><div><input type="radio"/> Radio Label</div></div>		
<div><div><input checked="" type="checkbox"/> Checkbox Label</div><div><input type="checkbox"/> Checkbox Label</div><div><input type="checkbox"/> Checkbox Label</div></div>	<div><div><input checked="" type="checkbox"/> Checkbox Label</div><div><input type="checkbox"/> Checkbox Label</div><div><input type="checkbox"/> Checkbox Label</div></div>		
<div><div>OK</div><div>Cancel</div></div>	<div><div>Button Label</div><div>Cancel</div></div>		

Sketch Wireframing Kit – v1.2 – Typography

This is a collection of symbols for quickly mocking up web applications, created by your friends at Bohemian Coding and released under the MIT license.

h1 – This is a main title

h2 – This is a subtitle

h3 – This is a section title

h4 – This is a section subtitle

This an introduction text. It has a fixed size, and a custom line height, so you can experiment with it. Lorem ipsum dolor sit amet, consectetur adipiscing elit. Cras dapibus vulputate diam eu pretium.

Lorem ipsum dolor sit amet, consectetur adipiscing elit. Cras dapibus vulputate diam eu pretium. Mauris elit orci, ultricies id fermentum vel, porta et eros. Vestibulum condimentum lectus in convallis feugiat. Sed vulputate fringilla felis. Aliquam ut arcu et dui feugiat scelerisque eu quis diam. Mauris placerat congue dui sit amet blandit. Phasellus condimentum libero vel velit auctor, sit amet tincidunt velit varius.

Mauris lacinia porta faucibus. Fusce eu est ac eros vulputate mollis in ac felis. Aenean commodo scelerisque mi sed imperdiet. Donec at hendrerit nisi, eget vestibulum nisi. Sed sit amet magna luctus, facilisis erat quis, sagittis ligula. Aenean dignissim velit quis leo consequat ultricies. Proin quis pretium justo. Vestibulum at eros nisl. Fusce lobortis erat ante, eu cursus sapien molestie at. Pellentesque placerat ante diam, et euismod lacus dictum vel. Phasellus vitae sollicitudin mi.

In pulvinar eleifend convallis. Suspendisse elit erat, venenatis eget ullamcorper ut, laoreet iaculis nisl. Sed porta, felis id rhoncus aliquet, quam ipsum pellentesque metus, in sodales quam nunc vitae risus. Quisque in venenatis massa. Phasellus neque risus, ornare quis nisl ultricies, ullamcorper consectetur orci. Suspendisse rhoncus orci odio, id faucibus ipsum tincidunt nec. Ut eget ante sit amet justo volutpat convallis vitae et augue. Phasellus sagittis cursus fermentum.

Typography is the craft of endowing human language with a durable visual form.
— *Robert Bringhurst*

Lorem ipsum dolor sit amet, consectetur adipiscing elit. Cras dapibus vulputate diam eu pretium. Mauris elit orci, ultricies id fermentum vel, porta et eros. Vestibulum condimentum lectus in convallis feugiat. Sed vulputate fringilla felis. Aliquam ut arcu et dui feugiat scelerisque eu quis diam. Mauris placerat congue dui sit amet blandit. Phasellus condimentum libero vel velit auctor, sit amet tincidunt velit varius.

Mauris lacinia porta faucibus. Fusce eu est ac eros vulputate mollis in ac felis. Aenean commodo scelerisque mi sed imperdiet. Donec at hendrerit nisi, eget vestibulum nisi. Sed sit amet magna luctus, facilisis erat quis, sagittis ligula. Aenean dignissim velit quis leo consequat ultricies. Proin quis pretium justo. Vestibulum at eros nisl. Fusce lobortis erat ante, eu cursus sapien molestie at. Pellentesque placerat ante diam, et euismod lacus dictum vel. Phasellus vitae sollicitudin mi.

In pulvinar eleifend convallis. Suspendisse elit erat, venenatis eget ullamcorper ut, laoreet iaculis nisl. Sed porta, felis id rhoncus aliquet, quam ipsum pellentesque metus, in sodales quam nunc vitae risus. Quisque in venenatis massa. Phasellus neque risus, ornare quis nisl ultricies, ullamcorper consectetur orci. Suspendisse rhoncus orci odio, id faucibus ipsum tincidunt nec. Ut eget ante sit amet justo volutpat convallis vitae et augue. Phasellus sagittis cursus fermentum. Curabitur tincidunt leo at convallis sodales. Proin posuere tempus iaculis. Cras non risus hendrerit, tempor diam in, congue nulla. Proin eu erat varius, luctus mauris sed, fermentum sem. Donec non sollicitudin diam, vel viverra tortor. Cum sociis natoque penatibus et magnis dis parturient montes, nascetur ridiculus mus. Sed ultricies porta orci, nec consectetur ipsum facilisis in.

Sed a consequat lacus. Sed quis tincidunt nisl. Pellentesque vehicula libero sit amet sem aliquam adipiscing. Praesent commodo faucibus vulputate. Aliquam aliquam dictum arcu id interdum. Aenean non mauris turpis. Vestibulum at mauris quis felis tempor dictum. Nullam iaculis metus at ullamcorper volutpat. Donec nec justo ac erat mattis pulvinar. In luctus non ligula id elementum. Cras viverra sit amet risus eget feugiat. Fusce pulvinar risus sit amet gravida lobortis. Praesent metus eros, vestibulum sed bibendum eu, pharetra et lorem. Sed eu nisl et nisi mollis semper.

