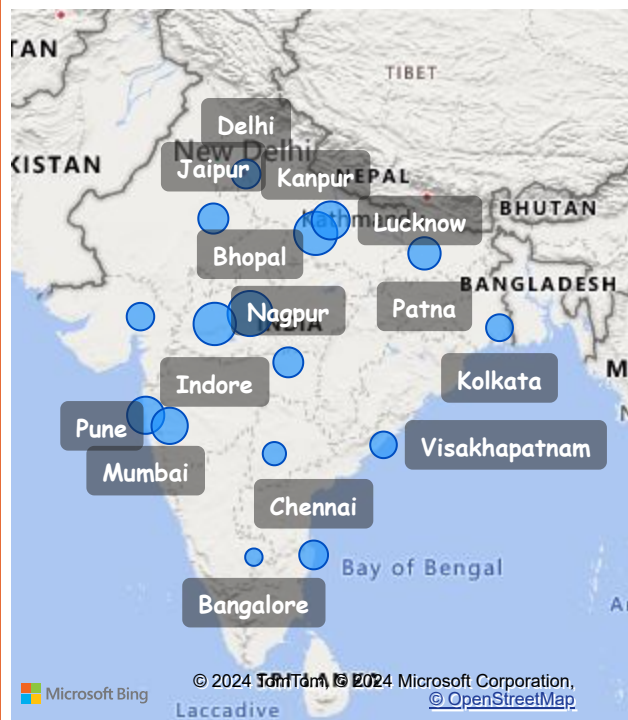


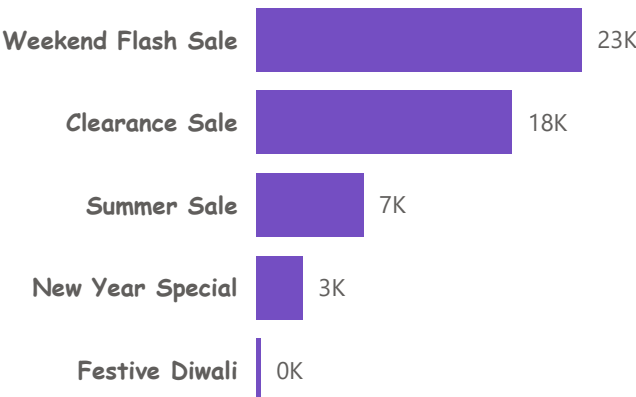
Sales by City



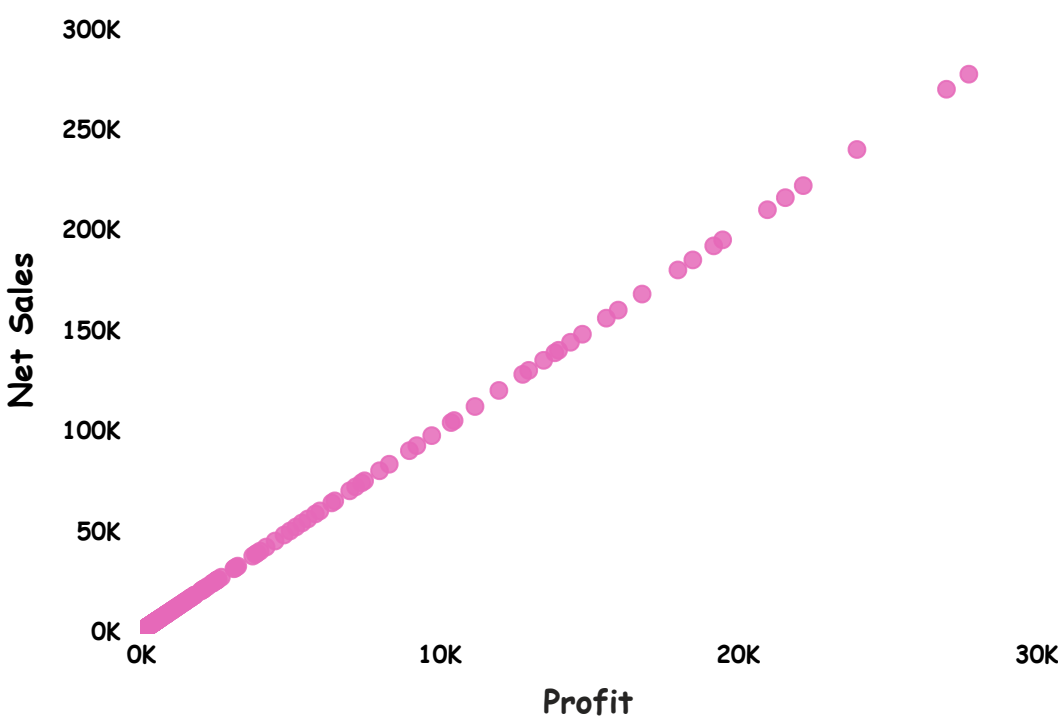
3510

Number of Orders

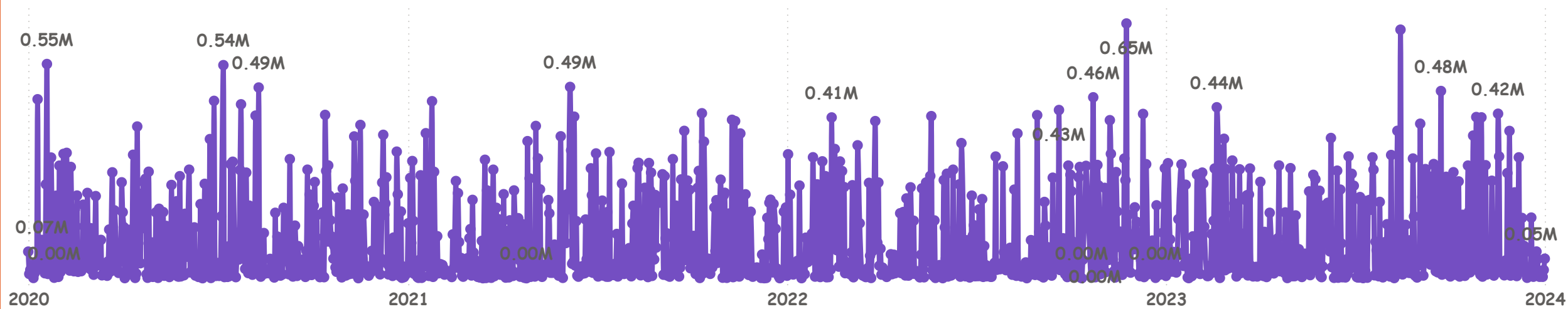
Average Discount by Promotion Categories



Profit V/S Net Sales



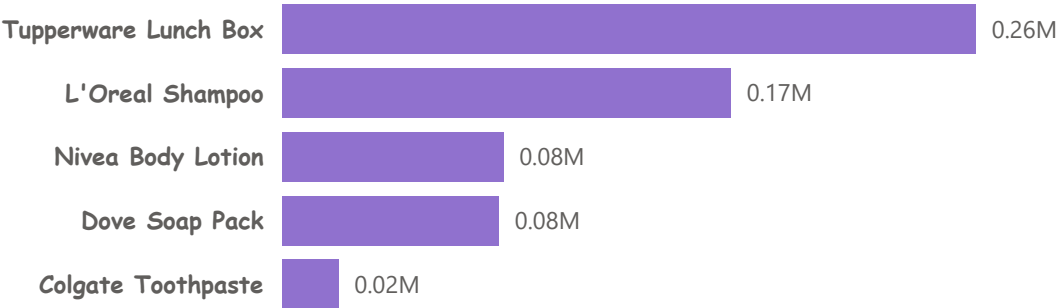
Sales Trends by Period



Top 5 products by Sales




Bottom 5 products by Sales



Top 5 products by Quantity



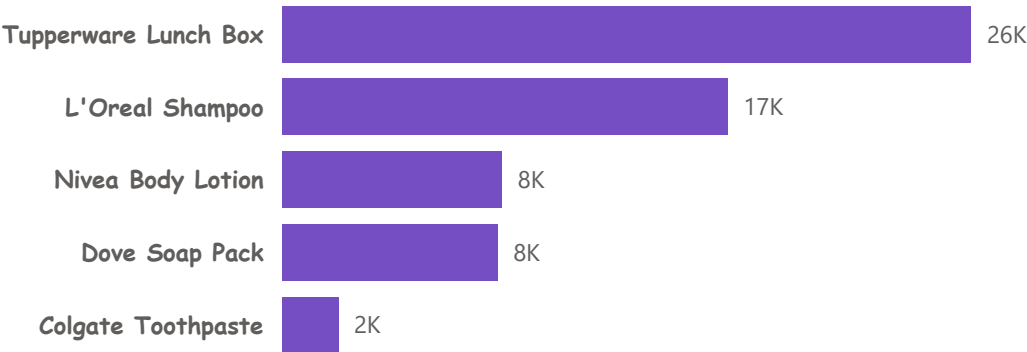
Bottom 5 products by Quantity

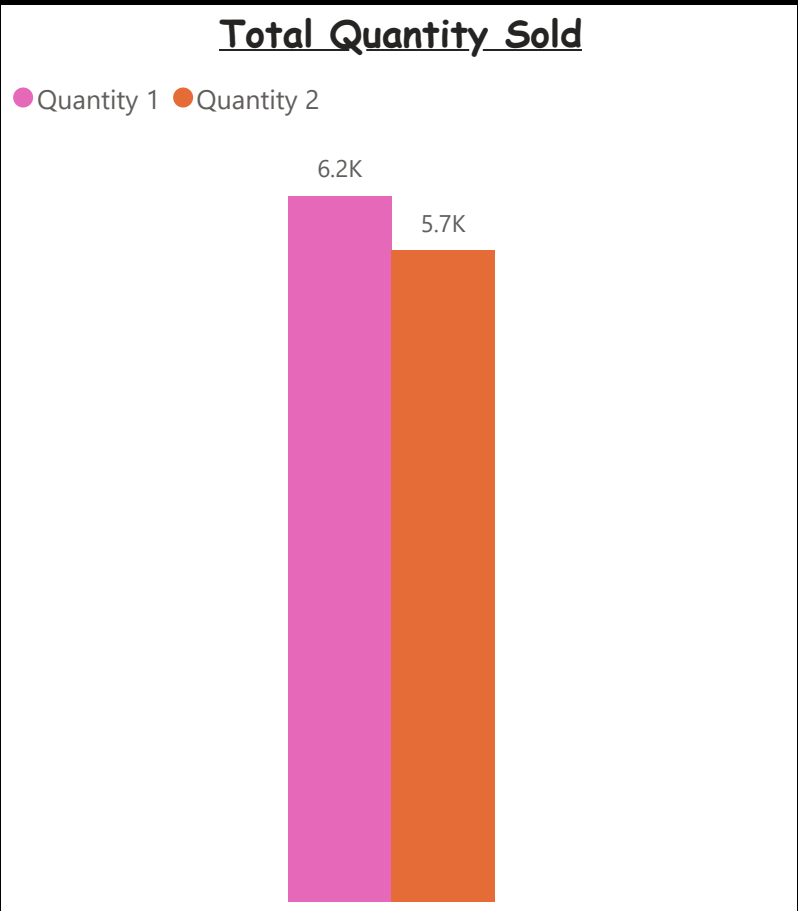
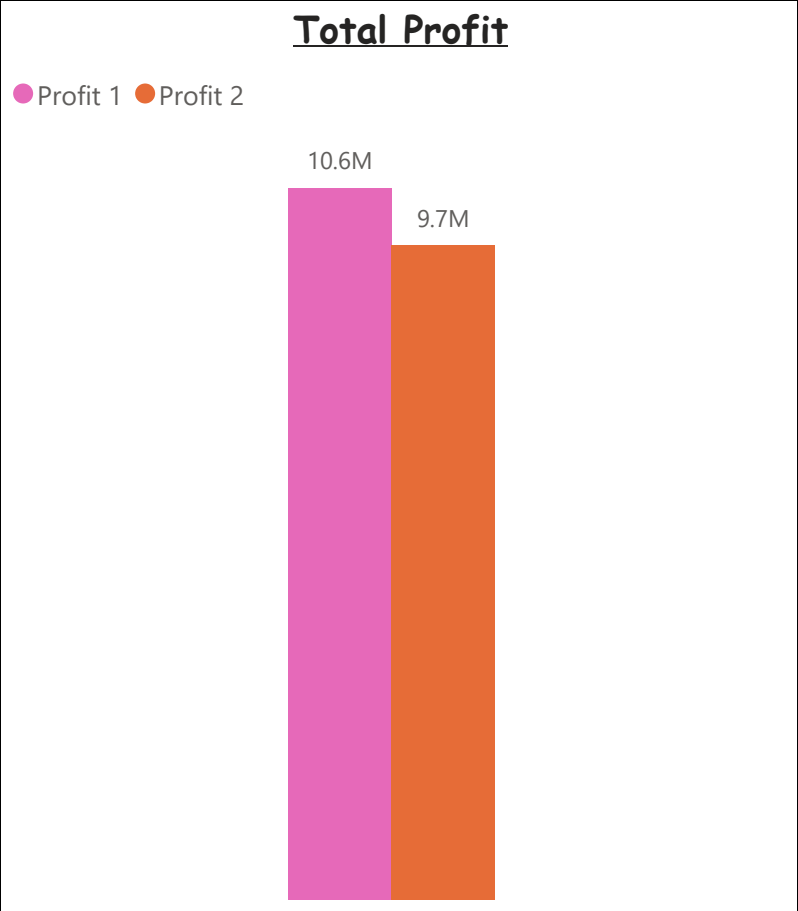
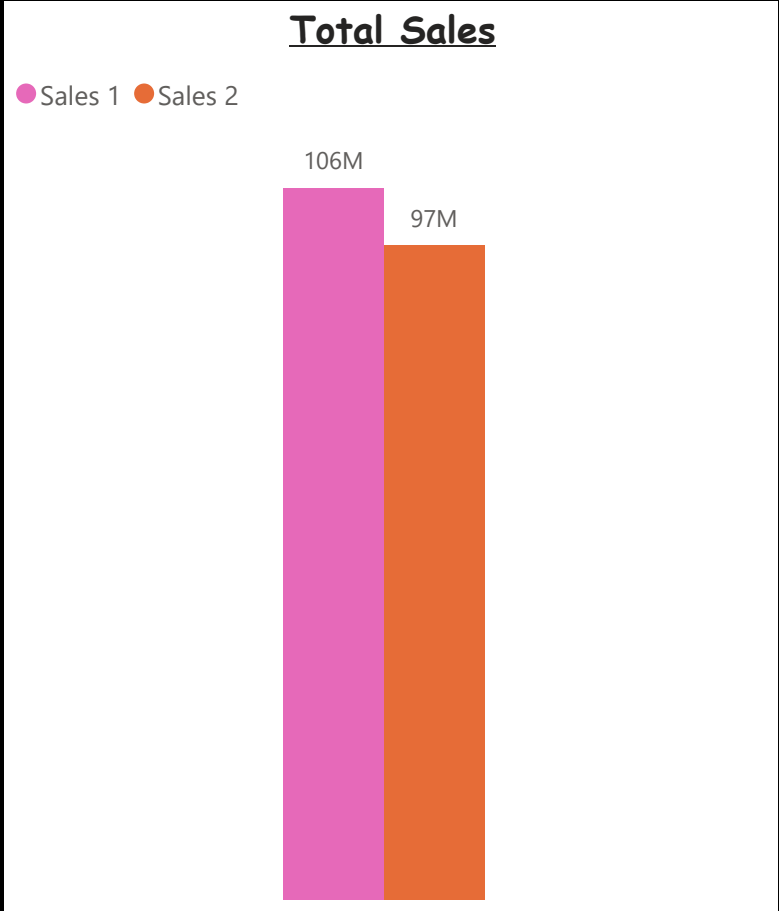



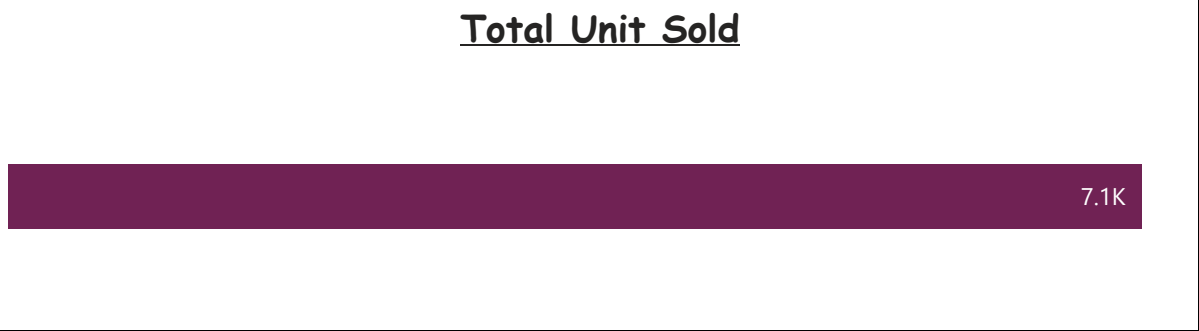


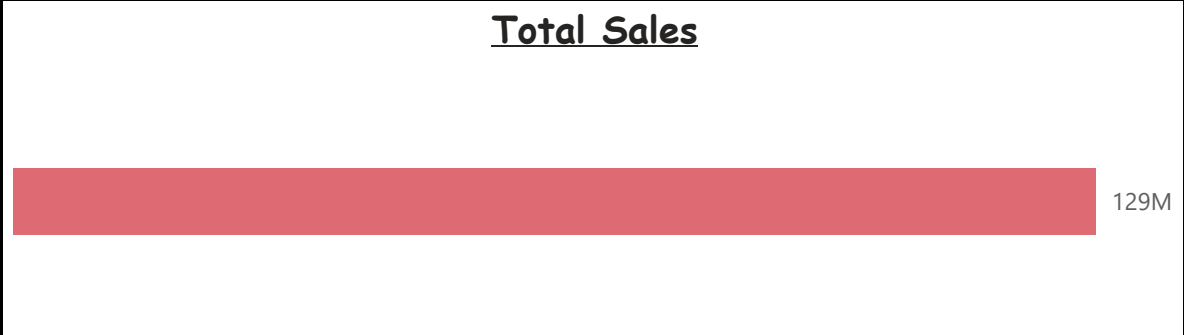
Top 5 products by Profit



Bottom 5 products by Profit







Date

01-01-202001-01-2024

Customer Name

All

Product Name

All

Promotion Name

All

CustomerID	Order ID	Product ID	PromotionID	Date (dd/mm/yyyy)	Discount	Discount Percentage	Net Sales	Price Per Unit	Profit	Total Sales	Units Sold
24	1012	P004	0	01 January 2020	0.00	0	64,999.00	64999	6,499.90	64999	1
7	1655	P011	0	01 January 2020	0.00	0	2,998.00	1499	299.80	2998	2
40	3066	P026	0	02 January 2020	0.00	0	10,998.00	5499	1,099.80	10998	2
31	2059	P008	0	03 January 2020	0.00	0	16,497.00	5499	1,649.70	16497	3
33	2584	P014	0	03 January 2020	0.00	0	4,999.00	4999	499.90	4999	1
34	70	P023	0	04 January 2020	0.00	0	2,998.00	1499	299.80	2998	2
5	534	P018	0	04 January 2020	0.00	0	6,897.00	2299	689.70	6897	3
15	241	P027	0	06 January 2020	0.00	0	699.00	699	69.90	699	1
28	758	P008	0	07 January 2020	0.00	0	5,499.00	5499	549.90	5499	1
34	3304	P007	0	07 January 2020	0.00	0	6,999.00	6999	699.90	6999	1
19	808	P013	0	08 January 2020	0.00	0	31,998.00	15999	3,199.80	31998	2
42	992	P024	0	08 January 2020	0.00	0	8,397.00	2799	839.70	8397	3
10	3068	P006	0	09 January 2020	0.00	0	22,497.00	7499	2,249.70	22497	3
11	1251	P024	0	09 January 2020	0.00	0	2,799.00	2799	279.90	2799	1
2	596	P003	0	10 January 2020	0.00	0	1,79,998.00	89999	17,999.80	179998	2
46	799	P005	0	10 January 2020	0.00	0	2,77,497.00	92499	27,749.70	277497	3
34	612	P012	0	11 January 2020	0.00	0	2,999.00	2999	299.90	2999	1
45	2683	P018	0	11 January 2020	0.00	0	4,598.00	2299	459.80	4598	2