

Total Gross Sales

28.45bn

Total Revenue

27.00bn

Total Number of Transaction

7340

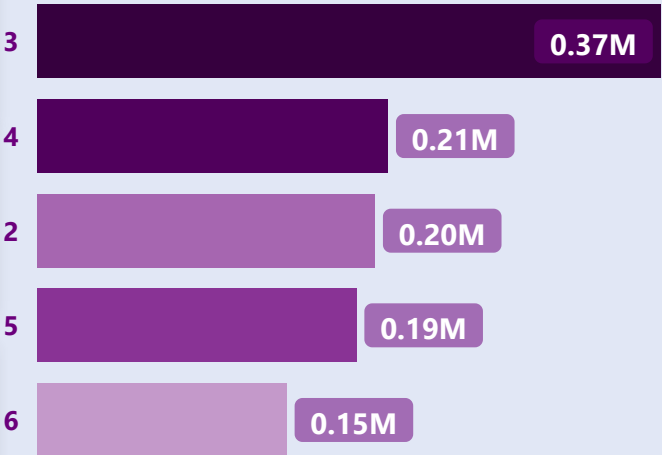
Total Profit

17.66bn

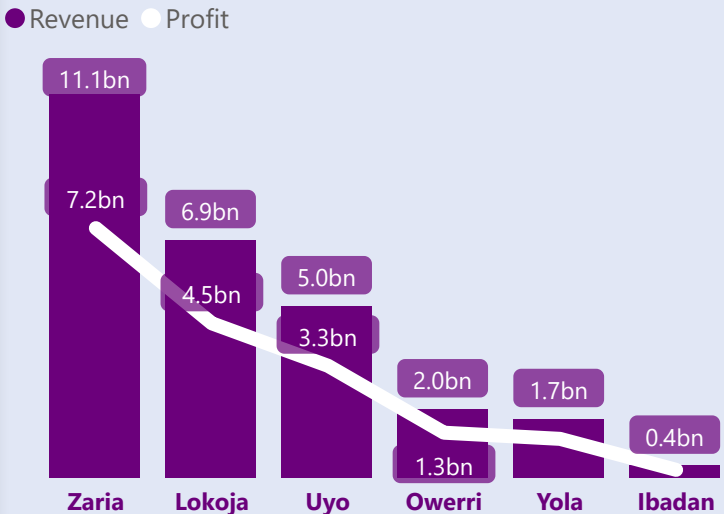
Top 15 products by revenue and their trans freq.

Product_Name	Sum of Profit	Transaction of Freq.
hydromorphone	5.57bn	1081
glycopyrrolate	2.86bn	342
flunixin	2.41bn	571
doxycycline	0.89bn	176
fipronil	0.81bn	298
Plavix	0.63bn	117
ProAirHFA	0.51bn	121
cephalexin	0.33bn	43
alprazolam	0.30bn	100
Singulair	0.29bn	63
cimetidine	0.24bn	42
chloramphenicol	0.22bn	65
cypheptadine	0.19bn	84
methimazole	0.18bn	32
buprenorphine	0.12bn	237

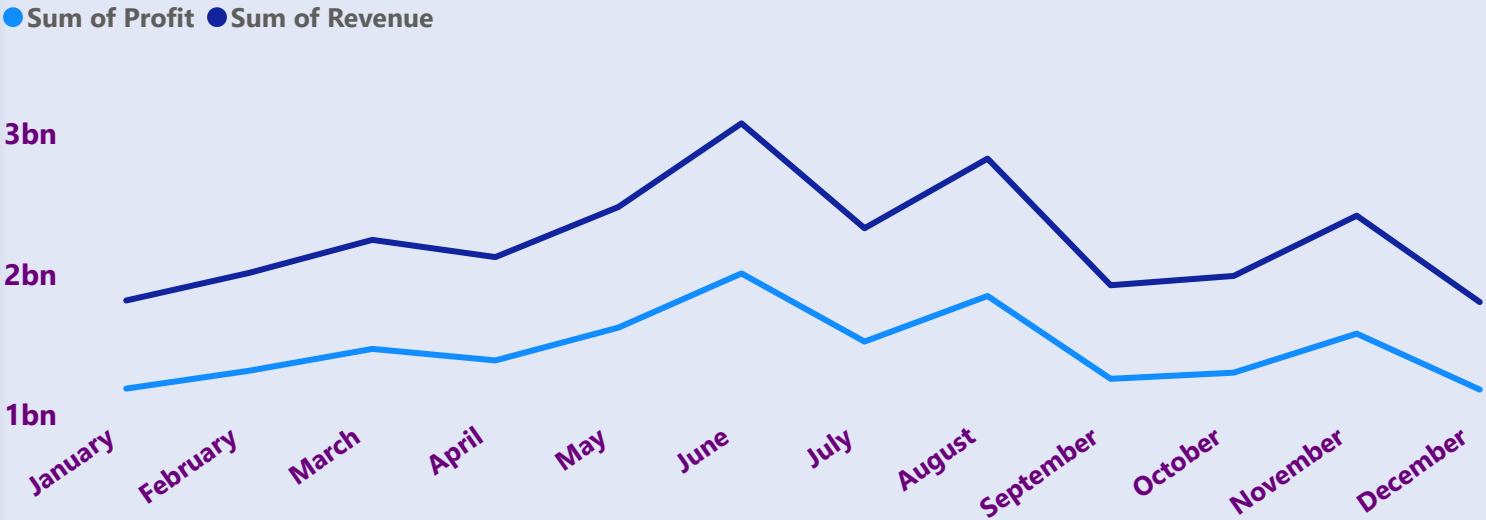
Top 5 Location by Quantity Supplied



Revenue and profit generated per state



Profit and Revenue generated by Month



PRODUCT ANALYSIS

Manufacturing cost

8.42bn

Number of returned product

124

Number of Products

128


Total Quantity Supply

1.23M

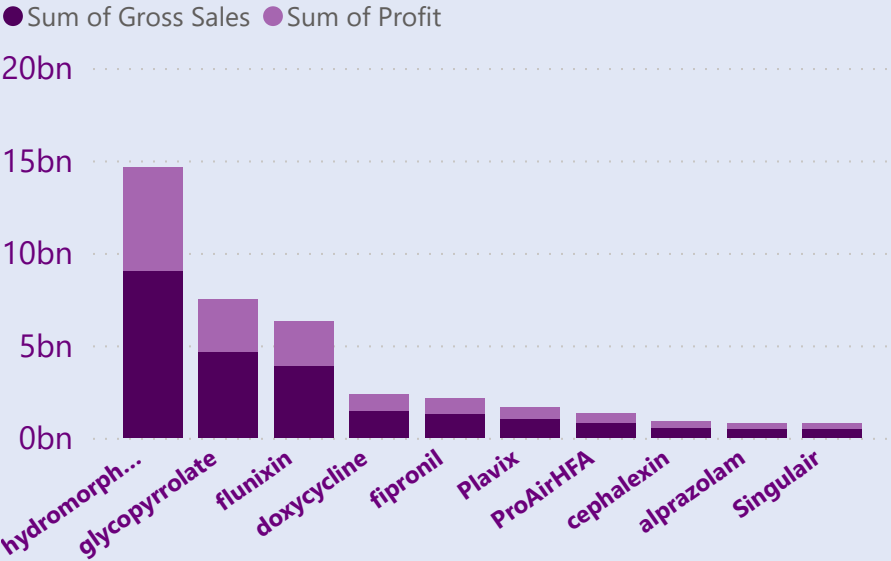
Least 5 selling products

Product_Name	Quantity supply
Seroquel	85
levetiracetam	71
Crestor	57
Lexapro	21
meloxicam	3

Product Category by Revenue



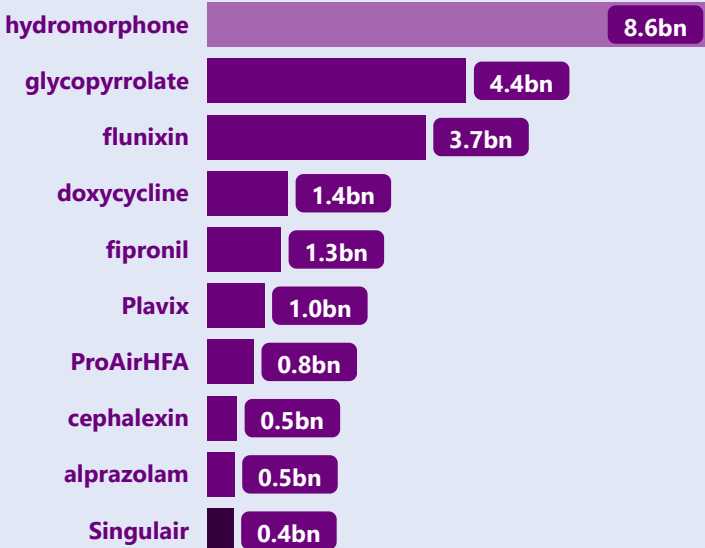
Top 10 Products by Gross Sales



Top 10 returned product

Product_Name	Returned
fipronil	4
ProAirHFA	4
doxycycline	5
levamisole	5
medetomidine	5
flumazenil	6
glycopyrrolate	6
amlodipine	8
furosemide	8
flunixin	13
hydromorphone	16

Top 10 Products by Revenue



STORE ANALYSIS

Number of Stores

6

Number of Store State

6

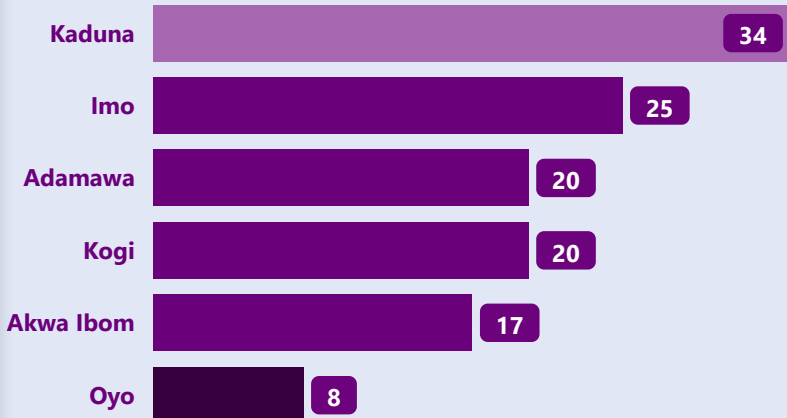
Top 10 selling products and their stores

Store code	Product_Name	Quantity supply
3	hydromorphone	180569
6	flunixin	96703
4	furosemide	89463
2	glycopyrrolate	61955
5	amlodipine	60480
1	levamisole	55834
3	fipronil	51068
1	clindamycin	45041
2	imidacloprid/moxidectin	45023
3	buprenorphine	39360

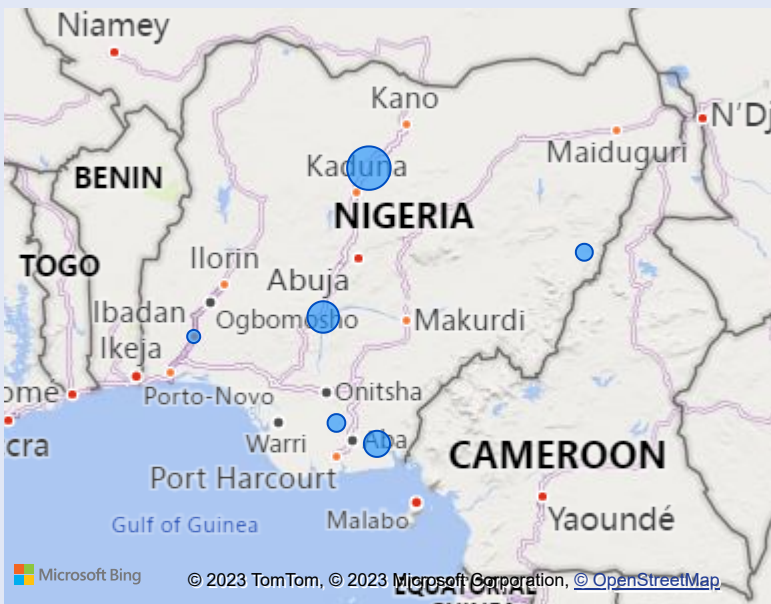
Stores with least 6 selling products

Store code	Product_Name	Quantity supply
2	Vytorin	94
1	Seroquel	85
6	levetiracetam	71
3	Crestor	57
4	Lexapro	21
6	meloxicam	3

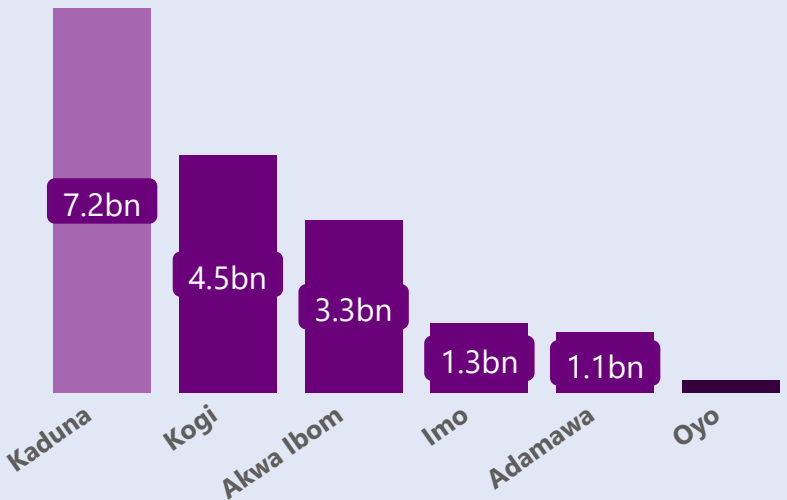
Top 5 states with the highest number of returns



Store Location by profit



Total Profit per State



CUSTOMER ANALYSIS

Number of Customer

182

Total Number of Transaction

7340

Number of customers state

26

Year

2019

2021

2020

2022

Top 10 customer by Quantity supply

Customers_Name	Sum of Quantity_Supplied
Agroparks Incorporation	9669
Round Seeds Fresh Produce	9567
Blueberry Hills Produce Co	9394
Black Gold Farms	9337
East Valley Farms	9298
Nature Agri Farms	9215
Big Bee Farms	9029
Rural Farming	8962
Growers Alliance	8947
Reaping Riches Ltd	8890

10 customer with least revenue

Joes Grown and H...	87M
Honeybee Enterpri...	87M
Roll up Field	84M
Sunlight Products ...	82M
Ample Crops	82M
Greenfields Fresh ...	81M
Fruits of the Loom	64M
Ranchlands & Hab...	64M
Natural Harvest O...	63M
AmberLand Enterp...	61M

Top 10 customer by Revenue

Nature Agri Farms	258.37M
East Valley Farms	240.08M
Blueberry Hills Prod...	237.79M
Yard Farmers Market	234.42M
Agritopia Farms	231.56M
Round Seeds Fresh ...	228.75M
AgTech Industries	227.43M
Big Gums Tree Farms	220.38M
Market Fresh Inc	219.49M
Grow-N-Know	217.93M

Top 10 states by Transaction

State	Sum of Quantity_Supplied
OSUN	55597
PLATEAU	54630
RIVERS	49243
IMO	48925
EBONYI	48800
FCT	48675
EKITI	48664
AKWA IBOM	48233
ENUGU	48206
EDO	48165

Top 7 customer by Revenue

Nature Agri Farms	258.37M
East Valley Farms	240.08M
Blueberry Hills Pr...	237.79M
Yard Farmers Market	234.42M
Agritopia Farms	231.56M
Round Seeds Fres...	228.75M
AgTech Industries	227.43M