

ROAD ACCIDENT ANALYSIS

ACCIDENT BY RURAL AND URBAN AREA



Agricultural vehicle	733	1011
Count of accide...	Sum of number_of...	
Bus	9362	12590
Count of accide...	Sum of number_of...	
Car	241583	328306
Count of accide...	Sum of number_of...	
Goods	24329	32886
Count of accide...	Sum of number_of...	
Motorcycle	24669	33141
Count of accide...	Sum of number_of...	
Other	2529	3349
Count of accide...	Sum of number_of...	

CYACCIDENT
142K

CYCASUALITIES
193K

PYACCIDENT
161K

accident_severity

All

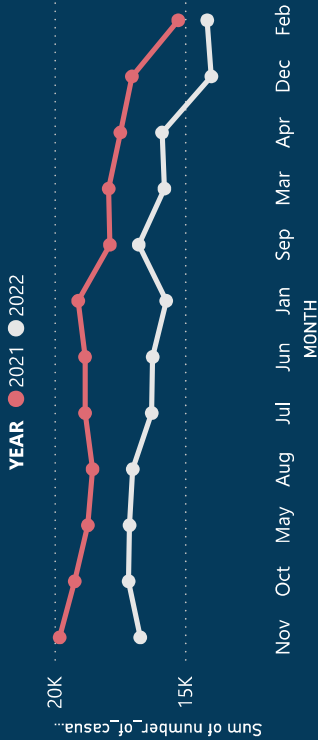
road_type

Multiple selections

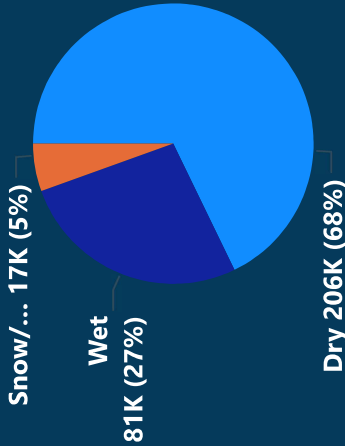
ACCIDENT BY LIGHTING CONDITION



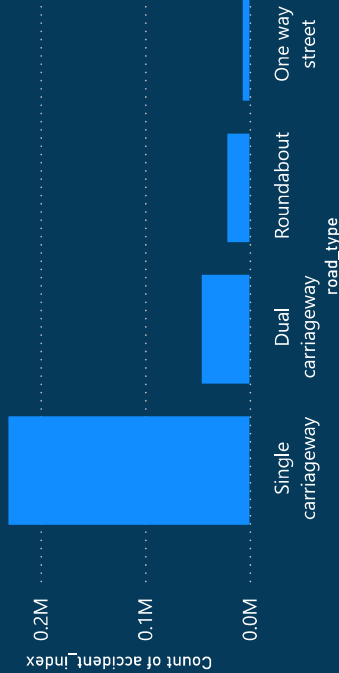
Sum of number_of_casualties by MONTH and YEAR

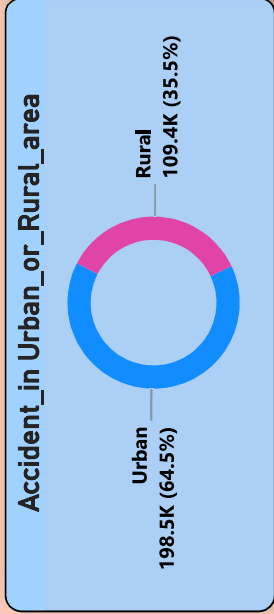


ACCIDENT BY ROAD_SURFACE



Count of accident_index by road_type





accident_severity

All

speed_limit

All

PYACCIDENT
163.6K

PYCASUALITIES
222.1K

CYACCIDENT
111.1K

Road Accident Analysis

Most accident Vehicle		
Car	245337	333485
Count of accident_i... Sum of number_of_ca...		
Motorcycle	25066	33672
Count of accident_i... Sum of number_of_ca...		
Goods	24729	33472
Count of accident_i... Sum of number_of_ca...		
Bus	9507	12798
Count of accident_i... Sum of number_of_ca...		
Other	2585	3424
Count of accident_i... Sum of number_of_ca...		
Agricultural vehicle	749	1032

