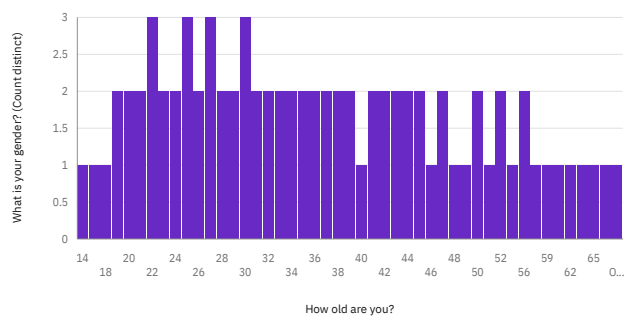


A STORY

FINANCIAL INDEPENDENCE BY AVERAGE AGE AND GENDER

This column demonstrates about financial independent of a person by his /her age

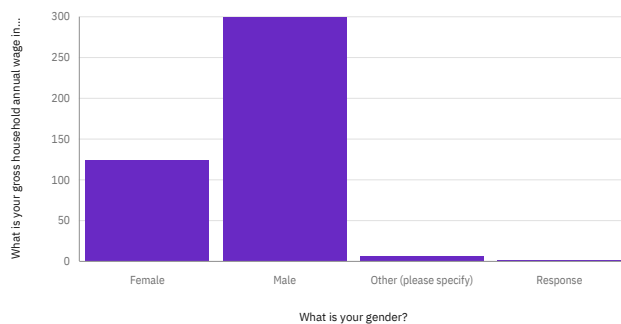
What is your gender? by How old are you?



AVERAGE WAGE BY GENDER

This slide tells About a p average
by gender

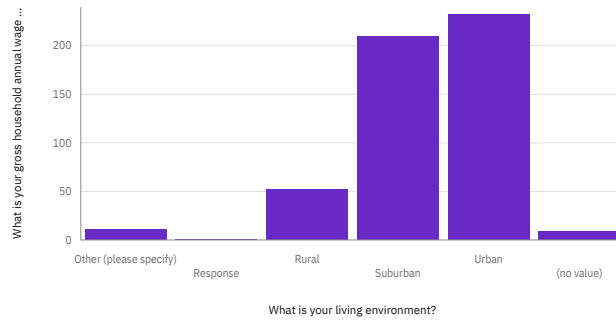
What is your gross household annual wage income (including bonuses and commissions)? by What is your gender?



WAGE BY LIVING ENVIRONMENT

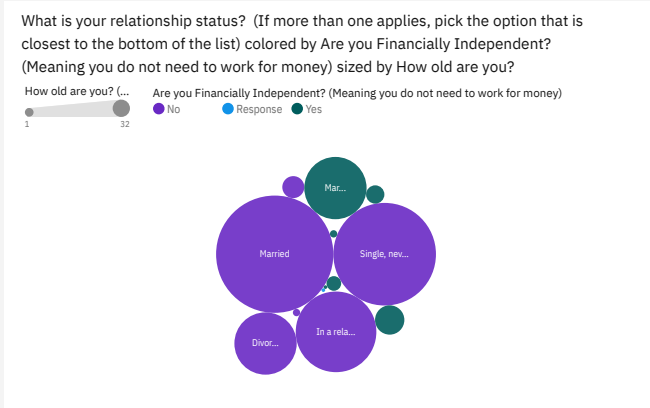
This column chart explains about wage by living environment

What is your gross household annual wage income (including bonuses and commissions)? by What is your living environment?



FINANCIAL INDEPENDENCE BY RELATIONSHIP STATUS

This bubble chart demonstrates about financial Independence by relationship status



TOP 10 COUNTRIES BY ANNUAL SIDE GIG INCOME

This word cloud deals with top 10 countries by annual side gig income

In what country do you live? sized by What is your gross household annual rental property / real estate income?

What is your gross...
0 0.7

United States of America

Canada
United Kingdom of Great Britain and Northern Ireland
Australia
Germany
France
Netherlands
Sweden
Denmark
Belgium
Poland
Italy
Spain
Portugal
Greece
Ireland
Austria
Switzerland
Czech Republic
Slovakia
Hungary
Croatia
Slovenia
Lithuania
Latvia
Estonia
Finland
Norway
Denmark
Sweden
Netherlands
Belgium
France
Germany
United Kingdom of Great Britain and Northern Ireland
Canada
Australia
Poland
Italy
Spain
Portugal
Greece
Ireland
Austria
Switzerland
Czech Republic
Slovakia
Hungary
Croatia
Slovenia
Lithuania
Latvia
Estonia
Finland
Norway

TOP 10 COUNTRIES BY ANNUAL INVESTMENT INCOME


This word could tell about top 10 countries by annual investment income

In what country do you live? sized by What is your gross household annual investment income across all investment accounts?

What is your gross...

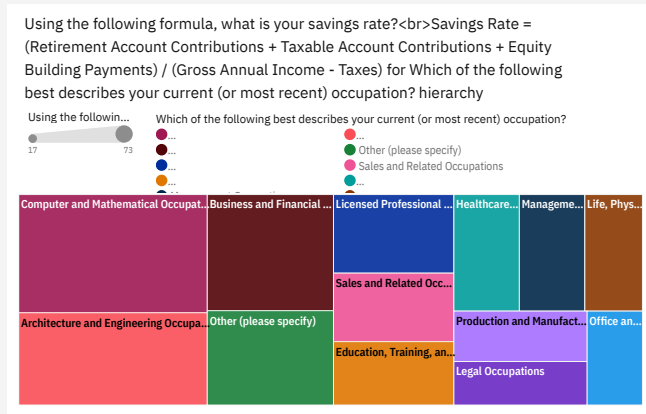


United States of America



TOP PAYING OCCUPATIONS

This slide tells about top paying occupations



TOP 10 COUNTRIES BY ANNUAL WAGES

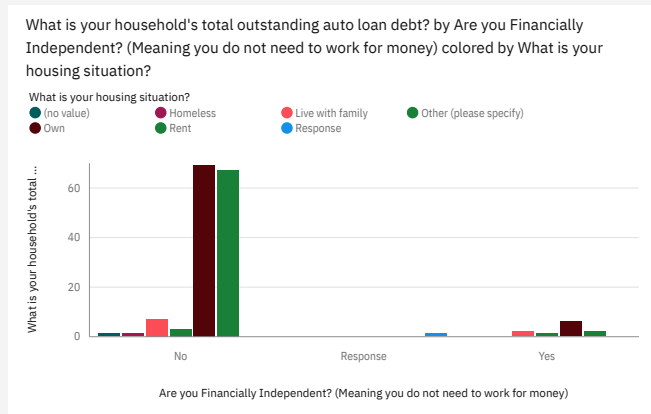
This slide deals about top 10 countries by annual wages

In what country do you live? and Using the following formula, what is your savings rate?
Savings Rate = (Retirement Account Contributions + Taxable Account Contributions + Equity Building Payments) / (Gross Annual Income - Taxes)

In what country do you live?	Using the following formula, what is your savings rate...
Australia	30
	33
	35
	40
	45
	50
	54
	55
	56
	60

FINANCIAL INDEPENDENCE BY LOAN DEBT& HOUSING SITUATION

This slide tells about financial independence by loan debt & housing situation



THE END

THANK YOU