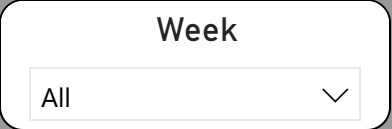
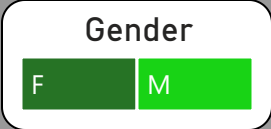


Credit Card Transaction Report



Total Revenue

56.52M

Amount

46M

Intrest Earned

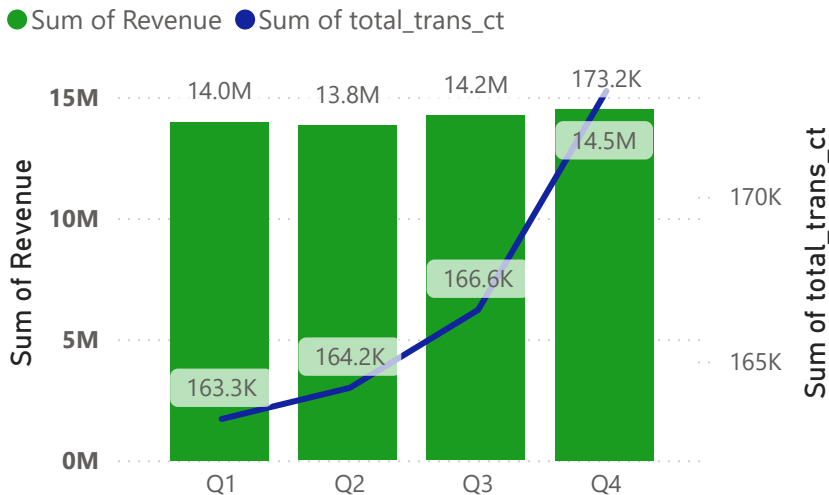
7.98M

Count


667K

card_category	Sum of Revenue	Sum of total_trans_amt	Sum of interest_earned
Blue	4,71,88,611.62	37840749	66,14,172.62
Silver	56,59,108.98	4647596	8,21,922.98
Gold	25,33,682.16	2091362	3,84,755.16
Platinum	11,35,608.05	953314	1,61,629.05
Total	5,65,17,010.81	45533021	79,82,479.81

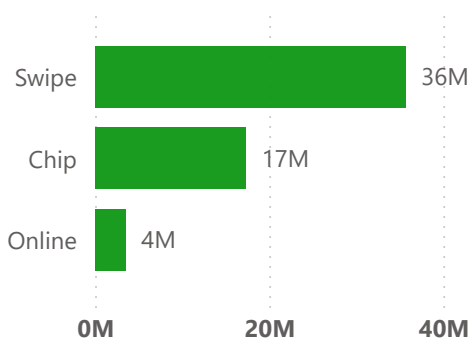
Revenue and Total Transactions by Quarter



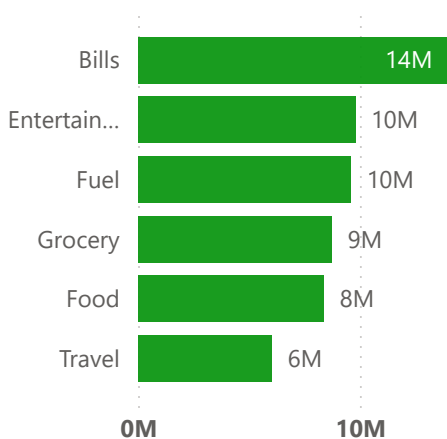
Card Category



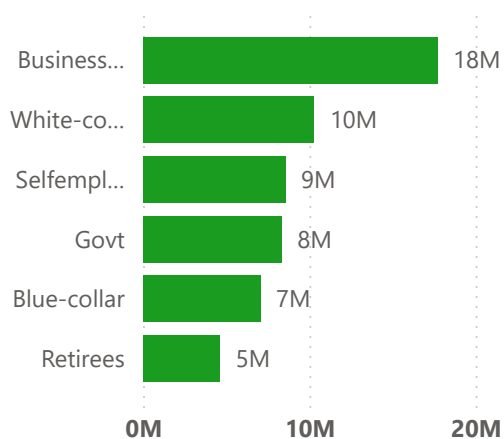
Revenue by Use Type



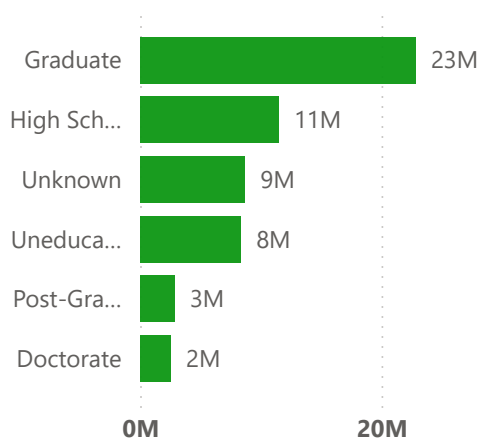
Revenue by Expenditure type



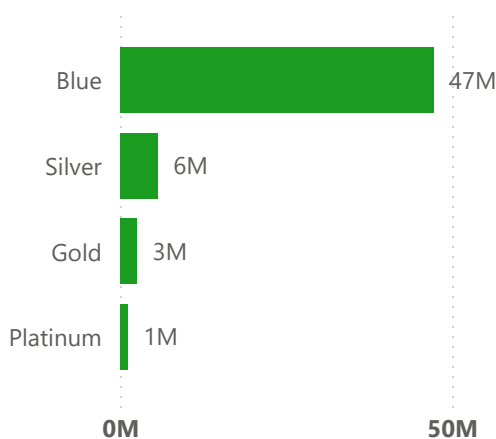
Revenue by Job



Revenue by Education Level



Revenue by Card Type



Credit Card Customer Report

Q4

Q3

Q2

Q1

Gender

F

M

Week

All

Total Revenue

56.52M

Income

588M

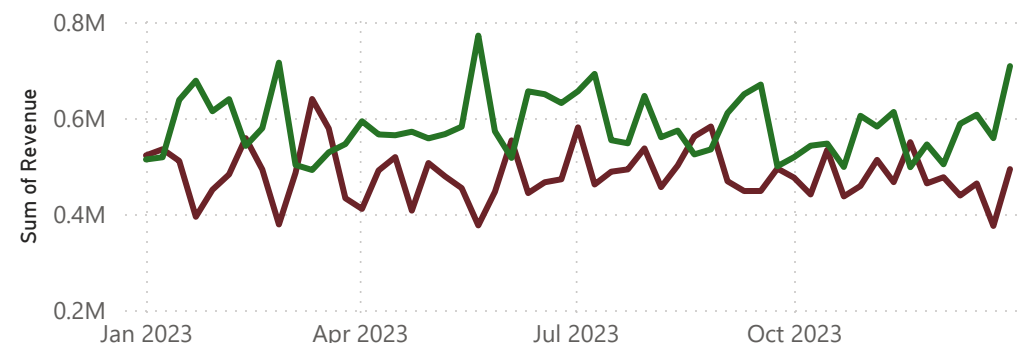
Intrest Earned

7.98M

CSS

3.19

Sum of Revenue by Year, Month, Day and gender



customer_job

Sum of Revenue

gender

Businessman	90,25,490.74	F
Businessman	86,71,981.27	M
White-collar	72,39,229.07	M
Govt	54,38,686.51	M
Selfemployed	54,29,244.91	F
Blue-collar	38,83,645.17	M
Blue-collar	31,56,961.25	F
Selfemployed	31,13,581.49	M
White-collar	30,43,894.85	F
Govt	28,96,847.33	F
Retirees	25,82,610.15	M
Retirees	20,34,838.07	F

Total

5,65,17,010.81

Card Category

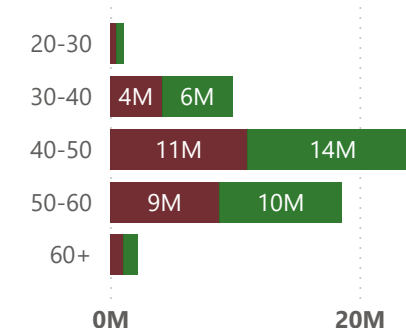
Gold

Silver

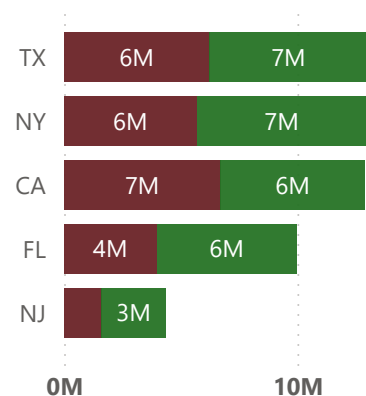
Blue

Platinum

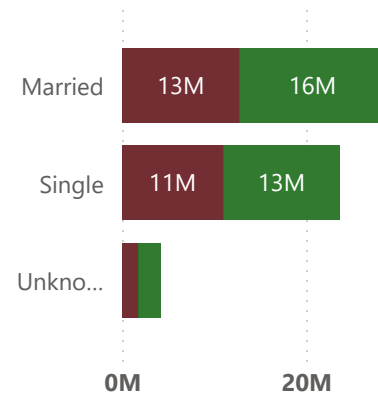
Revenue by Age Group



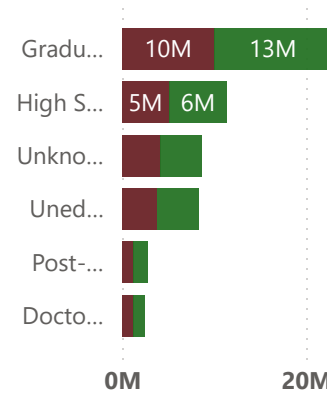
Revenue by Top 5 States



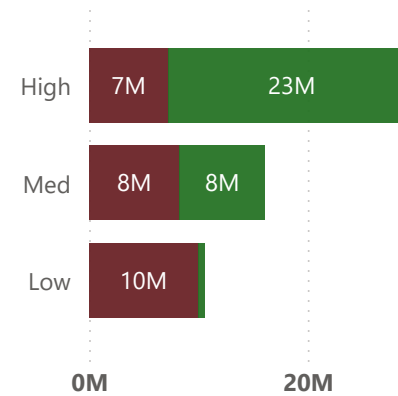
Revenue by Marital Status



Revenue by Education



Revenue by Income Group



Revenue by no. of Dependents

