



blinkit

India's last minute app

FILTER PANNEL

Outlet Type

- ☐ Grocery Store
- ☐ Supermarket Type1
- ☐ Supermarket Type2
- ☐ Supermarket Type3

Outlet Size

- ☐ High
- ☐ Medium
- ☐ Small

Item Fat Content

- ☐ Low Fat
- ☐ Regular

1.20M

Total Sales




140.99

Average Sales



9K

No of item



3.92

Average Rating



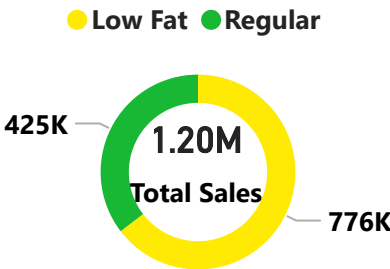
Average Rating

Total Sales

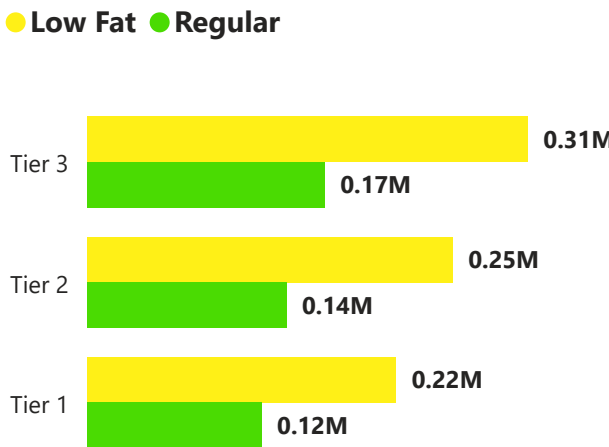
No of item

Average Sales

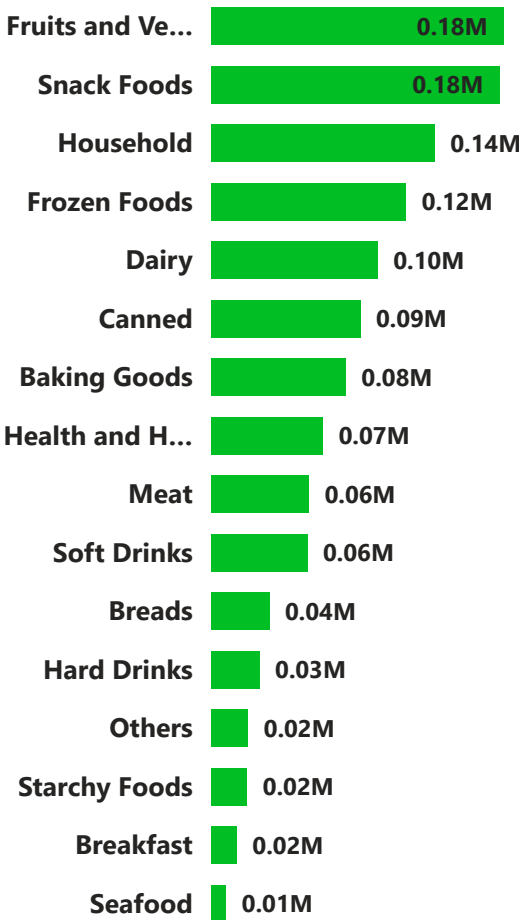
Sales by Fat Content



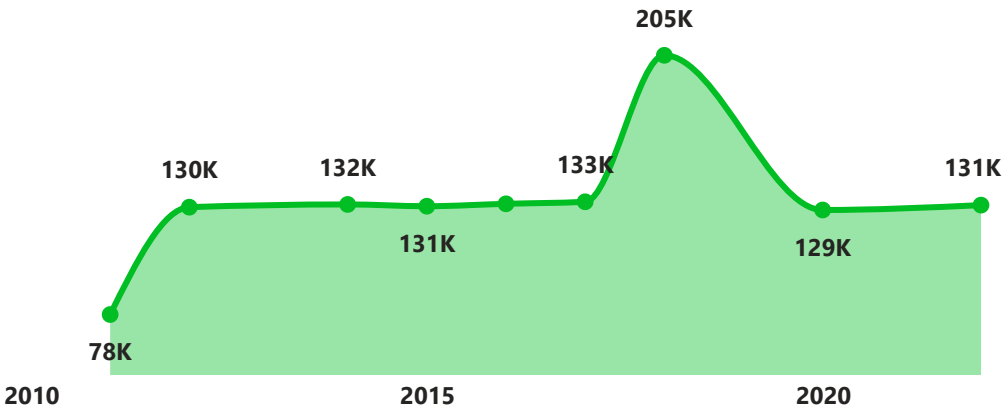
Sales by Outlet Location and Fat Content



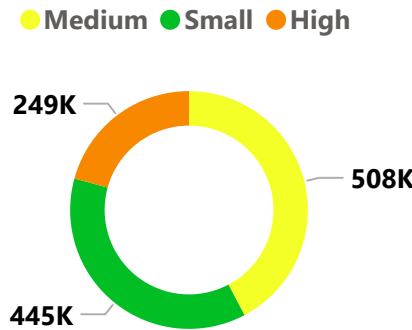
Sales by Item



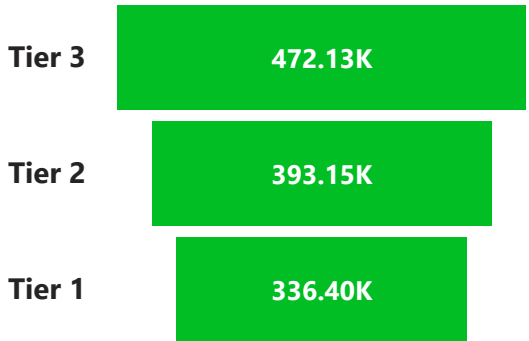
Total Sales by Outlet Establishment Year



Sales by Outlet Size



Sales by Outlet Location



Outlet Type	Outlet Size	Year	Total Sales
Grocery Store	High	2011	32,570.12
Supermarket Type1	High	2014	1,31,809.02
Supermarket Type1	High	2015	39,556.22
Supermarket Type1	High	2020	45,056.23
Grocery Store	Medium	2011	37,178.11
Supermarket Type1	Medium	2012	1,30,476.86
Supermarket Type1	Medium	2015	44,122.44
Supermarket Type1	Medium	2020	33,925.87
Supermarket Type2	Medium	2022	1,31,477.78
Supermarket Type3	Medium	2018	1,30,714.67
Grocery Store	Small	2011	8,383.33