



EMEA Digital Banking

Commercialisation Dashboard

An interactive, data-driven platform providing actionable insights into customer segmentation, product performance, and market trends



EMEA Market Analysis

Comprehensive regional insights



Customer Segmentation

Behavioral & geographic analysis



Revenue Optimization

Performance metrics & forecasting

Powered by advanced analytics & interactive visualizations



Project Overview

Page 2 of 16

Understanding the EMEA Digital Banking Landscape

Project Objective

Create an interactive, data-driven dashboard that provides actionable insights into customer segmentation, product performance, and market trends across the EMEA region, optimizing commercialization strategies, improving customer engagement, and driving revenue growth.



EMEA Market Overview

Interactive maps and heatmaps displaying market size, adoption rates, and demographics across regions.



Customer Segmentation

Behavioral and geographic segmentation visualized through charts and graphs for targeted marketing.



Product Performance

Metrics tracking user counts, acquisition rates, and revenue across different banking products.



Market Trend Analysis

Emerging trends analysis including contactless payments, blockchain, and region-specific products.



Revenue Growth

KPIs tracking total revenue, customer growth rate, and market share across EMEA regions.



Regulatory Insights

Color-coded maps highlighting regulatory environments, compliance requirements, and risk indicators.

EMEA Focus Regions



Western Europe



Central & Eastern Europe



Middle East



North Africa



Sub-Saharan Africa

EMEA Digital Banking Commercialisation Dashboard | Confidential

EMEA Market Overview

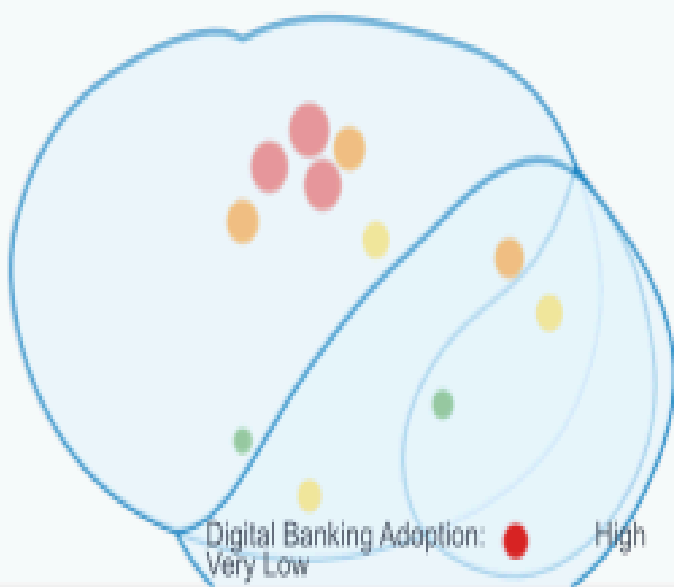
Page 3 of 16

Interactive Data Visualization for Regional Analysis

Component Overview

This interactive dashboard component provides a comprehensive view of the EMEA digital banking landscape through dynamic maps and heatmaps. Users can analyze market size, growth rates, digital adoption patterns, and customer demographics across different regions.

Interactive EMEA Map Visualization



Multiple data layers available

Interactive tooltips on hover

Filter by region or metric

Key Data Points

- Market Size & Growth Rates
- Digital Banking Adoption
- Customer Demographics
- Device Preferences
- Banking Product Usage

Interactive Features

- Zoom into specific regions
- Adjust time periods
- Toggle between metrics
- Export region-specific data

Western Europe

86%

Digital Banking Adoption

Eastern Europe

64%

Digital Banking Adoption

Middle East

71%

Digital Banking Adoption

Africa

43%

Digital Banking Adoption

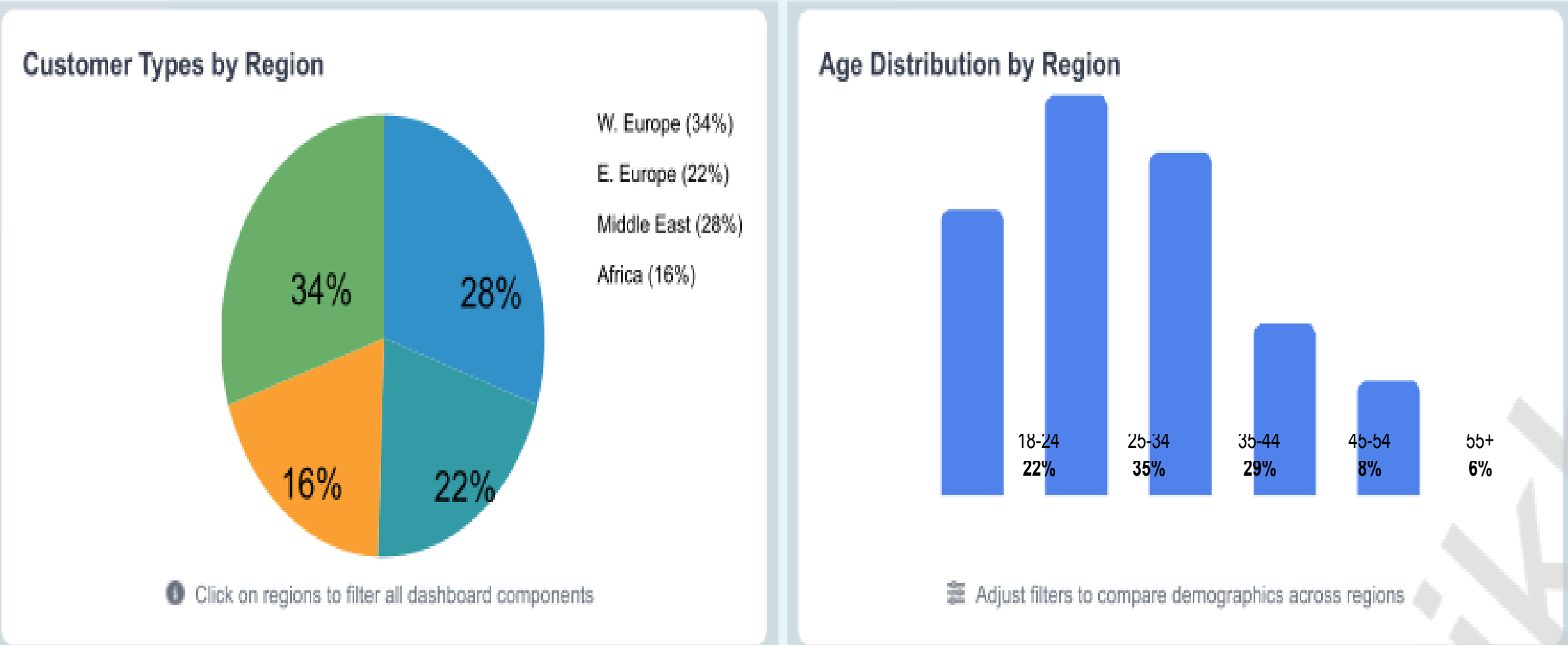
EMEA Digital Banking Commercialisation Dashboard | Confidential

Customer Segmentation by Region

Understanding Diverse Banking Behaviors Across EMEA

Segmentation Analysis

This dashboard component provides a comprehensive view of customer segments across the EMEA region based on behavioral patterns, demographic profiles, and banking preferences. The analysis enables targeted marketing strategies, personalized product offerings, and improved customer engagement.



Digital Natives

Young professionals who primarily use mobile banking apps and rarely visit branches.

31% Highest in W. Europe

Hybrid Users

Balance digital and traditional banking services based on transaction complexity.

42% Dominant in Middle East

Traditional Bankers

Prefer in-person branch visits and have limited digital engagement.

18% Common in E. Europe

Mobile-First

Rapidly growing segment in emerging markets relying on mobile payments.

9% Rising in Africa

Interactive Features: Drill-down by region, filter by demographics, or export segment data

Filter

Compare

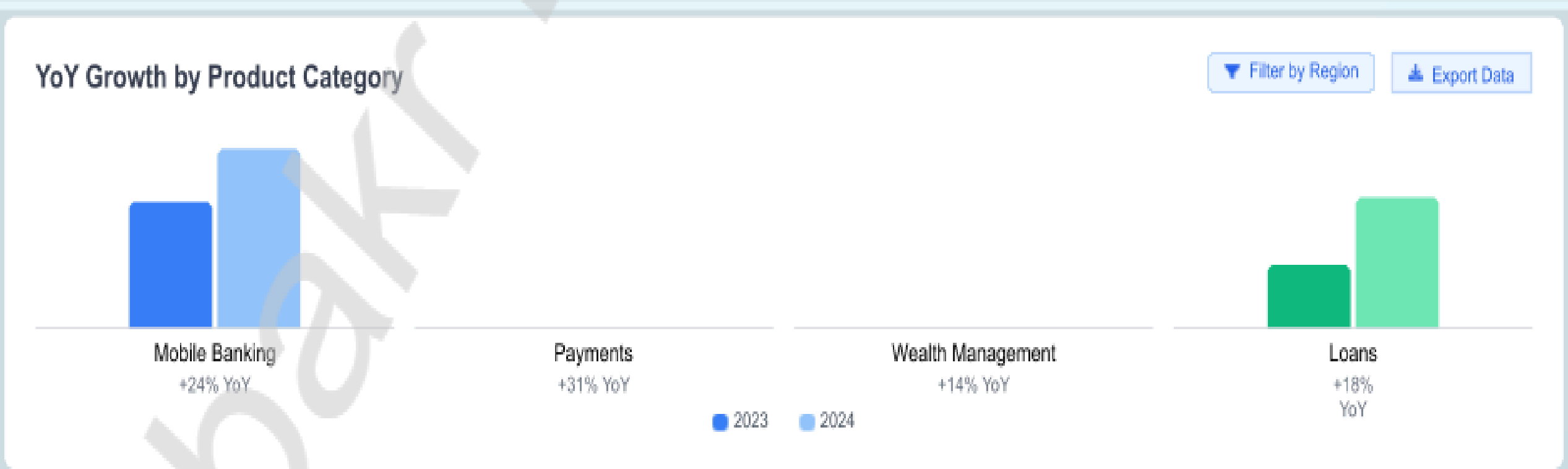
Export

Product Performance Across EMEA

Comparative Analysis of Digital Banking Products by Region

Performance Metrics Overview

This dashboard component provides a comprehensive view of product performance metrics across the EMEA region, enabling comparative analysis between products and regions. Track active users, customer acquisition rates, and revenue generation to identify high-performing markets and growth opportunities.

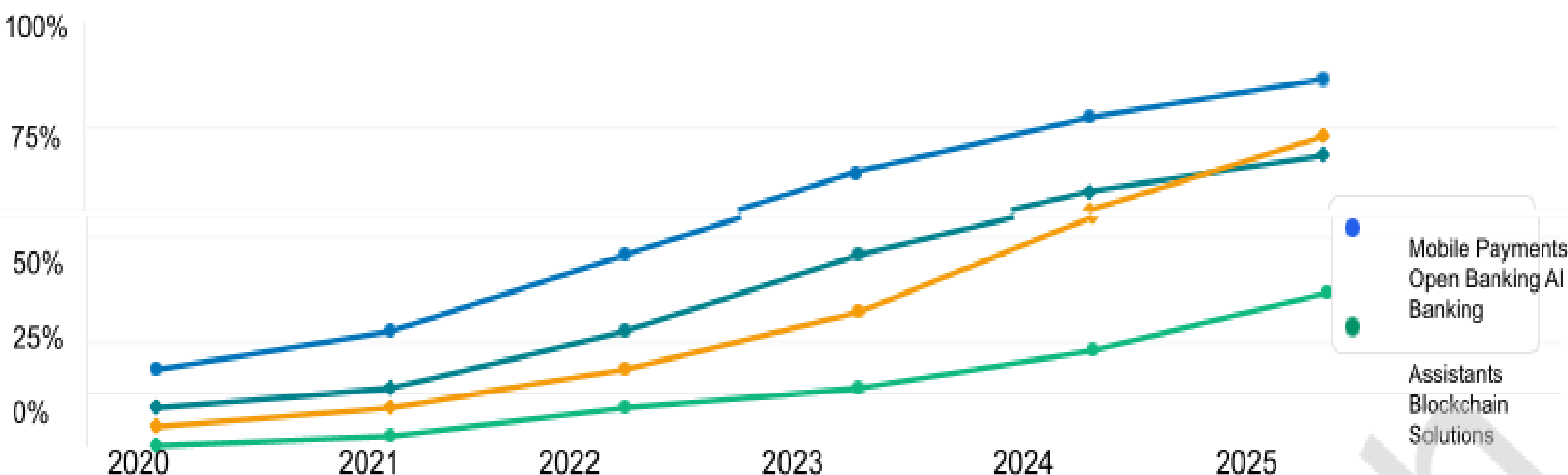


Trend Identification & Analysis This dashboard component tracks emerging digital banking trends across the EMEA region, including adoption rates of innovative technologies, regional variations in trend preferences, and projected growth trajectories. Use these insights to identify opportunities for product development and market expansion.

Technology Adoption Trends (2020-2025) Change Time Period

Filter by Region

Change Time Period



Contactless Payments Rapid adoption across EMEA with 87% growth in Western Europe and 64% in Middle East since 2020.

87% CAGR

Leading Region: UK

Open Banking Regulatory push in EU driving adoption, with 42% of banks offering API access to third parties by 2024.

42% Adoption

Leading Region: Nordics

AI Banking Assistants Conversational banking expected to surge in 2025, with 68% of banks planning implementations.

68% Growth

Leading Region: UAE

Blockchain Solutions Cross-border payment solutions and digital identity verification gaining traction across EMEA markets.

32% Adoption

Leading Region: Switzerland

Digital ID Wallets EU Digital Identity framework driving adoption, with 55% planned integration by financial institutions.

55% Intent

Leading Region: Germany

Sharia-Compliant Products Islamic digital banking products growing rapidly in Middle East and North Africa regions.

29% Growth

Leading Region: UAE/KSA

Regional Trend Variations: Click on any trend to view detailed regional adoption patterns

Regional Comparison

Forecast View

Revenue and Customer Growth Dashboard

Performance Metrics and Growth Indicators Across EMEA

KPI Overview

This dashboard component provides comprehensive visibility into key revenue metrics, customer acquisition trends, and market share across the EMEA region. Compare performance between regions, track year-over-year growth, and identify opportunities for expansion and optimization.

Total Revenue

€784M

+18.6% vs Previous Year

Customer Base

24.7M

+12.3% vs Previous Year

Market Share

18.4%

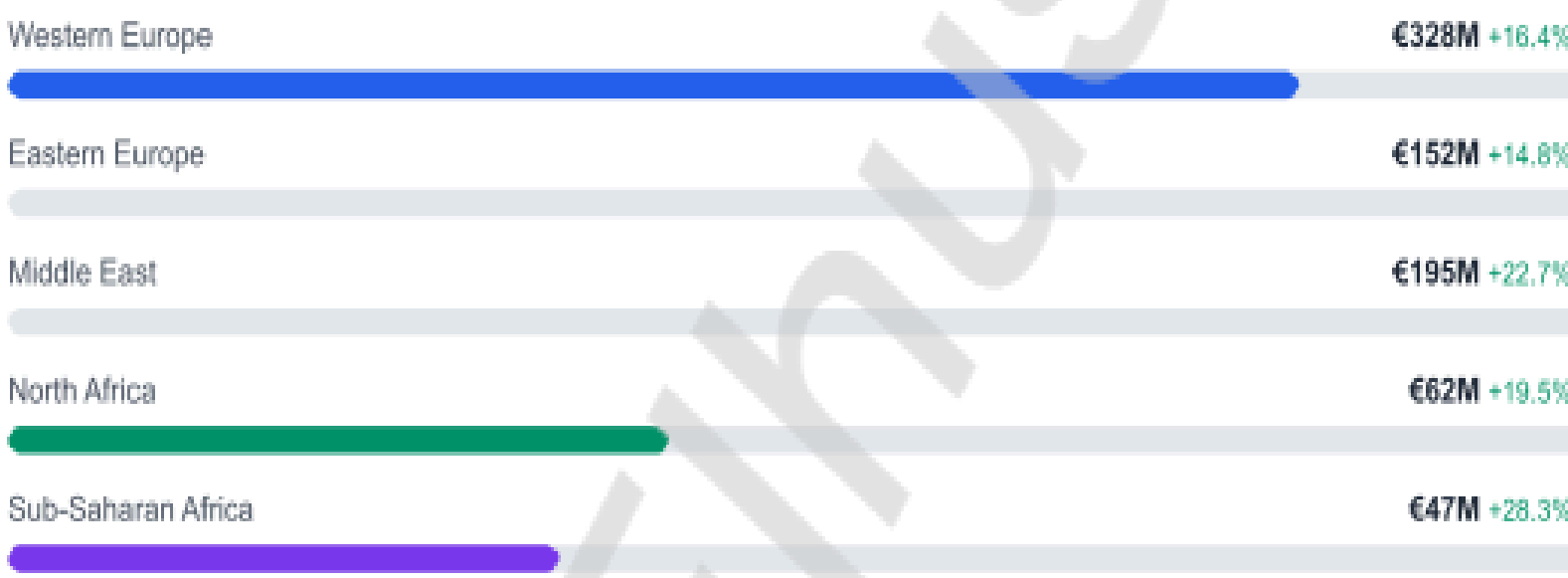
+2.7% vs Previous Year

Average Revenue

€31.7

+5.8% per Customer

Revenue Growth by Region



Click on any region to see detailed breakdown

Q2 2025

Target Achievement



Revenue Target

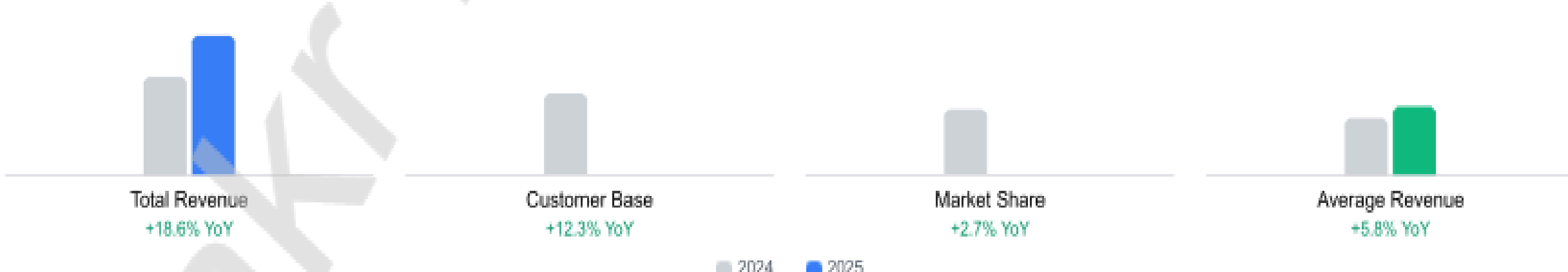


Customer Target

Year-Over-Year Comparison

Trends

Export



Regulatory Landscape Overview

This dashboard component provides a comprehensive view of the regulatory environment across EMEA, highlighting regional variations in compliance requirements, risk exposure, and emerging regulatory trends. Use these insights to guide compliance strategies and minimize regulatory risk.

Regulatory Density Map




Click on regions to view detailed regulatory requirements

Filter by regulation type

Key Compliance Metrics



Cybersecurity Risk



High

Significant increase in phishing attacks targeting W. Europe

Attack Attempts:
Vulnerability Index:

+20% YoY
1.1x Industry Avg.

Compliance Risk



Medium

Regulatory changes in ME require process modifications

Compliance Violations:
Regulatory Changes:

-5% YoY
12 in Q3 2023

Financial Risk



Low

Stable financial conditions across major EMEA markets

Default Rate:
Market Volatility:

1.2%
Low-Moderate

Regional Regulatory Comparison

Regional View

Export Data

Western Europe

- GDPR, PSD2 Full Compliance
- Strong Customer Authentication
- ESG Reporting Requirements

Eastern Europe

- EU Alignment in Progress
- Varied Consumer Protection
- Digital Identity Standards

Middle East

- Islamic Banking Regulations
- Emerging Data Protection Laws
- Strong KYC Requirements

Africa

- Varied Regulatory Maturity
- Mobile Banking Frameworks
- Evolving Compliance Standards

Strategic Recommendations

Data-Driven Strategy Optimization for EMEA Markets

Page 9 of 16

Strategy Optimization Framework

Based on the comprehensive analysis of market trends, customer segments, product performance, and regulatory landscape across EMEA, we've developed strategic recommendations to optimize commercialization efforts. These data-driven insights are prioritized by potential business impact and implementation timeline.

⚡ High Impact / Quick Win Strategies

Mobile Payment Expansion

Q2 2025

Accelerate contactless payment adoption in Eastern Europe and Middle East where growth rates exceed 65% YoY.

Key Regions: Poland, UAE, Saudi Arabia

● ● ●

Cross-Sell Optimization

Q3 2025

Implement AI-powered product recommendations for Western European customers with multiple accounts.

Key Regions: UK, France, Germany

● ● ▯

Regulatory Compliance Toolkit

Q3-Q4 2025

Develop standardized compliance modules to address regional variations in AML/KYC requirements.

Key Regions: Pan-EMEA

● ● ●

📈 Strategic Growth Initiatives

African Market Expansion

Q1-Q4 2026

Develop mobile-first banking solutions tailored for high-growth Sub-Saharan markets (28.3% YoY growth).

Key Regions: Nigeria, Kenya, South Africa

● ● ●

Sharia-Compliant Wallet

Q4 2025-Q2 2026

Launch dedicated Islamic banking digital products to capitalize on 25% growth in Middle East region.

Key Regions: UAE, Saudi Arabia, Egypt

● ● ▯

Open Banking Ecosystem

Q1 2026-Q4 2026

Create developer portal and API marketplace to foster fintech partnerships, focusing initially on Western Europe.

Key Regions: UK, Nordics, Benelux

● ● ●

Scenario Impact Analysis

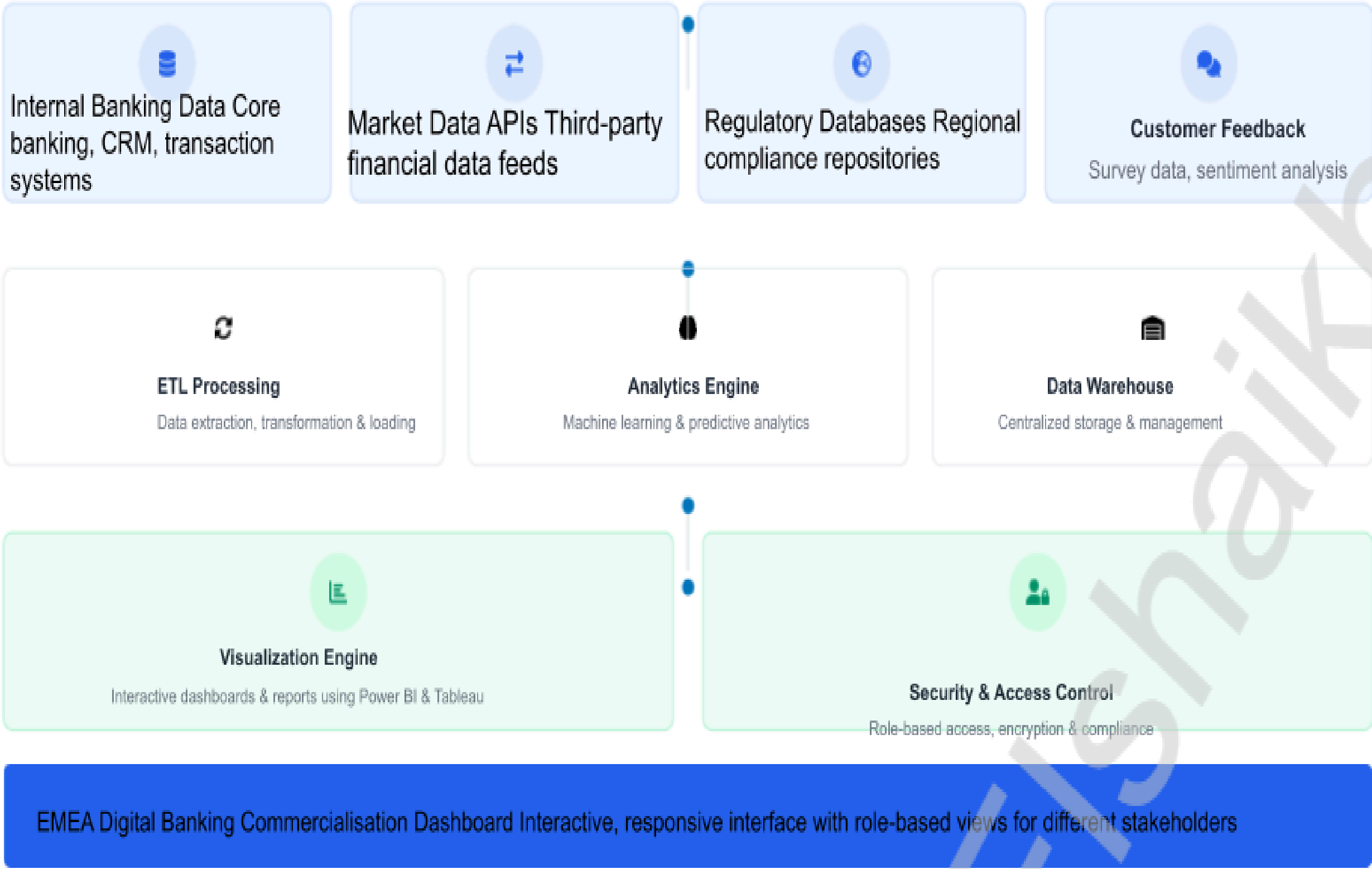
Strategy Scenario	Revenue Impact	Customer Growth	Implementation Complexity
Baseline (Current Trajectory)	+12.4% YoY	+8.2% YoY	-
Quick Wins Only	+18.7% YoY	+11.5% YoY	Low
Strategic Growth Only	+15.2% YoY	+13.8% YoY	Medium
Comprehensive Approach	+24.3% YoY	+22.7% YoY	High

Expected Outcomes

- Revenue Growth**
Increase from €7.8M to €97.5M+ by end of 2026
- Customer Acquisition**
Add 5.6M+ new customers across EMEA regions
- Geographic Expansion**
Establish presence in 7 new high-growth markets
- Risk Reduction**
Lower compliance & cybersecurity risk exposure by 35%

Technical Architecture Overview The EMEA Digital Banking Commercialisation Dashboard leverages a scalable, cloud-based architecture that integrates data from multiple sources across the region. The system employs advanced ETL processes, real-time data streaming, and interactive visualization technologies to deliver actionable insights with bank grade security compliance.

Dashboard Architecture & Data Flow



Real-Time Processing

- Event-driven architecture
- Stream processing for real-time analytics Automated data refresh mechanisms
-

Integration Methods

- RESTful APIs for systems integration OAuth 2.0 for secure authentication SDK for custom development

Security & Compliance

- End-to-end encryption (AES-256)
- GDPR & regional regulation compliance Granular access controls & audit logging

Implementation Timeline

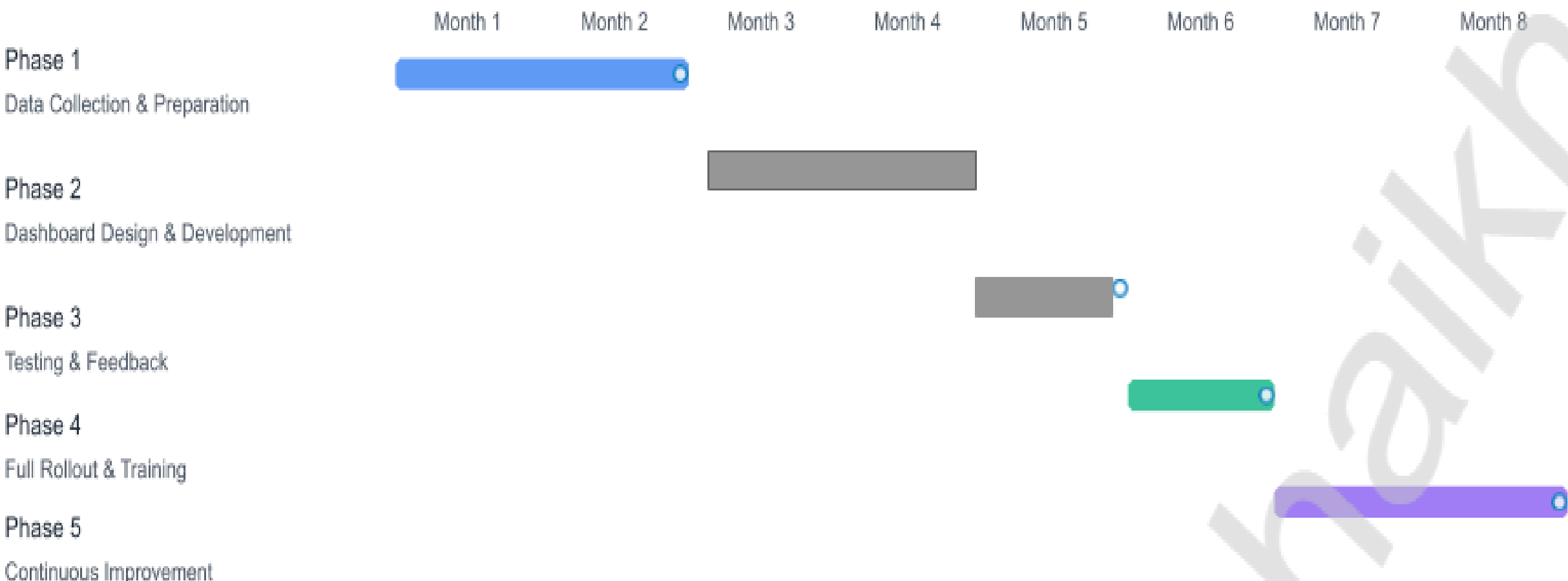
Page 11 of 16

Project Phases & Deployment Strategy

Project Timeline Overview

The EMEA Digital Banking Commercialisation Dashboard will be implemented over an 8-month period, following a systematic phased approach. Each phase has specific objectives, deliverables, and quality gates to ensure successful deployment across all target regions.

Implementation Roadmap



Phase 1: Data Collection & Preparation

- Identify and map all data sources across EMEA regions
 - Establish data governance and quality standards
 - Create ETL processes for data consolidation
- Validate data integrity and compliance with privacy regulations
Duration: 1-2 months
Key Milestone: Data Readiness

Phase 2: Dashboard Design & Development

- Finalize dashboard requirements with stakeholders
 - Create wireframes and interactive prototypes
 - Develop data visualizations and analytics components
- Implement security controls and role-based access
Duration: 2-3 months
Key Milestone: Beta Release

Phase 3: Testing & Feedback

- Conduct UAT with key stakeholders across regions
 - Perform load and performance testing
 - Collect and prioritize enhancement requests
- Implement critical refinements based on feedback
Duration: 1 month
Key Milestone: Acceptance Sign-off

Phase 4: Full Rollout & Training

- Deploy dashboard to all users and regions
 - Conduct role-based training sessions
 - Create comprehensive documentation and help resources
- Establish support procedures and escalation paths
Duration: 1 month
Key Milestone: Full Deployment

Phase 5: Continuous Improvement

- Monitor dashboard usage and performance metrics
 - Gather ongoing user feedback through established channels
 - Implement quarterly enhancement releases
- Adapt to changing business needs and market conditions
Duration: Ongoing
Key Milestone: Quarterly Reviews

EMEA Digital Banking Commercialisation Dashboard | Confidential

User Experience & Accessibility : Designed for All Stakeholders Across EMEA

Page 12 of 16

User-Centric Design Approach

The EMEA Digital Banking Commercialisation Dashboard is built with a deep focus on user experience, ensuring that stakeholders from executives to regional managers can easily access the insights they need. The interface features role-based views, responsive design for all devices, and localization support for the diverse EMEA region.

Executive View

Strategic overview focused on high-level KPIs, market performance, and growth trends across the EMEA region.

- Simplified KPI scorecards
- Regional performance comparison
- Strategic recommendation highlights

Product Manager View

Detailed product performance metrics, customer adoption rates, and competitive benchmarking.

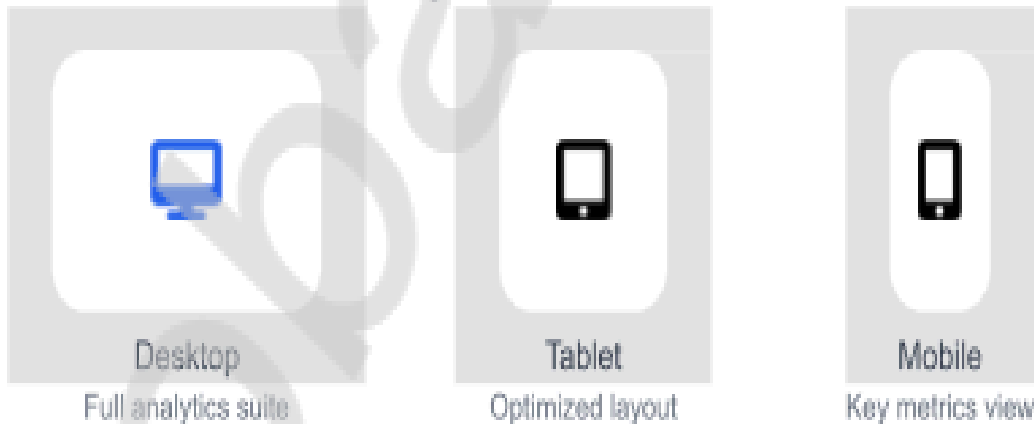
- Product-specific analytics
- Feature adoption tracking
- Customer feedback integration

Regional Manager View

Region-specific insights with detailed market analysis, regulatory updates, and localized trends.

- Market-specific dashboards
- Local regulation tracking
- Regional benchmarking

Cross-Device Accessibility



Responsive design automatically adapts to different screen sizes, ensuring critical insights are accessible in the office or on the go. Mobile-optimized views focus on the most relevant metrics for each user role.

Regional Localization

Multiple Languages
Support for 12 EMEA languages

Currency Conversion
Real-time currency calculations

Date Formats
Region-specific formatting

Accessibility
WCAG 2.1 AA compliant

The dashboard respects cultural and regional preferences, with support for right-to-left languages, localized number formatting, and region-specific regulatory reporting templates.

Key Interactive Features

Advanced Filtering

Drill-Down Analysis

Custom Alerts

Customizable

Real-time Updates

Data Export

EMEA Digital Banking Commercialisation Dashboard | Confidential

Data Protection Framework

The EMEA Digital Banking Commercialisation Dashboard implements a comprehensive security framework designed to meet the strict regulatory requirements across the diverse EMEA region. With GDPR compliance at its core, the platform ensures data sovereignty, end-to-end encryption, and granular access controls while maintaining seamless user experience.

Multi-Layer Security

- End-to-end AES-256 encryption for all data
- Multi-factor authentication with biometric options
- Role-based access control with audit trail
- Real-time threat monitoring and detection
- Regular penetration testing and security audits

Regional Data Residency

Data is stored in geographically appropriate regions to ensure compliance with local regulations:

EU: Frankfurt & Dublin UK: London

ME: Dubai & Bahrain Africa: Johannesburg

GDPR & Regulatory Compliance



- Data Subject Rights**
Access, rectification, erasure, portability
- Consent Management**
Explicit consent tracking and management
- Data Anonymization**
Masking and pseudonymization techniques
- Data Retention**
Configurable retention policies by region
- Breach Notification**
Automated detection and reporting system

Granular Access Control

Precise permission settings enforce the principle of least privilege:

Role	Data Access	Features
Executive	Aggregated, Cross-regional	View only
Regional Manager	Region-specific	View, Export
Analyst	Product-specific	View, Export, Analyze
Administrator	System-wide	Full Access

Continuous Monitoring & Auditing

- Real-time Activity Monitoring**
Track user actions, system events, and data access patterns
- AI-Powered Anomaly Detection**
Identify unusual patterns and potential security threats
- Comprehensive Audit Logs**
Immutable record of all system activities for compliance

Security Certifications & Compliance



ISO 27001



PCI DSS



SOC 2 Type II



CSA STAR



GDPR Validated

EMEA Digital Banking Commercialisation Dashboard | Confidential

Continuous Evolution Strategy

The EMEA Digital Banking Commercialisation Dashboard is designed as a living platform with a clear roadmap for future enhancements. This phased approach ensures the dashboard continues to deliver increasing value over time, adapts to emerging trends, and addresses evolving business requirements across the diverse EMEA region.

Enhancement Timeline

- Q4 2025**
 - AI-Powered Insights Engine**
Automated recommendations and anomaly detection
- Q1-Q2 2026**
 - Advanced Predictive Analytics**
Machine learning models for revenue and customer forecasting
- Q3 2026**
 - Conversational Interface**
Natural language queries and voice interaction capabilities
- Q4 2026 - Q1 2027**
 - Extended EMEA Coverage**
Expansion to additional emerging markets across EMEA

Advanced AI Capabilities

- Intelligent Recommendations**
AI-driven strategy suggestions based on market conditions and performance data
- Predictive Trend Analysis**
Early identification of emerging banking trends across different EMEA markets
- Customer Behavior Modeling**
Deep learning models to predict customer behaviors and preferences

Extended Integrations

- Payment Processors
- Market Data Providers
- Social Media Analytics
- Open Banking APIs

Mobile Experience Enhancement

- Alert System
- Native Apps
- Offline Mode

Continuous Improvement Framework

Quarterly Releases

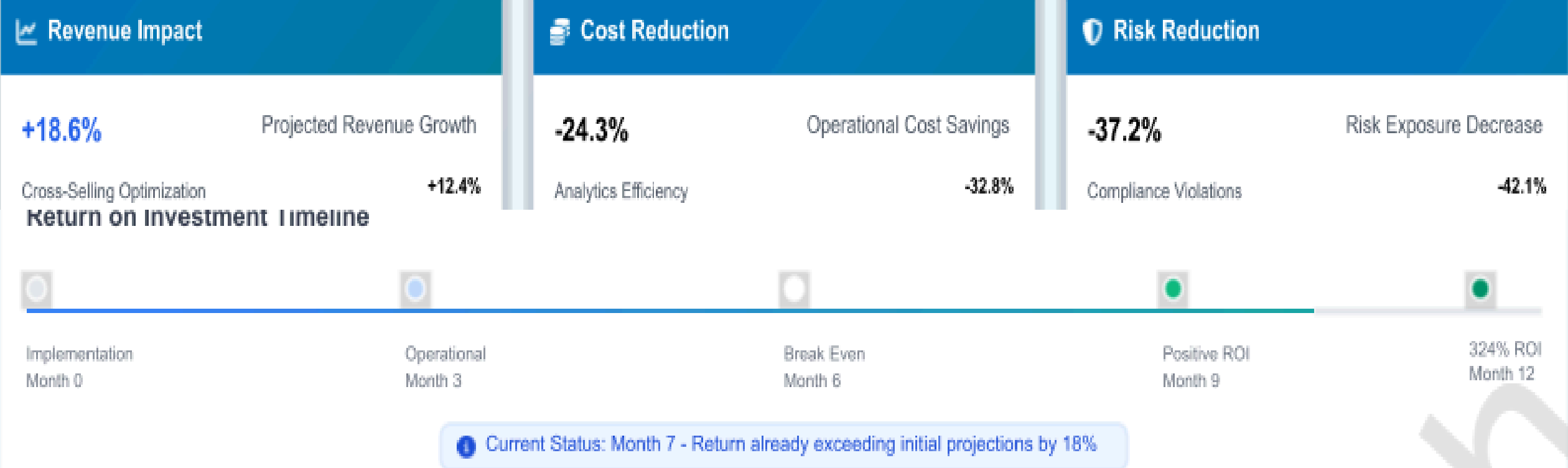


EMEA Digital Banking Commercialisation Dashboard | Confidential

Quantifiable Benefits of the EMEA Digital Banking Dashboard

Return on Investment Overview

The EMEA Digital Banking Commercialisation Dashboard delivers substantial business impact with quantifiable benefits across revenue growth, operational efficiency, risk reduction, and strategic decision-making. Analysis shows the dashboard will deliver a positive ROI within the first 12 months of implementation.



Strategic KPI Improvements

- Time to Decision

72% Faster
- Customer Insights

3.8x Deeper
- Market Adaptability

56% Improved
- Regional Coordination

92% Enhanced

Intangible Benefits

- Enhanced Stakeholder Collaboration

Unified view across departments and regions
- Data-Driven Culture

Shift toward evidence-based decision making
- Accelerated Innovation

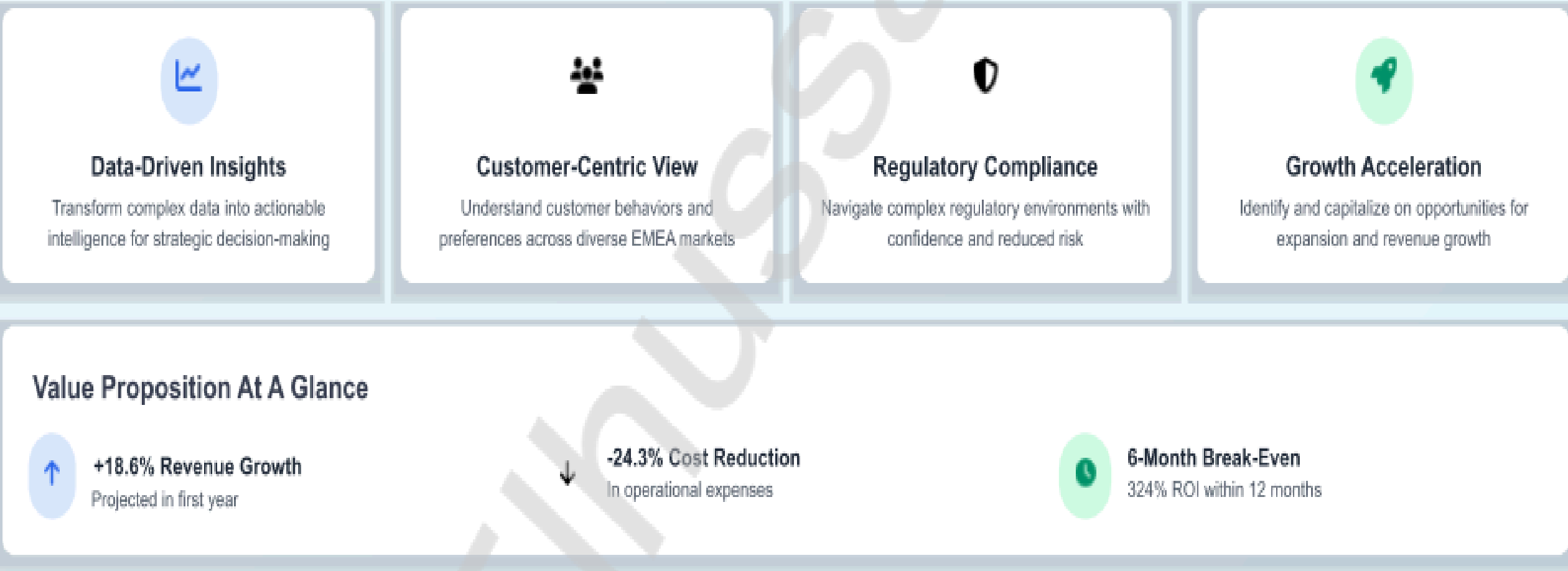
Faster identification and validation of opportunities

Conclusion & Next Steps

Transforming EMEA Digital Banking Through Data-Driven Insights

Project Summary

The EMEA Digital Banking Commercialisation Dashboard delivers a comprehensive solution for transforming raw data into actionable insights across the diverse EMEA region. By providing real-time visibility into customer behaviors, product performance, market trends, and regulatory landscapes, this platform empowers stakeholders to make informed decisions that drive sustainable growth and competitive advantage.



Next Steps

- Project Approval

Secure stakeholder buy-in
- Team Formation

Assemble cross-functional experts
- Kickoff Planning

Schedule implementation workshops

Begin Implementation Journey