

Home

Action

Details



HR Dashboard

Full Insights

Total Employees

1,470



Male

882
60%



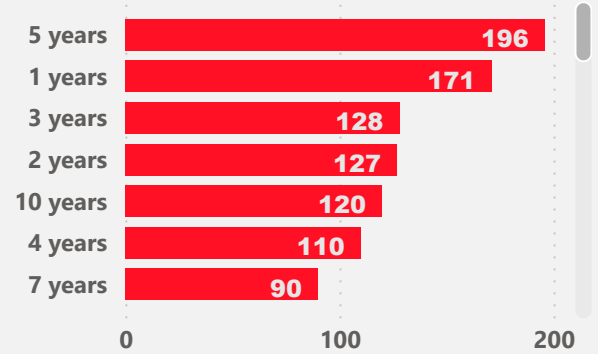
Female

588
40%

Not due for Promotion

72
4.9%

Sevice Year



On Services

1353
92%

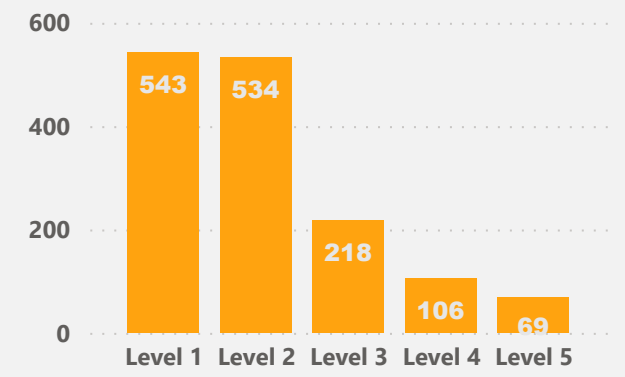
To be Retreanch

117
8.0%

Not due for Promotion

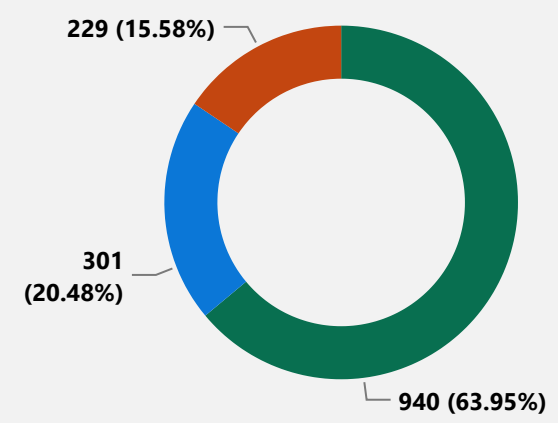
1,398
95.1%

Total Emp by Job Levels



Distance Travelled

Distance Trav... ● Very close ● Close ● Very Far



HR Dashboard

Full Insights

Total Employees

1,470



Male

882

60%



Female

588

40%

Employee name	Due For Promotion
Adelaide L Harrop	1
Aiko Blossom	1
Alexis Q Grose	1
Aliza X Sammons	1
America V Lobel	1
Amiee Z Chaffins	1
Andrew Detweiler	1
Brendon E Mone	1
Buck H Rancourt	1
Candelaria Zajicek	1
Carlotta T Ryles	1
Carmelia E Bergeron	1
Carolin T Loya	1
Carolynn V Moynihan	1
Cecily D Houser	1
Celine Baskin	1
Christie Rodger	1
Clemente S Wiechmann	1
Deanna P Scoggin	1
Detra D Rymer	1
Devin Hales	1
Total	72

Employee name	Retreanchd
Adalberto W Creek	1
Adelaide L Harrop	1
Alexis Q Grose	1
Allyn O Farrior	1
America V Lobel	1
Amiee Z Chaffins	1
Andrew Detweiler	1
Asa E Kunze	1
August C Navarette	1
Bell N Molinaro	1
Bennie E Manfredi	1
Benny S Brinker	1
Bernie M Kish	1
Brendon E Mone	1
Bridget D Spadaro	1
Buck H Rancourt	1
Cameron A Chamberland	1
Candelaria Q Zajicek	1
Candelaria Zajicek	1
Carlotta T Ryles	1
Carmelia E Bergeron	1
Total	117

HR Dashboard

Full Insights

Total Employees

1,470

Male

882

60%

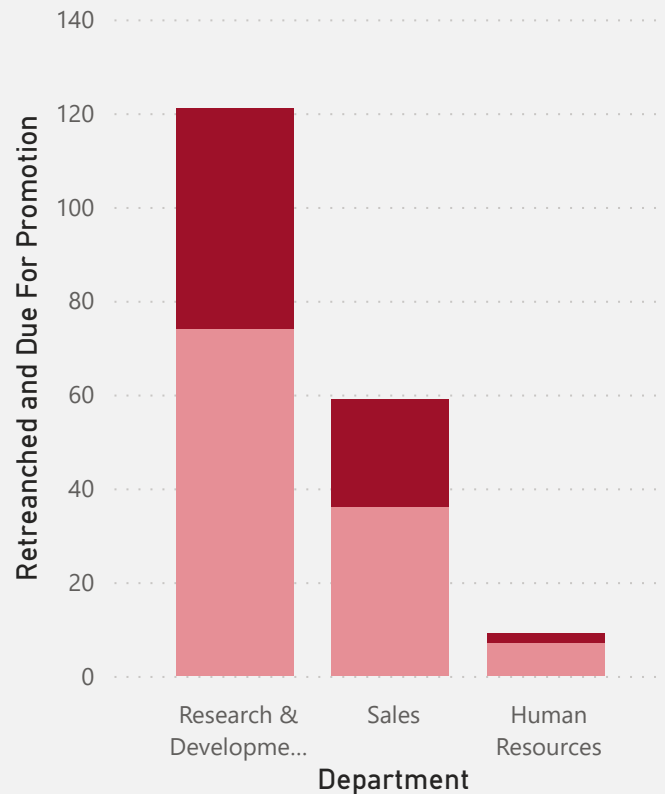
Female

588

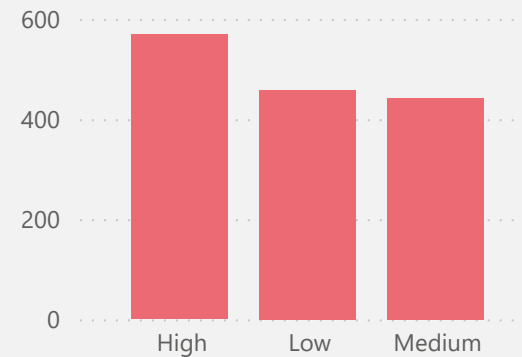
40%

Retreached and Due For Promotion by Department

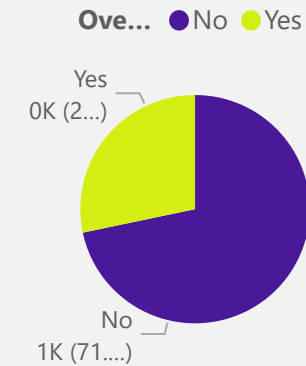
Retreached Due For Promotion



Job satisfaction status



Over Time



High Rated

84.63%

Low Rated

15.37%

JobRole

Total Emp Retreached Due For Promotion

JobRole	Total Emp	Retreached	Due For Promotion
Healthcare Representative	131	13	16
Human Resources	52	1	
Laboratory Technician	259	5	3
Manager	102	44	22
Manufacturing Director	145	9	4
Research Director	80	20	8
Total	1,470	117	72