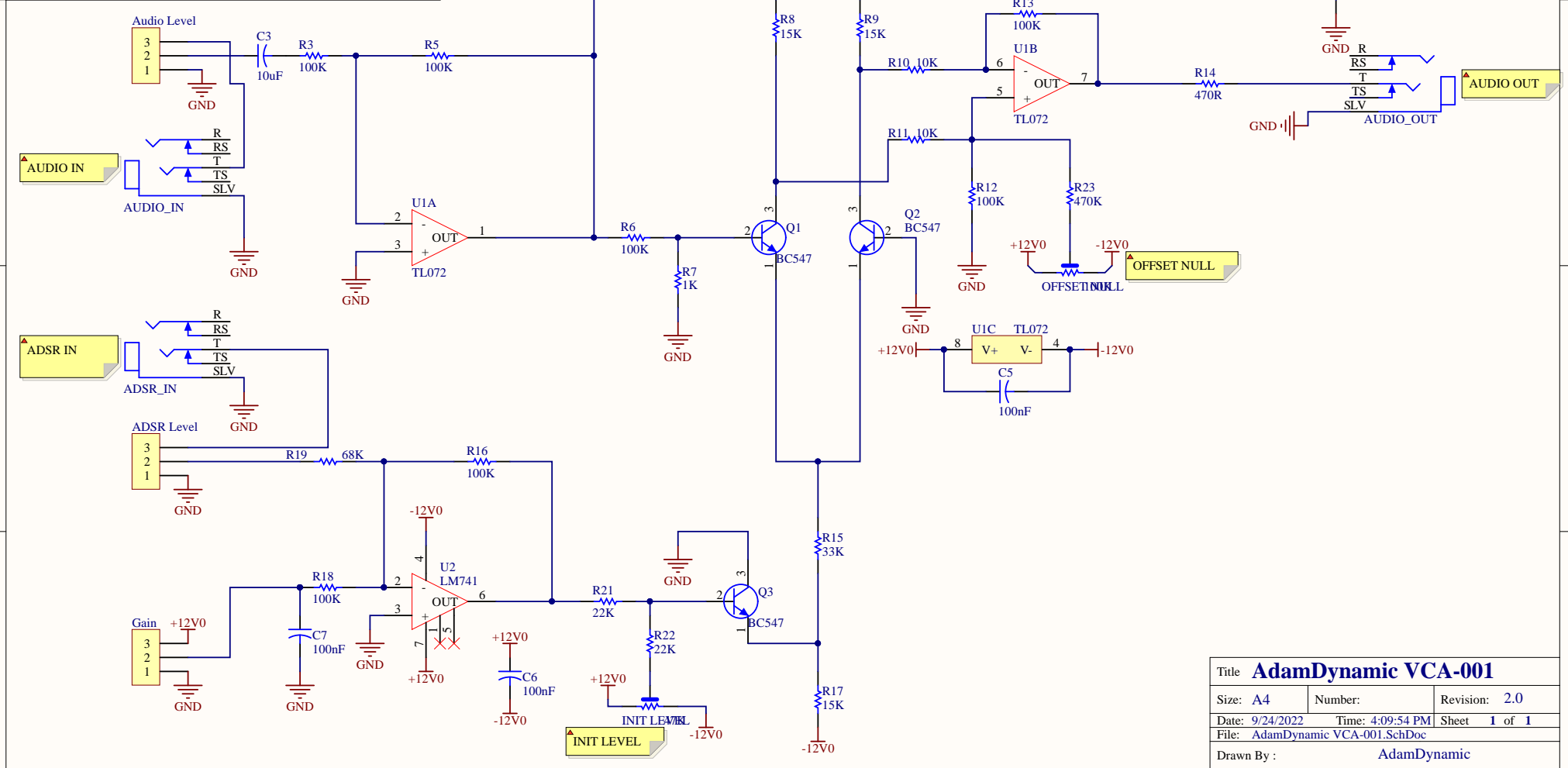
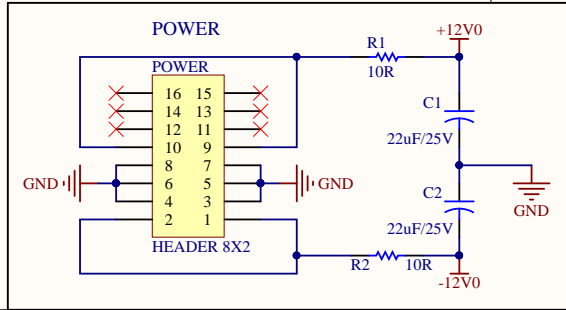


AdamDynamic VCA-001



Title AdamDynamic VCA-001		
Size: A4	Number:	Revision: 2.0
Date: 9/24/2022	Time: 4:09:54 PM	Sheet 1 of 1
File: AdamDynamic VCA-001.SchDoc		
Drawn By :		AdamDynamic

1

2

3

4

A

A

B


B

C

C

D

D



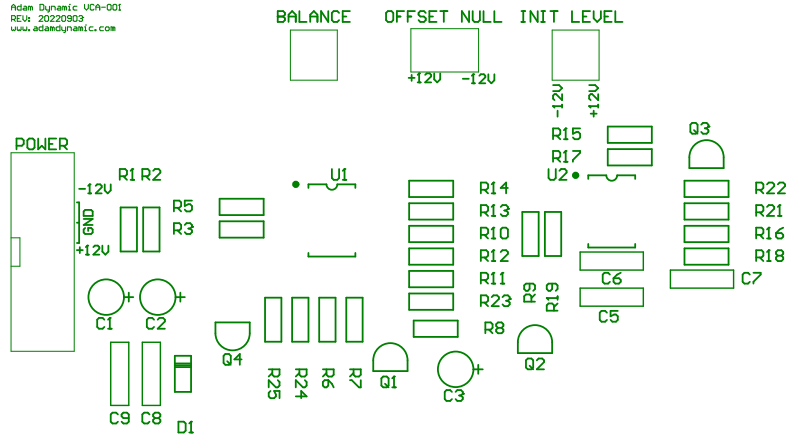
ENGINEER: AdamDynamic		TITLE: AdamDynamic VCA-001	
PCB DESIGNER: AdamDynamic			
DATE: 9/24/2022	PART NO.:		REV: 1.0
FILE NAME: AdamDynamic VCA-001.PcbDoc	DWG NO: FAB LAYER		SCALE: N/A

2

3

4

Adam Dynamic VCA-001
REV: 20220903
www.adamdynamic.com



ENGINEER: AdamDynamic	TITLE: AdamDynamic VCA-001	
PCB DESIGNER: AdamDynamic		
DATE: 9/24/2022	PART NO.:	REV: 1.0
FILE NAME: AdamDynamic VCA-001.PcbDoc	DWG NO: TOP OVERLAY	SCALE: N/A

1

2

3

4

A

A

B

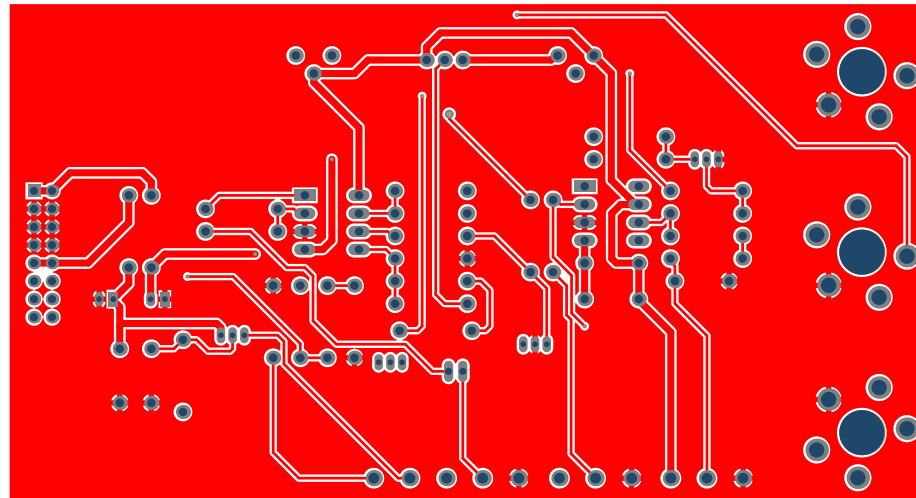
B

C

C

D

D



ENGINEER: AdamDynamic	TITLE: AdamDynamic VCA-001	
PCB DESIGNER: AdamDynamic		
DATE: 9/24/2022	PART NO.:	REV: 1.0
FILE NAME: AdamDynamic VCA-001.PcbDoc	DWG NO: TOP LAYER	SCALE: N/A

2

3

4

1

2

3

4

A

A

B

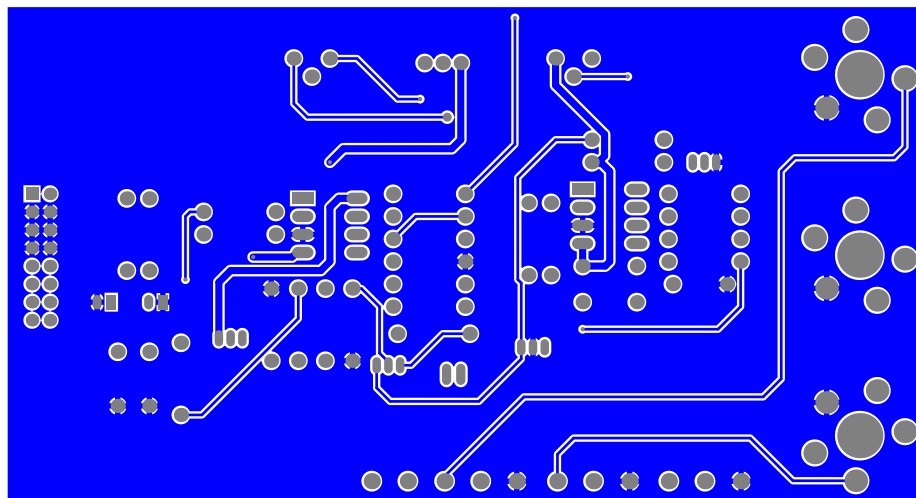
B

C

C

D

D




ENGINEER: AdamDynamic	TITLE: AdamDynamic VCA-001	
PCB DESIGNER: AdamDynamic		
DATE: 9/24/2022	PART NO.:	REV: 1.0
FILE NAME: AdamDynamic VCA-001.PcbDoc	DWG NO: BOTTOM LAYER	SCALE: N/A


2

3

4



ENGINEER: AdamDynamic	TITLE: AdamDynamic VCA-001		
PCB DESIGNER: AdamDynamic			
DATE: 9/24/2022	PART NO.:	REV:	1.0
FILE NAME: AdamDynamic VCA-001.PcbDoc	DWG NO: TOP SOLDER	SCALE:	N/A



ENGINEER: AdamDynamic	TITLE: AdamDynamic VCA-001		
PCB DESIGNER: AdamDynamic			
DATE: 9/24/2022	PART NO.:	REV:	1.0
FILE NAME: AdamDynamic VCA-001.PcbDoc	DWG NO: BOTTOM SOLDER	SCALE:	N/A