

1: As explained is this http://wijn.uwgratiswebshop.nl/public/admin/user_status unique for each company so how can i manage company? And i want to use this also on other pages not only on user page also on company page so we need to add a dropdown to manage at which page in the dropdown i want to show it.

Where is my company filter on modal ? How can i add status for other pages which i find on the left sidemenu?

Toestemming

ex: status

Toestemming omschrijving

ex: description

Close

Update

On each modal on whole website i want to change this 2 buttons

Close

Sluit

Update

Aanpassen

This is not done check for example this modal:

<http://wijn.uwgratiswebshop.nl/public/admin/packages>

Print

Excel

PDF

Zoeken...

Add Status

	Company	Status	Description	Created at	Updated at	Actions
No data available in table						

Showing 0 to 0 of 0 entries

Make same as other pages

Where is my company filter on modal ? <http://wijn.uwgratiswebshop.nl/public/admin/packages>

From which companies are this packages: <http://wijn.uwgratiswebshop.nl/public/admin/packages>

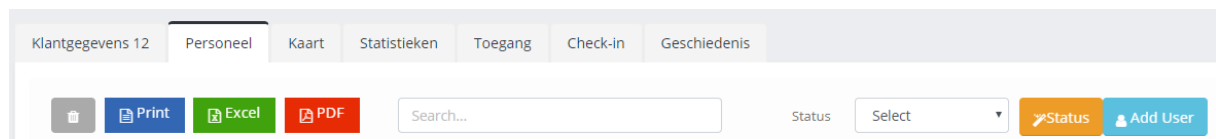
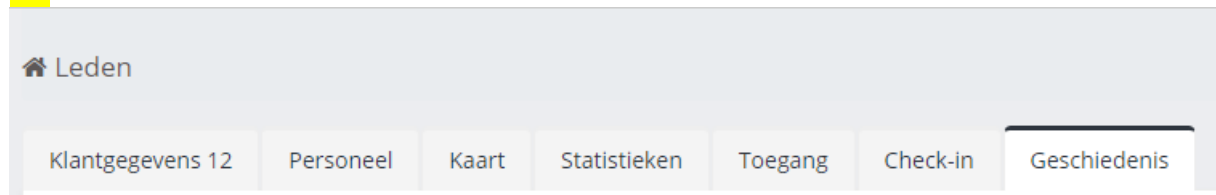
How can i select 2 or more services at 1 package?

The modal is also wrong see:

-
-
-

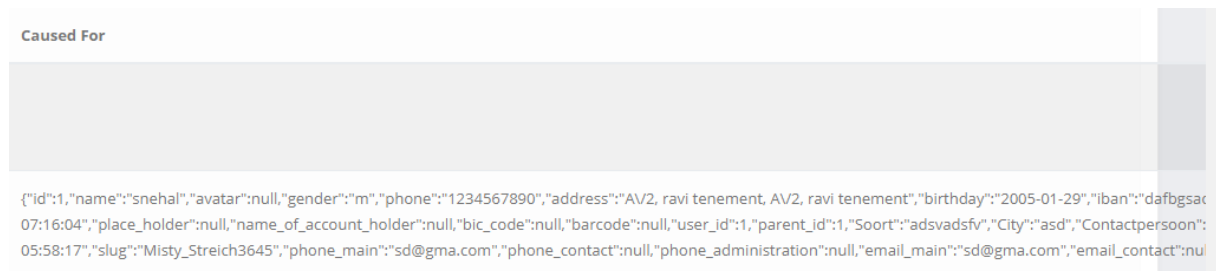
2:

What is that number “12” doing at “Klantgegevens” tab? And where are my export and delete buttons etc after i click on “Check-in / Geschiedenis” and where is my pagination on “Geschiedenis” tab



What is this whole tekst? It seems like a error:

```
{ "id": 1, "name": "snehal", "avatar": null, "gender": "m", "phone": "1234567890", "address": "A\\2, ravi tenement, A\\2, ravi tenement", "birthday": "2005-01-29", "iban": "dafbgsadf", "taal": "adfbadfbdf", "klant_sinds": "1970-01-03", "about": "wedgvawsedv", "user_meta": null, "role": "Company1", "activation_status": 0, "block_reason": "", "blocked_at": "2018-05-22 07:16:04", "place_holder": null, "name_of_account_holder": null, "bic_code": null, "barcode": null, "user_id": 1, "parent_id": 1, "Soort": "adsvadsv", "City": "asd", "Contactpersoon": "snehal", "cashback": "active", "created_at": "2018-04-18 12:33:16", "updated_at": "2018-06-04 05:58:17", "slug": "Misty_Streich3645", "phone_main": "sd@gma.com", "phone_contact": null, "phone_administration": null, "email_main": "sd@gma.com", "email_contact": "n"
```



<http://wijn.uwgratiswebshop.nl/public/admin/logs> i see here logs oke thats great but i don't see who did it ? Which user ? I don't need the ID column what i want is the checkbox and group delete which you also see on the other pages. And again the dates are wrong here.

I see you also didnt add this columns, and you also didnt change English into Dutch

ID

Log Name

Description

Caused For

Causer Name

Created At

Check In

logged in successfully.

Locatie

Omschrijving

(What is this?)

Naam

Datum / tijd

Ingelogd

Succesvol ingelogd

3: Here <http://wijn.uwgratiswebshop.nl/public/admin/users> under tab: "Check-in" we show the same users which the same background colors as here: <http://wijn.uwgratiswebshop.nl/public/admin/dashboard>

Why is here: <http://wijn.uwgratiswebshop.nl/public/admin/users> a "Patel" which is NOT on the left screenshot? So both code is different and not the same. And left screenshot is still empty HTML without any code. For this AK need to finish his point 7 otherwise we can't check-in any user.

We call here <http://wijn.uwgratiswebshop.nl/public/admin/users> the tab "Toegang" into "Laatst online" and there we add the same users as which you see on the right screenshot from dashboard under tab "Laatst online"

Where can i find this whole point about tab "Laatst online"

<http://wijn.uwgratiswebshop.nl/public/admin/users/1> here under the tab: "Bezoeken" we add the same records without red / orange / green colors as which we show under "Check-in". Also here we need a timestamp. But it is very strange because the timestamp which i see has 2 hours time difference with my local time? Here at my local it is now 19.09pm i logged in 1 minute ago and log said 17.08pm this has to be 19.08 ofcourse.

Where can i find the tab "bezoeken" i can't find anything about above point.

4: On the user modal: <http://wijn.uwgratiswebshop.nl/public/admin/users> i can't change which package he has: Call this "Lidmaatschap". And inputfield "Klant Sinds" has to be a datepicker. When i add a new user manually then we also need to choose which package he has.

Delete city on the user ADD + EDIT modal and add here a dropdown to select 1 or more packages.

"Geboortedatum" and "klant sinds" field are still no datepickers

On ADD modal is this tekst still no dutch:

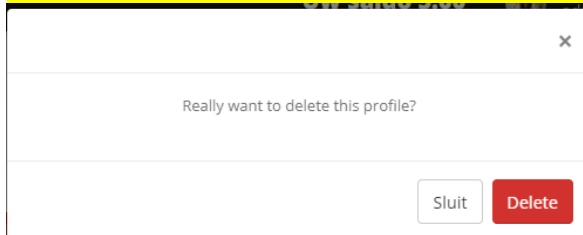
Password	Wachtwoord
Confirm Password	Bevestig wachtwoord
Role	Functie
Activation Status	Huidige status
Active	Actief
Block	Lidmaatschap opgezegd
Submit	Toevoegen
Select one	Maak uw keuze

On EDIT modal is this tekst still no dutch:

Role	Functie
Activation Status	Huidige status
Active	Actief
Block	Lidmaatschap opgezegd
Submit	Toevoegen
Select one	Maak uw keuze

At EDIT modal is ROLE getting the wrong records. At ADD modal is it right.

On whole website we use the same DELETE modal. I want to change the tekst on all DELETE modals



Really want to delete this profile
Delete

Weet u zeker dat u dit item wilt verwijderen
Sluit

5: Compare this modal <http://wijn.uwgratiswebshop.nl/public/admin/packages> change few words

Name

Kies een naam voor dit pakket

Select one

Maak uw keuze

This is a option field forid 0/1 means Ja / Nee

Eerste betaling is een deelbetaling?

Name



Welke rol wilt u de kopers van dit lidmaatschap geven:



Op welke data wilt u automatisch verlengen? We only show when field "Wilt u automatisch verlengen?" = Ja. want date dd-mm-yyyy **DELETE THE RED TEKST THIS WAS A COMMENT**

Op welke data wilt u automatisch verlengen? We only show
when field "Auto Payment Mode" = Ja. want date dd-mm-
yyyy



This is a option field forid 0/1 means Ja / Nee
or Nee

Eerste betaling is een deelbetaling? **This can be Ja**

This is a option field forid 0/1 means Ja / Nee



When we choose at this field: "Welke rol wilt u de kopers van dit lidmaatschap geven:" Geen idee then we add a role here <http://wijn.uwgratiswebshop.nl/public/admin/roles> with same name as the packagename and also same company connected as who the package added.

Here <http://wijn.uwgratiswebshop.nl/public/admin/users> i cant see from which company is that user connected. ONLY ADMIN also has to modify company at user and also when ADMIN add a user we need to choose which company

6: At sidemenu you see “Financieel” which link to company page:

<http://wijn.uwgratiswebshop.nl/public/admin/companys> that's wrong this has to link to this page

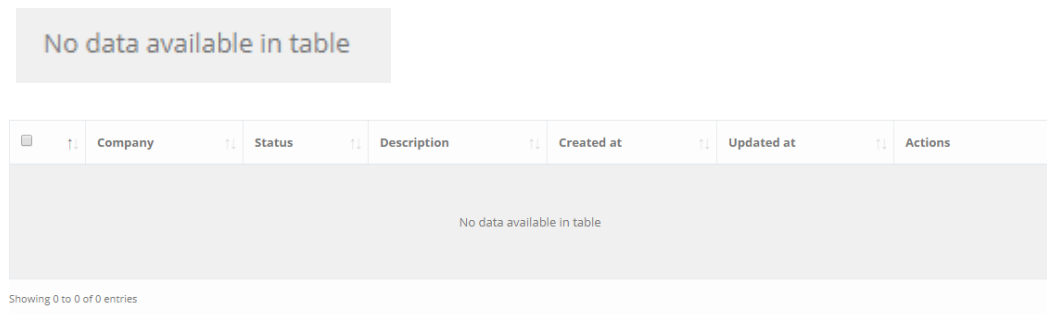
<http://wijn.uwgratiswebshop.nl/public/admin/finance> that's this “finance” tab:

<http://wijn.uwgratiswebshop.nl/public/admin/packages>

I don't want this name <http://wijn.uwgratiswebshop.nl/public/admin/packages?finance=finance> tab i asked for this name: <http://wijn.uwgratiswebshop.nl/public/admin/finance> And when i click on that link then i want to see directly the list under tab “Finance” call this: “Financieel”

7: When a table is empty then you always see this: Change this on all cruds / lists into “Helaas er is geen data gevonden.”

For example “Finance” tab from previous point is empty but i don't see this tekst “Helaas er is geen data gevonden.”





8: Same for this modal: <http://wijn.uwgratiswebshop.nl/public/admin/services> add also icons on it please and make it also 2 columns wide with smaller inputfields.

 Voer hier de naam van deze dienst in	 ex: sdescription
Voer het aantal credits in voor deze dienst:	Voer de groepsgrootte in:
 Voor 1 credit voer 1000 in wij werken met deelc	 Hoeveel leden kunnen maximaal per keer meed
Hoever van tevoren wilt u de credits afschrijven	kies bedrijf
 Voer het aantal minuten bijvoorbeeld 15 of 144	 Maak uw keuze

Icons from 1th screenshot are wrong and from 2nd / down below are right. Modify them please.

 Voer hier de naam van deze dienst in	 ex: sdescription
Voer het aantal credits in voor deze dienst:	Voer de groepsgrootte in:
 Voor 1 credit voer 1000 in wij werken met deelc	 Hoeveel leden kunnen maximaal per keer meed
Hoever van tevoren wilt u de credits afschrijven	kies bedrijf
 Voer het aantal minuten bijvoorbeeld 15 of 144	 Maak uw keuze

10: <http://wijn.uwgratiswebshop.nl/public/client> this point is almost right but you forget to change English into Dutch.

Edit Gallery	Afbeelding beheer
Caption	Naam van de afbeelding
Drop image or click here	Sleep foto of klik hier
Publication status	Status
Published	Afbeelding weergeven
Unpublished	Afbeelding niet weergeven
 Edit Gallery	

Caption

Drop Image or Click Here

Publication Status

Sluit

Aanpassen

11: I see the contact form <http://wijn.uwgratiswebshop.nl/public/contact.html> is not working can you add this and add a "Mailto" form behind it

All i see is a white / broken page

12: This page <http://wijn.uwgratiswebshop.nl/public/methods.html> has to be this template: <http://new.webathletic-coaching.nl/backup/methods.html> that images has also to come from database on the same way as by point 13. And the textblocks are also coming from database same as the other textblocks at footer for example.

All i see is a white / broken page

13: On the same way as by point 13 and 15 do we also need to save this tekst and images <http://wijn.uwgratiswebshop.nl/public/> in database and manage on the same way.

I click on headerphoto by homepage and get this modal with English tekst make dutch please. But that whole modal / pop-up is wrong because i want the same as from point 10 also with that croppie system.

14: On home <http://wijn.uwgratiswebshop.nl/public/> at newsletter block see screenshot I added my details but when i press yellow button i get a error:

Error is gone but i don't get any email and i also don't get any confirmation pop-up with download button for the PDF. When i don't fill in the fields then i don't get a error: "Helaas u bent uw naam / email vergeten." I want this message.

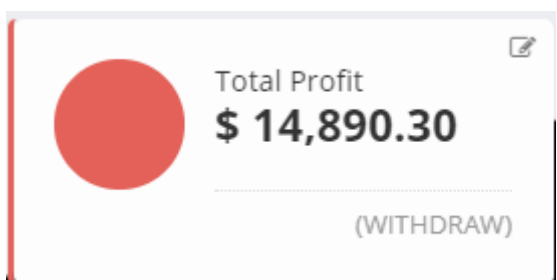
When i login as admin and click on blue upload button and then choose to upload without a PDF file then i get a bug. I want the tekst: "U bent vergeten om een PDF te kiezen".

15: This button here <http://wijn.uwgratiswebshop.nl/public/admin/dashboard> need to link to: <http://wijn.uwgratiswebshop.nl/public/admin/users> and what is that 13 ? Because i see here <http://wijn.uwgratiswebshop.nl/public/admin/users> it is 11 and not 13.

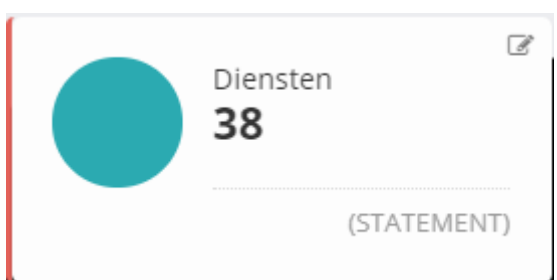
Call “Klanten” please “Huidig ledenaantal”



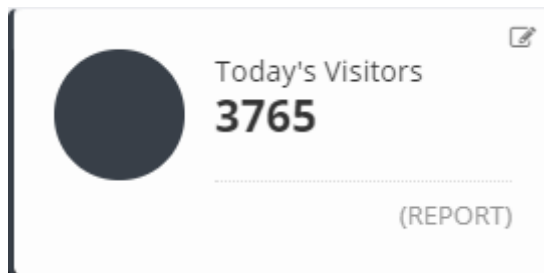
Call this “Total profit” now “Deze maand” we forward to this page <http://wijn.uwgratiswebshop.nl/public/admin/finance> which you added and count all invoices from the current month. We always work with € sign not USD.



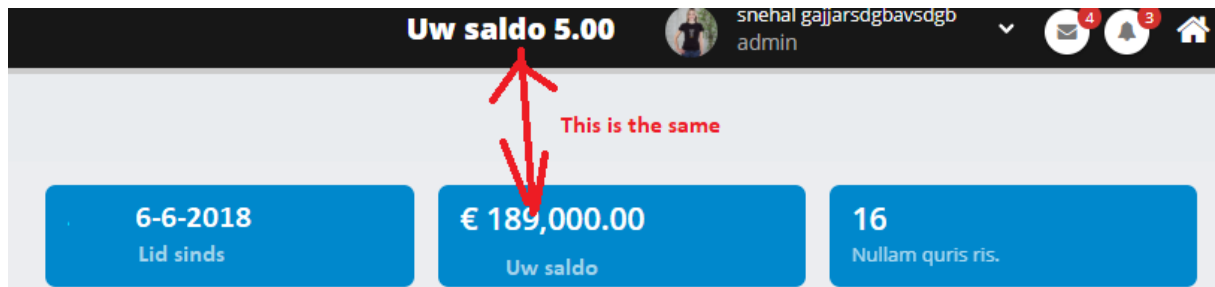
This “Diensten” button need to link to: <http://wijn.uwgratiswebshop.nl/public/admin/users> tab “Check-in” call this “Bezoeken vandaag” and show the same count as on the “check-in” tab but only today.



This “Today Visitors” button need to link to: <http://wijn.uwgratiswebshop.nl/public/admin/users> tab “Laatst online” which you new added at point 3 call this “Vandaag ingelogd” and show the same count as on the “Laatst online” tab but only today.

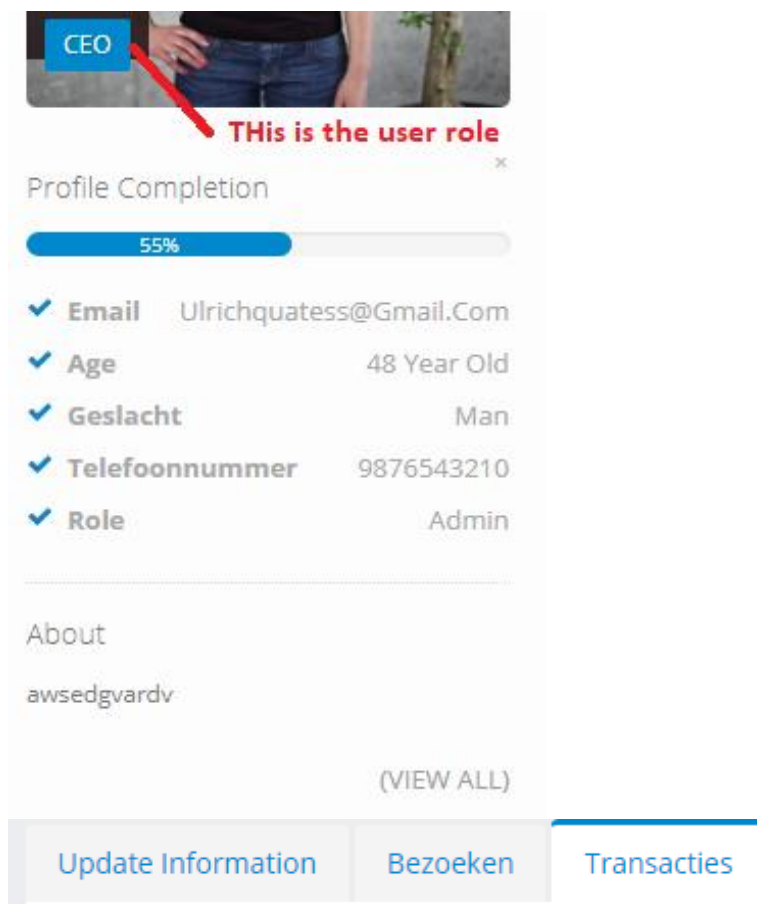


16: On left / 1th block we add the timestamp when this user is added with tekst “Lid sinds” on 2nd block we show the user balance. On 3th block



20: That CEO has to be the user role,
 Profile Completion
 Age
 Role
 About

Profiel ingevoerd:
 Leeftijd
 Functie
 Over mezelf:



Update information

Mijn gegevens

Voornaam	Achternaam
<input type="text" value="ex. John Smith"/>	<input type="text" value="ex. john_smith"/>
Email	Geslacht
<input type="text" value="ex. johnsmith@mail.com"/>	<input type="text" value="Man"/>
Telefoonnummer	Geboortedatum
<input type="text" value="ex. XXXXXXXXXX"/>	<input type="text" value="dd.mm.yyyy"/>
IBAN	Taal
<input type="text" value="ex. NL11ABCD1234567890"/>	<input type="text" value="ex. Dutch"/>
Klant Sinds	Uw adres
<input type="text" value="01/01/1970"/>	<input type="text" value="ex. House 00, Road 00, New york, United states"/>
Over mezelf	
<input type="text" value="ex. about me"/>	

At geslacht you see "Select one" this has to be "'Maak uw keuze"

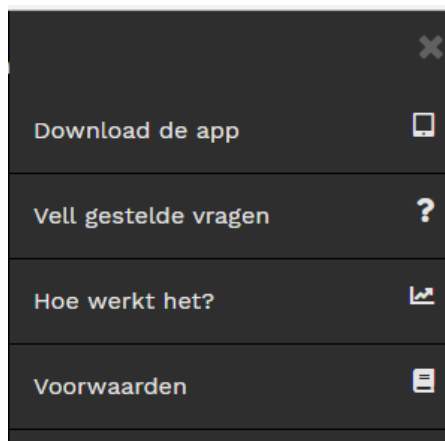
This date picker is wrong also this datepicker is wrong

<http://wijn.uwgratiswebshop.nl/public/admin/users/1> delete this please and add the same as here:
<http://wijn.uwgratiswebshop.nl/public/admin/packages> on modal by "Payment dates"

17: I dont understant because here <http://wijn.uwgratiswebshop.nl/admin/company/update/2> i see a error? Why ?

18: Here <http://wijn.uwgratiswebshop.nl/public/admin/companys/2/edit> i see there is no company name added so here: <http://wijn.uwgratiswebshop.nl/public/admin/companys> i don't see names. But here on the modal i can see company names in the last dropdowns that's very strange i think: <http://wijn.uwgratiswebshop.nl/public/admin/packages>

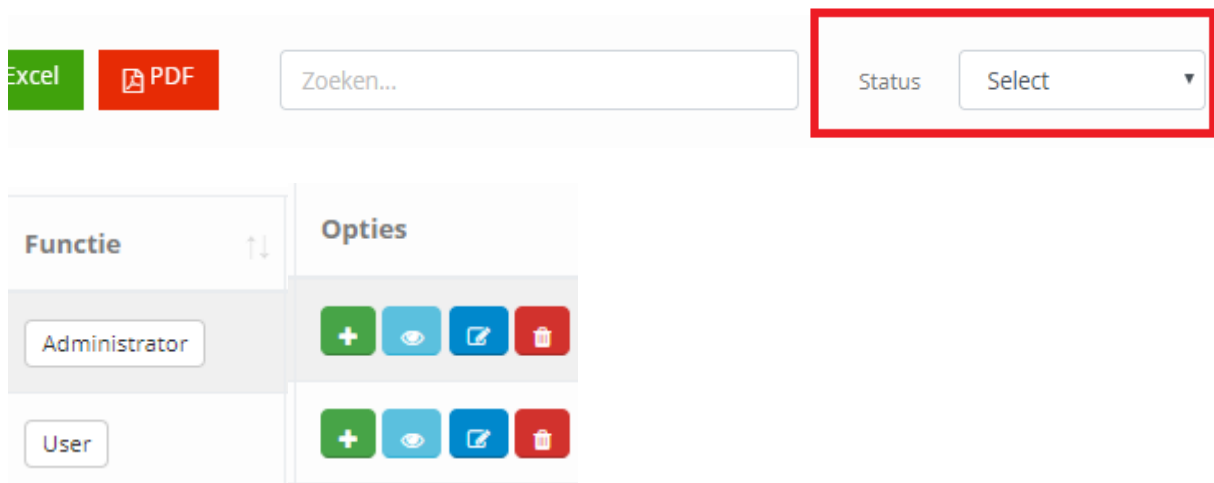
19: On frontend i have a menu button with this right sidemenu please delete that.



20: <http://wijn.uwgratiswebshop.nl/public/admin/logs> i see here at the logs which we removed earlier to <http://wijn.uwgratiswebshop.nl/public/admin/users> new tab. Only “logged-in” what i want is that we gonna “log” all this records: <http://wijn.uwgratiswebshop.nl/public/admin/attach-permissions?id=1>

But here <http://wijn.uwgratiswebshop.nl/public/admin/attach-permissions?id=1> we need to add a lot more things ofcourse because i want each “button / tab / link / etc” on whole website in this log and permission.

To make it more easily i want to group all that records page by page on the same way as the pages in the left sidemenu. We use this “Status” dropdown to show all records or only the records from a page. So what we do we change this name http://wijn.uwgratiswebshop.nl/public/admin/user_status into status and we expand the system that we can choose a page. (Because each page has his own status dropdown). Then we can manage all status on all pages.



When i click on the name “User” for example in the functie column then i get a modal. Delete that modal please. When i click on the “Green +” then i go to the right page for example: <http://wijn.uwgratiswebshop.nl/public/admin/attach-permissions?id=1> i want the same when i click on the name.

21: i`am not sure what is the difference between this page <http://wijn.uwgratiswebshop.nl/public/admin/roles> tab “Toegangen” and this page <http://wijn.uwgratiswebshop.nl/public/admin/attach-permissions?id=6>

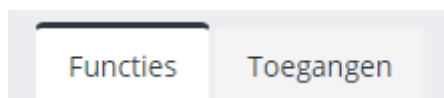
it seems if we can delete that list under tab “Toegangen” and add this list there <http://wijn.uwgratiswebshop.nl/public/admin/attach-permissions?id=6> and i also don't understand how i can add a new button on the database how is that working?

22: Can you check how it is working here <http://wijn.uwgratiswebshop.nl/public/admin/users> i have users and we have google maps. Before i see all users on the maps with his location male has blue pointer and woman pink pointer but now i don't see anything.

23: <http://wijn.uwgratiswebshop.nl/public/admin/users> under tab “Check-in” i don't see anything from export buttons and delete buttons and status dropdown etc. Where are all that buttons under the “Check-in” tab.

24: Check migrations also please and repair them so that our migrations are perfectly working.

25: Please add that 2 tabs which you find here: <http://wijn.uwgratiswebshop.nl/public/admin/roles> also as 2 new tabs on the user page <http://wijn.uwgratiswebshop.nl/public/admin/users>



Then delete the link “Functies” from sidemenu please.

26: Here at bottom <http://wijn.uwgratiswebshop.nl/public/admin/users/1#> you see dropdown “Role” call this “Soort toegang” But we need to take this roles: <http://wijn.uwgratiswebshop.nl/public/admin/roles> each company has his own roles so first we check from which company is this user and then we show all roles from that company only.

27: I`am for example here: <http://wijn.uwgratiswebshop.nl/public/admin/packages> try to edit name on the modal from that package but it goes wrong because i can't click on edit it don't work.

28: <http://wijn.uwgratiswebshop.nl/public/admin/companys> here is my button gone where i can add a new company which link to almost the same page as: <http://wijn.uwgratiswebshop.nl/public/admin/companys/2/edit>