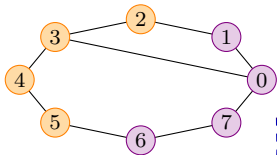
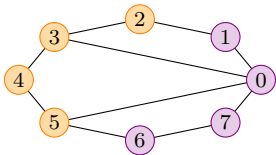
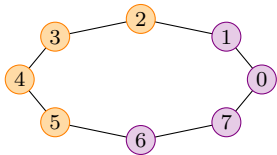


\mathcal{G} $(\lambda_1 \approx 0.2829)$ 

Add
 $(\lambda_1 \uparrow\uparrow)$

 \mathcal{G}^+ $(\lambda_1 \approx 0.3545)$ 

Prune
 $(\lambda_1 \uparrow\uparrow)$

 \mathcal{G}^- $(\lambda_1 \approx 0.2929)$ 

Add
 $(\lambda_1 \downarrow\downarrow)$

 $\widetilde{\mathcal{G}}^+$ $(\lambda_1 \approx 0.2713)$ 