

Credit Card Transaction Report

Date

All

Gender

All


Expenses

All

Revenue and Total Transaction Count by QTR



Revenue by Transaction Type



Total Revenue

55M

Transaction Amount

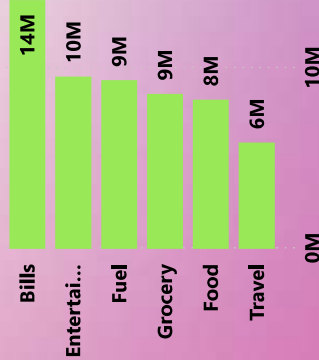
45M

Total Interest

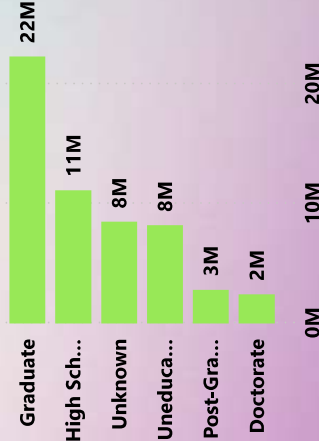
7.84M

card_category	Sum of Revenue	Sum of total_trans_amt	Sum of interest_earned
Blue	46139398	36957875	64,95,887.74
Gold	2454072	2024078	3,73,784.16
Platinum	1135608	953314	1,61,629.05
Silver	5586332	4586746	8,12,081.28
Total	55315410	44522013	78,43,382.23

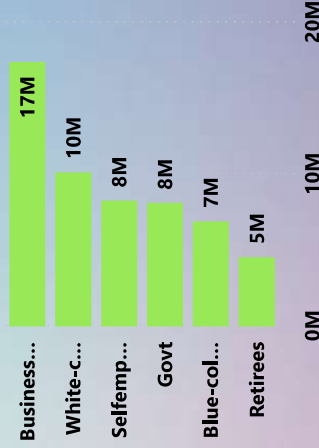
Revenue by Expenditure Type



Revenue by Education



Revenue by Jobs



Revenue by Types of Cards

