

Filter by City

All

Filter by room_class

All

Filter by months

May22

Jun22

Jul22

19

20

21

22

23

24

25

26

27

28

29

30

31

Filter by weeks

Revenue

1.71bn

-0.82

Revpar

7.35K

DSRN

2.53K

Occupancy %

57.87%

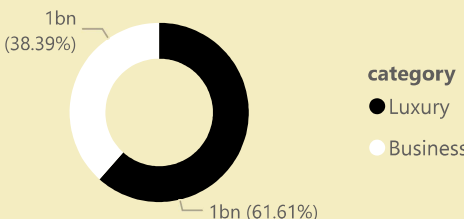
ADR

12.70K

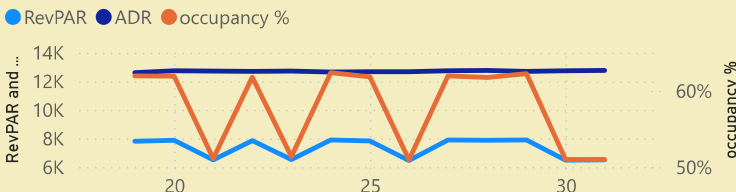
Realisation %

70.15%

revenue by category

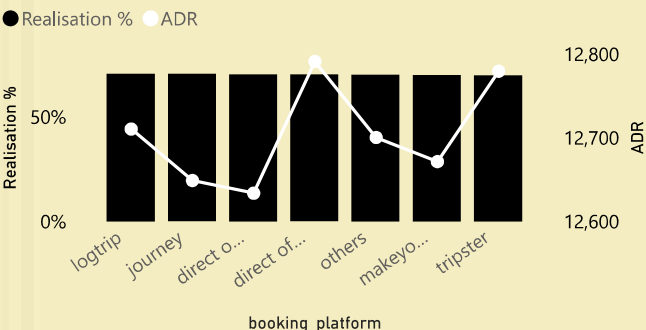


Trend by key metrics



day_type	RevPAR	occupancy %	ADR	Realisation %
weekday	7,101.15	55.99%	12,683.18	69.95%
weekend	7,971.63	62.64%	12,725.49	70.59%
Total	7,347.15	57.87%	12,696.12	70.15%

Realisation % and ADR by booking_platform



property_id	property_name	revenue	ADR	Total Bookings	RevPAR	occupancy %	Realisation %	DBRN	DSRN	DURN	cancel lation %	avg rating
16558	Atliq Grands	36M	11.44K	3153	7.54K	65.91%	70.03%	34.27	52.00	24.00	25.06%	4.25
18563	Atliq Palace	45M	9.48K	4728	5.02K	52.98%	69.63%	51.39	97.00	35.78	25.95%	3.07
18558	Atliq Grands	46M	10.33K	4475	5.52K	53.45%	69.81%	48.64	91.00	33.96	24.98%	3.07
18559	Atliq Exotica	48M	9.10K	5256	4.06K	44.63%	70.61%	57.13	128.00	40.34	24.35%	2.33
17562	Atliq Bay	52M	15.16K	3424	6.80K	44.84%	69.63%	37.22	83.00	25.91	25.44%	2.36
19558	Atliq Grands	54M	12.47K	4371	5.54K	44.40%	70.03%	47.51	107.00	33.27	24.55%	2.36
16560	Atliq City	55M	11.71K	4693	6.29K	53.70%	71.13%	51.01	95.00	36.28	24.12%	3.01
18561	Atliq Blu	56M	8.68K	6458	5.69K	65.60%	70.46%	70.20	107.00	49.46	24.17%	4.25
16562	Atliq Bay	56M	11.71K	4820	6.26K	53.46%	69.29%	52.39	98.00	36.30	25.27%	3.07
16561	Atliq Blu	58M	13.11K	4418	8.63K	65.78%	69.87%	48.02	73.00	33.55	25.51%	4.28
19559	Atliq Exotica	60M	12.76K	4705	6.87K	53.83%	70.84%	51.14	95.00	36.23	24.48%	3.05
Total	Atliq Bay	1709M	12.70K	134590	7.35K	57.87%	70.15%	1,462.93	2,528.00	1,026.21	24.83%	3.62

revenue by wn and category

category ● Business ● Luxury

