

# SKY ROUTE ANALYSIS

Total Cost  
1.12bn

Total Profit  
528.98M

Total Revenue  
1.65bn

AircraftType

Airbus A320

Airbus A321

Airbus A330

Airbus A380

ATR 72

Boeing 737

Boeing 777

Boeing 787

Month

2024-01

2024-02

2024-03

2024-04

2024-05

2024-06

2024-07

2024-08

2024-09

Total Profit by RouteCode



RouteCode

AMD-DEL

AMD-GOI

AMD-ICN

AMD-S...

AMS-H...

AMS-JFK

AMS-KUL

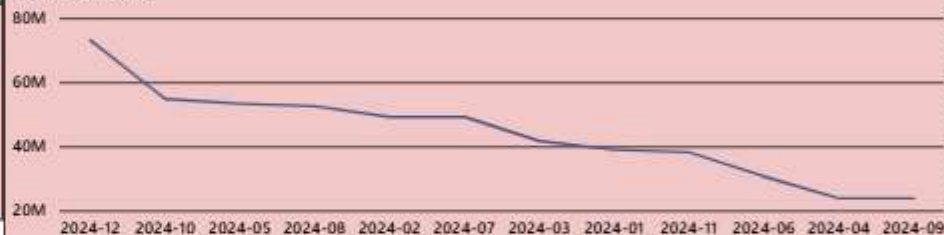
AMS-LHR

AMS-M...

Origin



Monthly Profit



Average of Occupancy %

● Average of Occupancy %



# SKY ROUTE ANALYSIS

Total Cost  
**1.12bn**

Total...  
**528.98M**

Total Revenue  
**1.65bn**

## AircraftType

Airbus A320

Airbus A321

Airbus A330

Airbus A380

ATR 72

Boeing 737

Boeing 777

Boeing 787

## Month

2024-01

2024-02

2024-03

2024-04

2024-05

2024-06

2024-07

2024-08

2024-09

## Monthly Profit

80M

60M

40M

20M

2024-12  
2024-10  
2024-05  
2024-08  
2024-02  
2024-07  
2024-03  
2024-01  
2024-11  
2024-06  
2024-04  
2024-09

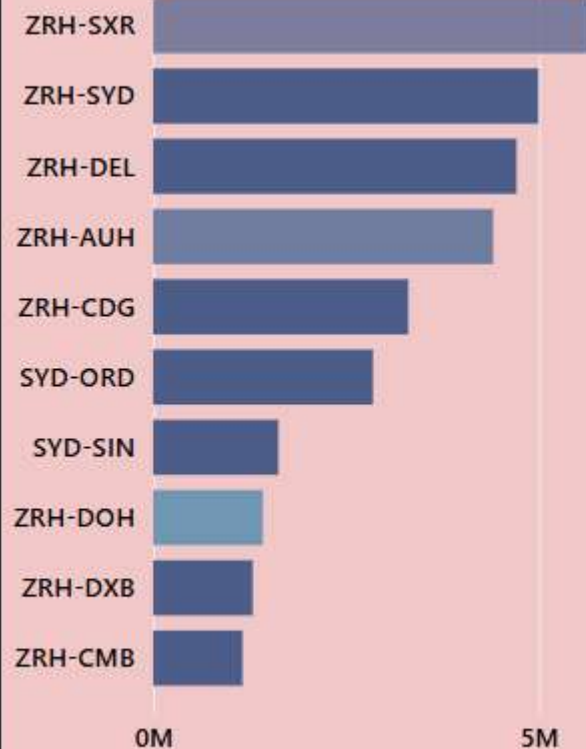
## Total Profit by RouteCode

ZRH-SXR

ZRH-SYD

ZRH-DEL

## Total Profit by RouteCode



RouteCode

AMD DEL

AMD GOI

AMD ICN

### RouteCode

AMD-DEL	AMD-GOI	AMD-ICN
AMD-SYD	AMS-HKG	AMS-JFK
AMS-KUL	AMS-LHR	AMS-MCT

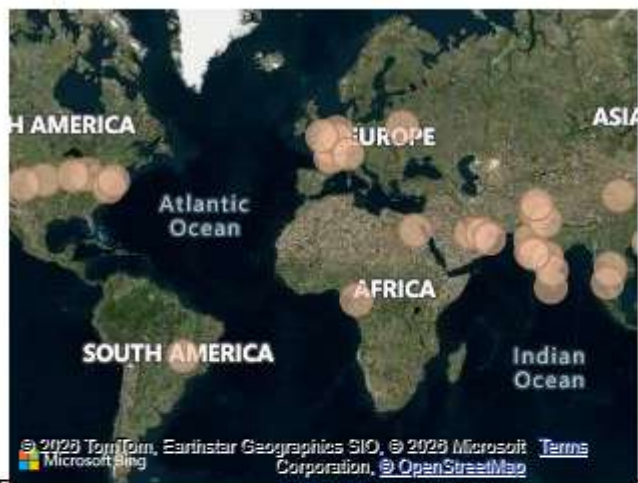
### Origin



### Average of Occupancy %

● Average of Occupancy %

## Origin



## Average of Occupancy %

● Average of Occupancy %



Average of Occupanc...