

HTML AND CSS -CYCLE SHEET 1

NAME: A.SAI PRANAV

REGNO: 19MIS0105

SUB: WEB TECHNOLOGIES

COURSECODE: SWE1008

1)

CODE:

```
<html>
```

```
<head>
```

```
<title>19MIS105</title>
```

```
<style>
```

```
table th{
```

```
    text-align: center;
```

```
}
```

```
table{
```

```
    border-collapse: collapse;
```

```
}
```

```
.left{
```

```
    text-align: left;
```

```
}
```

```
table, th, td {
```

```
    border: 2px solid black;
```

```
    border-collapse: collapse;
```

```

    }
    tr:nth-child(even) {
        background-color: #f2f2f2;
    }
</style>
</head>

<body>
<table>

<tr>
    <th COLSPAN="6"><i>My tech stock picks</i></th>
</tr>

<tr>
    <th class="left">NAME</th>
    <th>SYMBOL</th>
    <th>CURRENT</th>
    <th>52WK HI</th>
    <th>52WK Lo</th>
    <th>P/E RATIO</th>
</tr>

<tr>
    <td class="left">Microsoft</td>
    <td>MSFT</td>
    <td>86-3/8</td>
    <td>119-15/16</td>
    <td>75-1/2</td>

```

<td>56.09</td>
</tr>
<tr>
<td class="left">Cisco Systems</td>
<td>CSCO</td>
<td>72-1/8</td>
<td>82</td>
<td>24-13/16</td>
<td>400.69</td>
</tr>
<tr>
<td class="left">America Online</td>
<td>AOL</td>
<td>63</td>
<td>95-13/16</td>
<td>38-15/32</td>
<td>350.00</td>
</tr>
<tr>
<td class="left">Qwest Communication</td>
<td>Q</td>
<td>44-7/16</td>
<td>66</td>
<td>25-3/4</td>
<td>74.06</td>
</tr>

```
<tr>

<td class="left">Dell Computers</td>

<td>DELL</td>

<td>53-59/64</td>

<td>59-11/16</td>

<td>31-3/8</td>

<td>86.97</td>

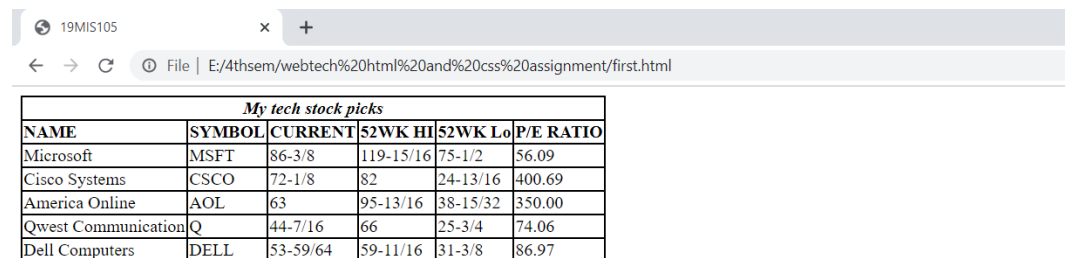
</tr>
```

```
</table>
```

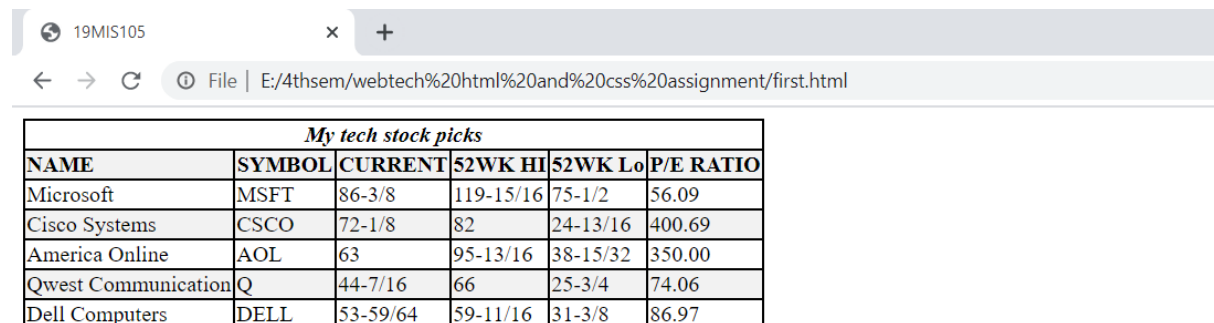
```
</body>
```

```
</html>
```

OUTPUT:



NAME	SYMBOL	CURRENT	52WK HI	52WK Lo	P/E RATIO
Microsoft	MSFT	86-3/8	119-15/16	75-1/2	56.09
Cisco Systems	CSCO	72-1/8	82	24-13/16	400.69
America Online	AOL	63	95-13/16	38-15/32	350.00
Qwest Communication	Q	44-7/16	66	25-3/4	74.06
Dell Computers	DELL	53-59/64	59-11/16	31-3/8	86.97



NAME	SYMBOL	CURRENT	52WK HI	52WK Lo	P/E RATIO
Microsoft	MSFT	86-3/8	119-15/16	75-1/2	56.09
Cisco Systems	CSCO	72-1/8	82	24-13/16	400.69
America Online	AOL	63	95-13/16	38-15/32	350.00
Qwest Communication	Q	44-7/16	66	25-3/4	74.06
Dell Computers	DELL	53-59/64	59-11/16	31-3/8	86.97

2)

CODE:

```
<html>

<head>

<title>19MIS0105</title>

<script>

function displaytime() {

x=getHour();

y=getMin();

z=getSec();

document.getElementById("id1").value=x+" H";

document.getElementById("id2").value=y+" M";

document.getElementById("id3").value=z+" S";

setTimeout(displaytime,1000);

}

function getHour() {

var obj=new Date();

h=obj.getHours();

return h;

}

function getMin() {

var obj=new Date();

h=obj.getMinutes();

return h;

}

function getSec() {

var obj=new Date();

h=obj.getSeconds();

return h;

}
```

```
var slideIndex=0;

imageSlider();

function imageSlider() {

var i;

var slide=document.getElementsByClassName("fade");

for(i=0;i<slide.length;i++)

{

slide[i].style.display="none";

}

slideIndex++;

if(slideIndex>slide.length)

{

slideIndex=1;

}

slide[slideIndex-1].style.display = "block";

setTimeout(imageSlider, 2000);

}

function colorChange() {

var x=document.getElementById("mySelect").value;

document.getElementById("color").style.backgroundColor = x;

var y=document.getElementById("myfont").value;

document.getElementById("color").style.fontFamily=y;

var z=document.getElementById("mySize").value;

document.getElementById("color").style.fontSize=z;

}

</script>

<style>

* {box-sizing:border-box}

body {font-family: Verdana,sans-serif;}

.fade {display:none;

border: 5px solid black;
```

```
height: 360px;
width: 610px;
}
.image {
max-width: 1000px;
position: absolute;
top: 208px;
background-image: url("full.jpg");
padding: 20px;
height: 400px;
width: 650px;
}
#digitalclock
{
background-color: rgba(0,0,0,0.5);
float: right;
position: absolute;
top:70px;
left: 1000px;
padding: 10px;
border-radius: 10px;
}
#digital{
background-image: url(vit.jpg);
background-size: contain;
position: relative;
width: 100%;
padding: 100px;
}
#digitalclock input[type=text]{
height: 50px;
```

```
width: 50px;
border-radius: 5px;
text-align: center;
color: crimson;
background-color: rgba(224, 210, 222, 1);
font-style: italic;
font-size: larger;
}
#color
{
position: absolute;
top: 228px;
left: 658px;
height: 360px;
width: 700px;
padding: 100px;
}
#new{
position: fixed;
background-color: #bbbbbb;
top: 450px;
left: 850px;
padding: 20px;
}
#newtext{
background-color: rgb(227, 179, 248);
margin-top: -70px;
}
</style>
</head>
<body onload=imageSlider();displaytime();>
```



```
<div id="digital">

<div id="digitalclock">

<input id="id1" type="text"><input id="id2" type="text"><input id="id3" type="text">

</div>

</div>

<div class="image" >

<div class="fade">



</div>

<div class="fade">



</div>

<div class="fade">



</div>

</div>

<div id="color" style="background-color: rgb(21, 30, 34); ">

<div id="newtext">

<p style="border: 3px solid black;" id="text"> write something to test the input

</p>

</div>

<form>

<div id="new">

Select Color:
```

```
<input type="color" id="mySelect">

<br>

Select Font:

<select id="myfont">

<option value="Arial" style="font-family: Arial">Arial</option>

<option value=""Baskerville Old Face"" style="font-family: 'Baskerville Old Face'">Baskerville Old
Face</option>

<option value=""Berlin Sans FB Demi"" style="font-family: 'Berlin Sans FB Demi'">Berlin Sans FB
Demi</option>

<option value="Century" style="font-family: Century">Century</option>

<option value=""Javanese Text"" style="font-family: 'Javanese Text'">Javanese Text</option>

</select>

<br>

Size:

<select id="mySize">

<option value="large" >Large</option>

<option value="larger" >Larger</option>

<option value="medium" >Medium</option>

<option value="small">Small</option>

<option value="smaller">Smaller</option>

</select>

<br>

<input type="button" value="click" name="click" onclick="colorChange()">

</div>

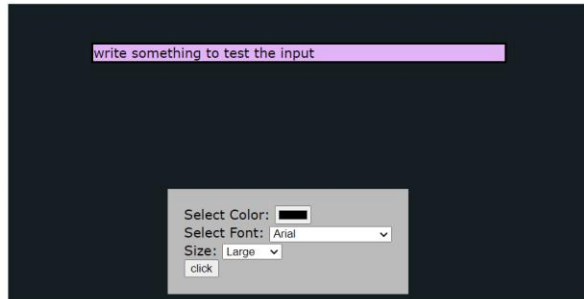

</form>

</div>

</body>

</html>
```

Output:



3)

CODE:

```
<html>
```

```
<head>
```

```
<title>19MIS0105</title>
```

```
<style>
```

```
  .fun{
```

```
    background-color:skyblue;
```

```
  }
```

```
  .boom{
```

```
    background-image: url("https://cdn.pixabay.com/photo/2015/04/23/22/00/tree-736885__340.jpg");
```

```
    background-size: 100%,100%;
```

```
    background-repeat: no-repeat;
```

```
    background-position: center;
```

```
    width: 100%;
```

```
    height: 50%;
```

```
  }
```

```
  form{
```

```
    background-position: center;
```

```
}  
</style>
```

```
<script>
```

```
function validate()
```

```
{
```

```
    if( document.myForm.name.value == "" )
```

```
    {
```

```
        alert( "Please provide your name!" );
```

```
        return false;
```

```
    }
```

```
    if( document.myForm.rad1.value == "" )
```

```
    {
```

```
        alert( "Pizza Topping should be selected" );
```

```
        return false;
```

```
    }
```

```
    if( document.myForm.sauce.value == "0" )
```

```
    {
```

```
        alert( "Pizza Sauce should be selected" );
```

```
        return false;
```

```
    }
```

```
    if(document.myForm.extra1.checked==false && document.myForm.extra2.checked==false )
```

```
    {
```

```
        alert("Please select atleast one of the optional extras");
```

```
        return false;
```

```
    }
```

```
    if( document.myForm.instructions.value == "" )
```

```
    {
```

```
        alert( "Delivery Instructions should not be empty" );
```

```
        return false;
```

```
    }
```

```

        return( true );

    }

</script>
</head>
<body>
    <form name="myForm">
        <fieldset class="boom">
            <legend>pizza sellers</legend>
            <table class="fun" border=1px; align="center">
                <tr><th colspan= "2"><i>Pizza Shop 2.0</i></th></tr>
                <tr>
                    <td>Name</td>
                    <td align=center;>
                        <form><input type="text" name="name" id="name"></form>
                    </td>
                </tr>
                <tr>
                    <td>Pizza Topping</td>
                    <td><ul>

                        <input type="radio" name="rad1" value="1" id="rad1"/>Supreme<br>
                        <input type="radio" name="rad1" value="2" id="rad1"/>Vegetarian<br>
                        <input type="radio" name="rad1" value="2" id="rad1"/>Hawaiian</ul>
                    </td>
                </tr>
                <tr>
                    <td>Pizza Sauce</td>
                    <td>
                        <select name="sauce">

```

```

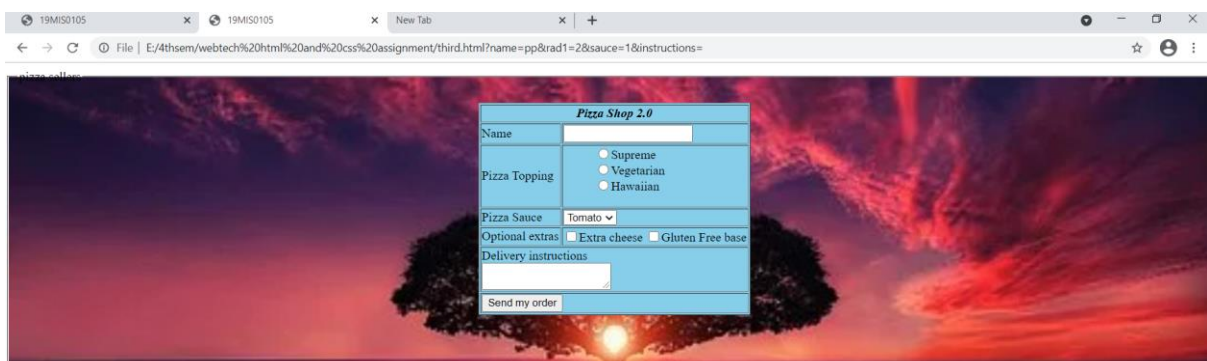
<option value="1" selected="selected">Tomato</option>

<option value="3">chilly</option>
<option value="4">hot</option>
    <option value="5">soy</option></select>
</td>
</tr>
<tr>
    <td>Optional extras</td>
    <td><input type="checkbox" name="extra1">Extra cheese
    <input type="checkbox" name="extra2">Gluten Free base</td>
</tr>
<tr>
    <td colspan="2">Delivery instructions <br> <textarea name="instructions"
maxlength="1000" size="1000"></textarea></td><br>

</tr>
<tr><td colspan="2"><input type="submit" value="Send my order"
onclick="validate()"></td></tr>
</table>
</fieldset>
</form>
</body>
</html>

```

Output:



4)

Code:

```
<html>

<head>

<title>19MIS0105</title>

<script>

function validate()

{

    if(document.myform.sname.value==0)

    {

        alert("Student Name must be filled");

        return false;

    }

    if(!/^[a-zA-Z]+$/.test(document.myform.sname.value))

    {

        alert("Student Name should coontain only alphabets");

        return false;

    }

    if(document.myform.sname.value.length>30)

    {

        alert("Student Name should not exceed 30 characters");

        return false;

    }

    if(document.myform.regno.value==0)

    {

        alert("Register number must be filled");

        return false;

    }

    if(!/^[0-9a-zA-Z]+$/.test(document.myform.regno.value))

    {

        alert("Register number should contain only alphabets and numbers");

    }

}
```

```

        return false;
    }

    if(document.myform.emailid.value=="")
    {
        alert("Email must be filled");
        return false;
    }

    if(!/^([a-zA-Z0-9.!#$%&'*/=?^_`{|}~-]+@[a-zA-Z0-9-]+(?:\.[a-zA-Z0-9-]+)$/.test(document.myform.emailid.value))
    {
        alert("Email must be filled in required format");
        return false;
    }


    if(document.myform.tadd.value==0)
    {
        alert("Temporary Address Must be filled");
        return false;
    }


    if(document.myform.pno.value==0)
    {
        alert("Mobile number must be filled");
        return false;
    }

    if(!/^([0-9]+)$/.test(document.myform.pno.value)){
        alert("Mobile number should contain numbers only");
        return false;
    }

    if(document.myform.pno.value.length<10 || document.myform.pno.value.length>10)
    {

```



```
        alert("Mobile number should contain exactly 10 numbers");
        return false;
    }
}
```

```
function disable()
{
    if(document.myform.add.checked==true)
    {
        document.myform.padd.value=document.myform.tadd.value;
        document.myform.padd.disabled=true;
    }
    else
    {
        document.myform.padd.disabled=false;
        document.myform.padd.value="";
    }
}
```

```
</script>
```

```
</head>
```

```
<body>
```

```
<table align="center" cellspacing="5">
```

```
<form name="myform" method="POST">
```

```
<tr align="center">
```

```
<td colspan="2"><h2><b>Student Registration Form</b></h2></td>
```

```
</tr>
```

```
<tr>
```

```
<td>Student name</td>

<td><input type="text" id="t" name="sname"></td>

</tr><br>

<tr>

<td>Register Number</td>

<td><input type="text" id="t" name="regno"></td>

</tr><br>

<tr>

<td>DOB</td>

<td><input type="date" id="t2" name="dob"></td>

</tr><br>

<tr>

<td>Program</td>

<td><input type="text" id="t" name="prgm"></td>

</tr><br>

<tr>

<td>Email id</td>

<td><input type="text" id="t" name="emailid"></td>

</tr><br>

<tr>

<td>Temporary Address:</td><td><input id="tempadd" type="text"
name="tadd"></td>

</tr><br>

<tr>

<td>Permanent Address:</td><td><input id="permadd" type="text"
name="padd"></td>

<td><input id="check" type="checkbox" name="add" onclick="disable();">Same as
temporary address</td>

</tr><br>

<tr>

<td>Phone number</td>

<td><input type="text" id="t" name="pno"></td>
```

```

        </tr><br>

        <tr>

            <td colspan="2" align="center"><br><br>

            <button type="submit" onclick="validate()">Submit</button></td>

        </tr>

    </form>

</table>

```

```

</body>

</html>

```

Output:

The screenshot shows a web browser window with the address bar displaying "19MIS0105" and "E:/4thsem/session.html". A modal dialog box is open, displaying the message "This page says: Mobile number must be filled" with an "OK" button. Below the dialog, the "Student Registration Form" is visible. The form contains the following fields and values:

- Student name: pranav
- Register Number: 19MIS105
- DOB: 09-12-2021
- Program: MIS
- Email id: addikampranav39@gmail.com
- Temporary Address: andhrapradesh
- Permanent Address: (empty) ☐ Same as temporary address
- Phone number: (empty)

A "Submit" button is located at the bottom of the form.

5)

Code:

```

<html>

<head>

    <title>19MIS0105</title>

</script>

function validateform(){

var x= document.forms["myform"]["name"].value;

nvali(x);

var y=document.forms["myform"]["address"].value;

```

```
advali(y);

var z=document.forms["myform"]["mail"].value;

evali(z);

var a=document.forms["myform"]["country"].selectedIndex;

avali(a);

var b=document.forms["myform"]["grivnat"].selectedIndex;

bvali(b);

gvali(b);

}

function nvali(x){

if(x==""){

alert("name is mandatory");

return false;

}

document.getElementById("outtab").rows[1].cells[1].innerHTML=x;

return true;

}

function advali(y){

if(y==""){

alert("address is mandatory");

return false;

}

document.getElementById("outtab").rows[2].cells[1].innerHTML=y;

return true;

}

function evali(z){

if(z==""){

alert("email is mandatory");

return false;

}

document.getElementById("outtab").rows[4].cells[1].innerHTML=z;
```

```

return true;
}
function avalid(a){
if(a>0){
document.getElementById("outtab").rows[3].cells[1].innerHTML=myform.country.options[a].text;
return true;
}
else{
alert("Select country");
return false;
}
}
function bvalid(b){
if(b>0){
document.getElementById("outtab").rows[5].cells[1].innerHTML=myform.grievance.options[b].text;
return true;
}
else{
alert("Select grievance nature");
return false;
}
}
function gvalid(b){
if(myform.grievance.options[b].text=="no grievances"){
document.getElementById("ppp").innerHTML="no grievances";
return true;
}
}
function myfunc(){

```

```
validateform();
}
</script>
</head>
<body>
<form name="myform" onsubmit="return validateform()" method="post">
<table border="2">
<tr>
<td>
Name of customer :
</td>
<td>
<input type="Text" name="name" />
</td>
</tr>
<tr>
<td>
Address :
</td>
<td>
<Textarea name="address"></Textarea>
</td>
</tr>
<tr>
<td>
Telecom Circle :
</td>
<td>
<select size="1" name="country">
<option value="a">andamannicobar</option>
<option value="an">andrapradesh</option>
```

```
<option value="as">assam</option>
<option value="bi">bihar</option>
<option value="ch">chhattisgarh</option>
<option value="che">chennai</option>
<option value="gu">gujarat</option>
<option value="hi">himachalpradesh</option>
<option value="ca">calcutta</option>
<option value="ha">haryana</option>
<option value="ja">jarkhand</option>
<option value="jk">jammu and kashmir</option>
<option value="kl">kerala</option>
<option value="ka">karnataka</option>
<option value="mh">maharastra</option>
<option value="mp">madhyapradesh</option>
<option value="n1">north east1</option>
<option value="n2">north east2</option>
<option value="o">odisha</option>
<option value="p">punjab</option>
<option value="r">rajasthan</option>
<option value="TN" selected>TAMILNADU</option>
<option value="u1">up east</option>
<option value="u2">up west</option>
<option value="ut">utranchal</option>
<option value="wb">west bengal</option>
</select>

</td>

</tr>

<tr>

<td>

E-mail :

</td>
```

```

<td>

<input type="email" name="mail"/>

</td>

</tr>

<tr>

<td>

Grievance Nature :

</td>

<td>

<select name="grivnat"><option value="hugebill">huge bills for limited
mobile
usage</option><option value="roamchr">roaming
charges</option><option
value="fsd">frequent service disruption</option></select>

</td>

</tr>

<tr >

<td align="center" colspan="2">

<input type="submit" name="submit" value="submit">

</td>

</tr>

</table>

</form>

<br>

<br>

<p id="ppp"></p>

<br>

<table id="outtab" border="1">

<tr>

<td colspan="2">form output</td>

</tr>

```



```
<tr>
<td>Name</td>
<td></td>
</tr>
<tr>
<td>Address</td>
<td></td>
</tr>
<tr>
<td>Telecom circle</td>
<td></td>
</tr>
<tr>
<td>Email id</td>
<td></td>
</tr>
<tr>
<td>Greivance</td>
<td></td>
</tr>
</table>
<button onclick="myfunc()">Display</button>
</body>
</html>
```

Output:

19MIS0105 x +

File | E:/4thsem/webtech%20html%20and%20css%20assignment/fifth.html

Name of customer :	pranav
Address :	somnath nagar
Telecom Circle :	andrapradesh
E-mail :	addikampranav39@gmail.com
Grievance Nature :	huge bills for limited mobile usage
submit	

form output	
Name	pranav
Address	somnath nagar
Telecom circle	undefined
Email id	addikampranav39@gmail.com
Grievance	
Display	

19MIS0105 x +

File | E:/4thsem/webtech%20html%20and%20css%20assignment/fifth.html

Name of customer :	pranav
Address :	somnath nagar
Telecom Circle :	andrapradesh
E-mail :	
Grievance Nature :	huge bills for limited mobile usage
submit	

This page says
email is mandatory

OK

form output	
Name	
Address	
Telecom circle	
Email id	
Grievance	
Display	

6)

Code:

Six.html:

```
<html>

<frameset rows="20%,*">

<frame src="RAILWAYHEADING.HTML">

<frameset cols="20%,*">

<frame src="leftframe.html" name="left">

<frame src="ticketbooking.html" name="right">

</frameset>

</frameset>

</html>
```

Leftframe.html:

```
<html>

<head>

</head>

<body>

<a href="ticketbooking.html" target="right"> Book Ticket </a><br/>

<a href="check.html" target="right"> Check Availability </a><br/>

</body>

</html>
```

Railwayheading.html:

```
<html>

<head>

<style>

h1

{

text-align:center;

text-transform: capitalize;

text-align: center;

}

</style>

</head>

<body>

<h1>

<font color="lime">online railway reservation system

</font></h1>

</body>

</html>
```

Ticketbooking.html:

```
<html>

<head>

<title>
```

tic booking

</title>

<style>

th,td

{

font-size:25px;

}

</style>

<script>

function fun1(){

var x=document.getElementById("from1").value;

var y=document.getElementById("to1").value;

var z=document.getElementById("passenger").value;

if(z=="")

{

alert("enter number of passengers");

return false;

}

if(z>0&& z<=5)

{

document.getElementById("a").innerHTML="your ticket from "+x+" to "+y+" confirmed. ";

}

else

{

alert("tickets not available");

}

}

</script>

</head>

<body>

<form>

```

<table align="center" cellpadding="10" cellspacing="10">

<tr>

<td>From</td>

<td><input type="text" id="from1" required /></td>

</tr>

<tr>

<td>To</td>

<td><input type="text" id="to1" required /></td>

</tr>

<tr>

<td>Tranin Name</td>

<td>

<Select name="dropdown" required>

<option value="sabari" > sabari </option>

<option value="venkatadri"> venkatadri </option>

<option value="narayanadri" > narayanadri </option></select></td>

</tr>

<tr>

<td>Couch Number</td>

<td>

<Select required>

<option value="s1" > s1 </option>

<option value="s2"> s2 </option>

<option value="s3" > s3 </option></select></td>

</tr>

<tr>

<td>Date</td>

<td><input type="Date" name="Date" required /></td>

</tr>

<tr>

<td>Timming</td>

```

```

<td><input type="text" name="Timming" required /></td>

</tr>

<tr>

<td>Gender:</td>

<td>

<Select name="dropdown" required >

<option value="male" > male </option>

<option value="female"> female </option>

</select></td>

</tr>

<tr>

<td>No of passenger</td>

<td><input type="text" id="passenger" required /></td>

</tr>

<tr>

<td>

<input type="submit" name="submit" value="submit"/>

</td>

<td>

<input type="reset" name="reset" value="reset"/>

</td>

</tr>

<tr>

<td>

</td>

</tr>

</table>

</form>

<button onclick="fun1()" style="margin-left:650px" >Confirm</button><br/><br/>

<p id="a"> </p>

</body>

</html>

```

Check.html:

```
<html>
```

```
<head>
```

```
</head>
```

```
<body>
```

```
<p>
```

To check the availability of train please select the train name and number of passengers in Ticket booking</p>

```
</body>
```

```
</html>
```

Output:

The screenshot shows a web browser window with the title 'six.html'. The address bar shows the file path 'E:/4thsem/webtech%20html%20and%20css%20assignment/six.html'. The page content is titled 'Online Railway Reservation System' in green text. Below the title, there is a form with the following fields and controls:

- From:** Text input field.
- To:** Text input field.
- Tranin Name:** Dropdown menu with 'sabar' selected.
- Couch Number:** Dropdown menu with 's1' selected.
- Date:** Text input field with a date picker icon.
- Timming:** Text input field.
- Gender:** Dropdown menu with 'male' selected.
- No of passenger:** Text input field.
- Buttons:** 'submit', 'reset', and 'Confirm' buttons.

On the left side of the form, there are two links: 'Book Ticket' and 'Check Availability'.

Online Railway Reservation System

[Book Ticket](#)
[Check Availability](#)

To check the availability of train please select the train name and number of passengers in [Ticket booking](#)