

HR ANALYTICS DASHBOARD

Associates
Degree

Bachelor's
Degree

Doctoral
Degree

High School

Master's
Degree

Overall Employees

398

Attrition

58

Attrition Rate

14.57%

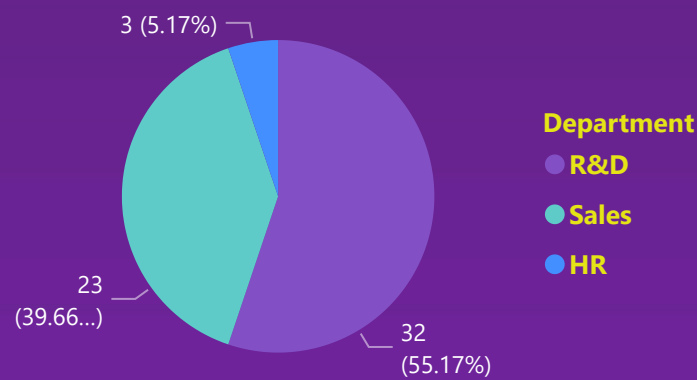
Active Employees

340

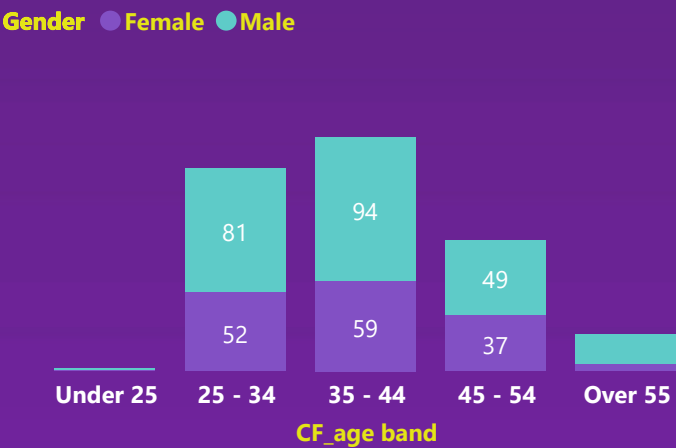
Average Age

39

Department wise Attrition



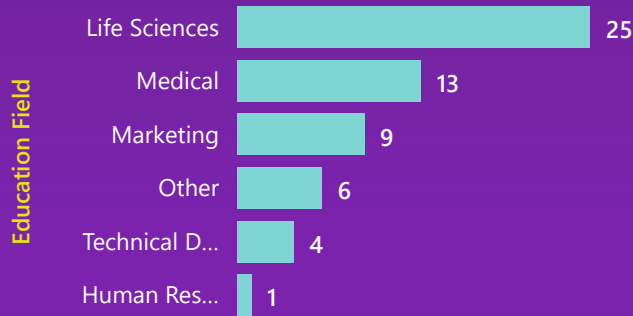
Number of Employee by Age Group



Job Satisfaction Rating

Job Role	1	2	3	4	Total
Healthcare Representative	5	8	18	13	44
Human Resources	1	3	5	1	10
Laboratory Technician	13	9	22	14	58
Manager	8	8	6	7	29
Manufacturing Director	8	5	14	11	38
Research Director	2	5	10	6	23
Research Scientist	14	13	20	32	79
Sales Executive	21	14	27	39	101
Sales Representative	2	2	5	7	16

Education Field Wise Attrition



Attrition Rate by Gender for Different Age Groups

