



Finance Dashboard

Jul-23

Select..

2021

2022

2023

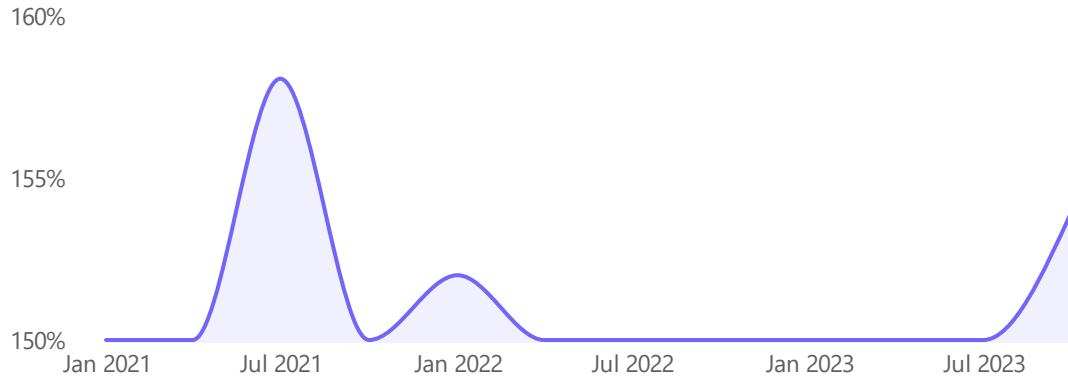
2024

Income By Date

Expenses

Income

Savings



4.1%

Income Gr

₦ 2M

Income



25.5%

Expense Gr

78%

Expense...



27.5%

Ex_vs_Sv

22%

Savings%



78.6%

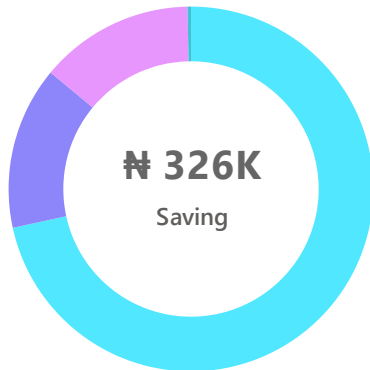
Savings_Gr

₦ 326K

Saving



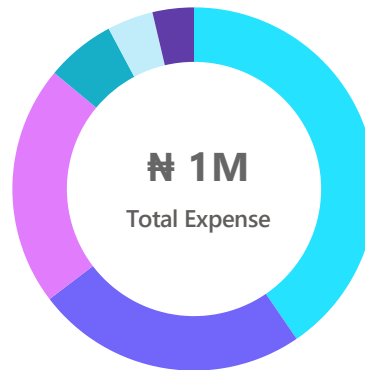
Savings



Component

- Mutual fun...
- Emergency...
- Fixed Depo...
- Liquid Cash

Expense



Component

- House Rent
- Groceries ...
- EMIs
- Health
- Leisure
- Shopping

Type

	2021	2022	2023
Income	392000	465000	593000
Salary	380000	420000	533000
Source 2	12000	45000	60000
Expense	287500	356000	494000
House Rent	132000	150000	180000
Groceries & Food	74000	91000	112000
EMIs	40000	77000	124000
Health	12000	21000	37000
Leisure	16500	12000	18500
Shopping	13000	5000	22500
Savings	104500	109000	99000
Total	784000	930000	1186000

