



PARCH AND POSEY PAPER STORE

ORDERS REPORT

Paper_type

Year



6,892

ORDERS



3.68M

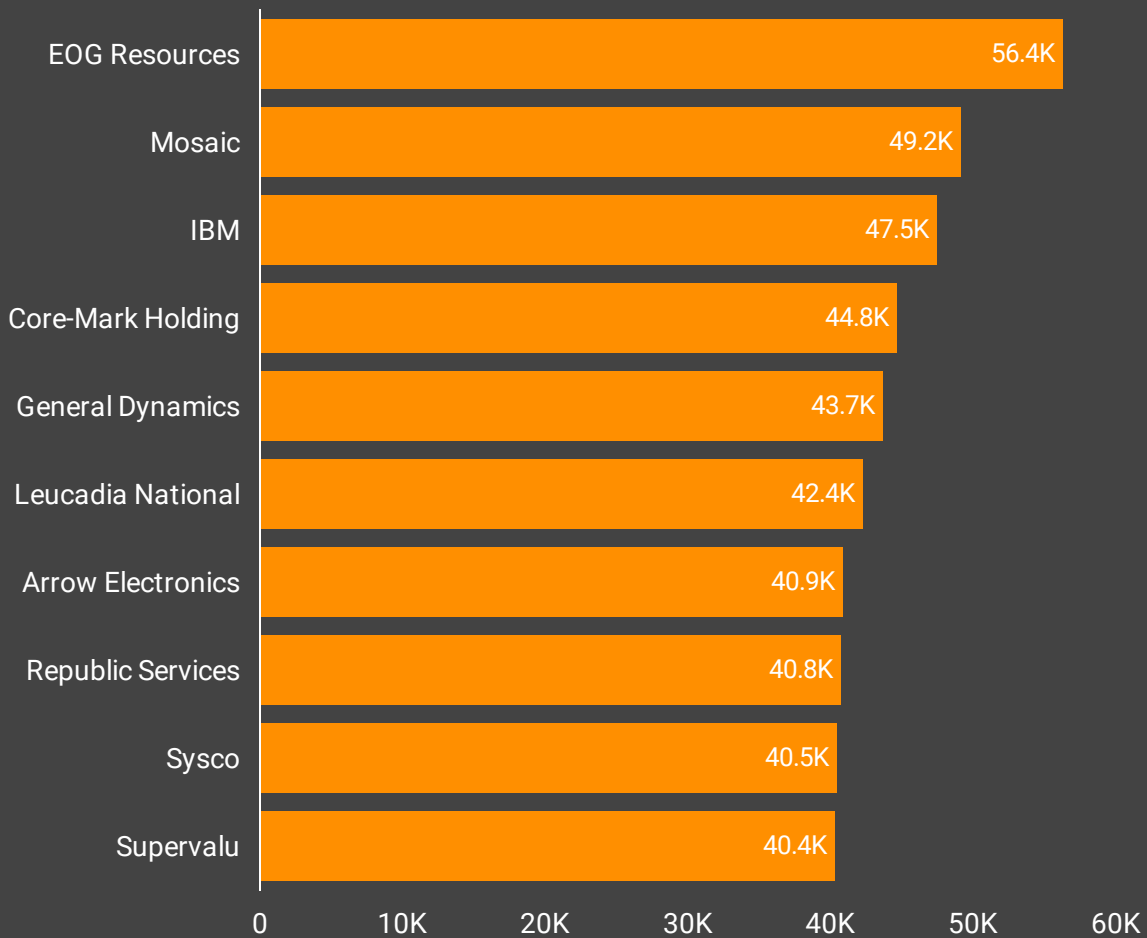
UNITS OF PAPER



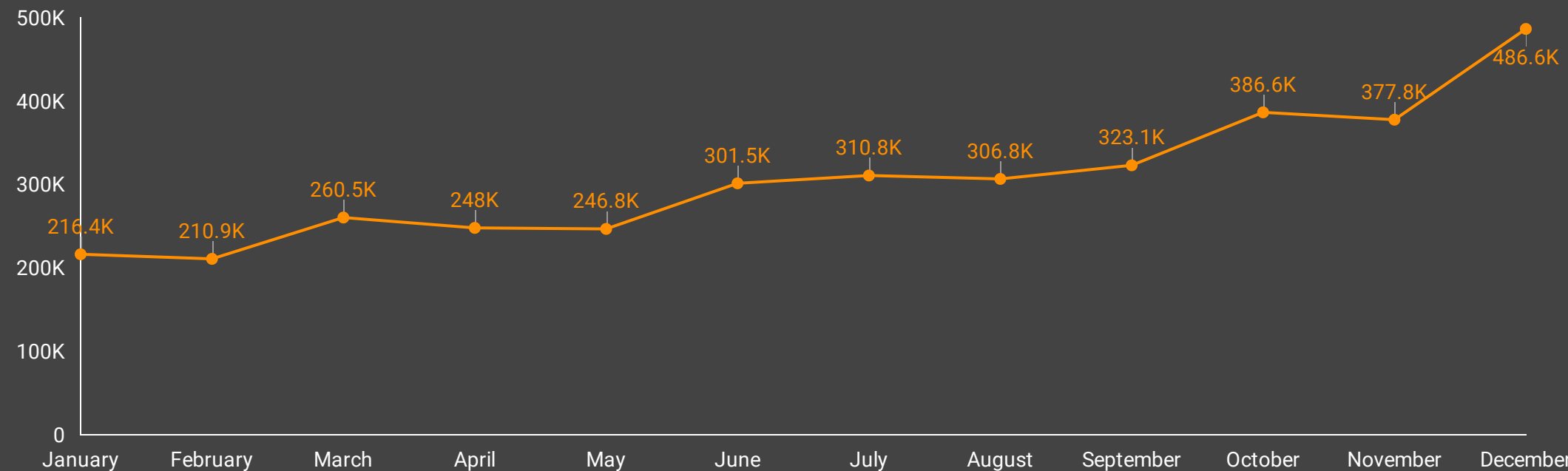
\$23.14M

TOTAL COST

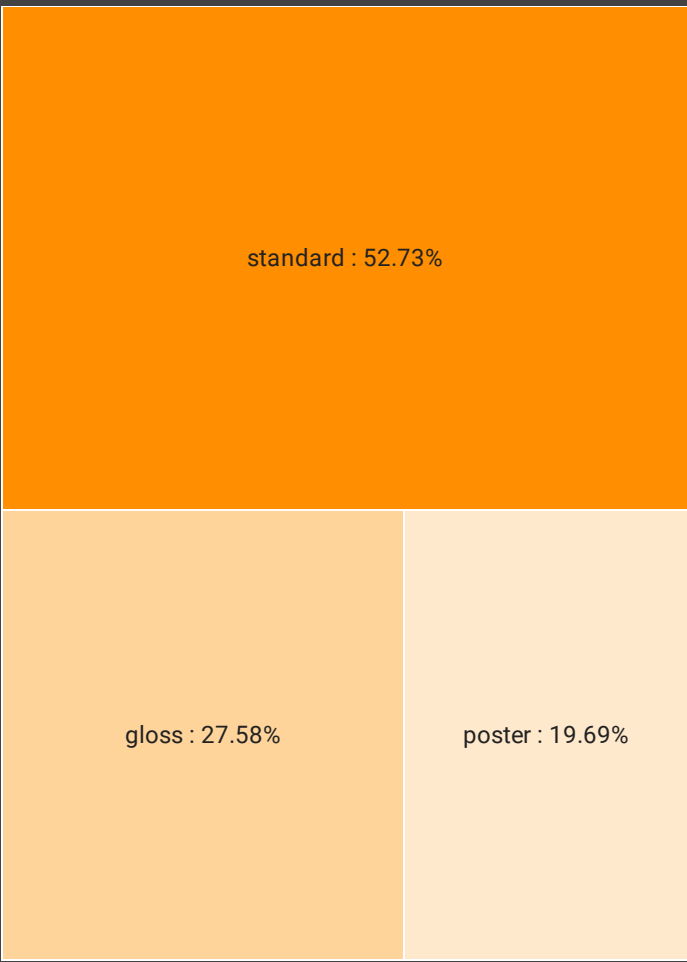
TOP 10 COMPANIES BY UNITS ORDERED



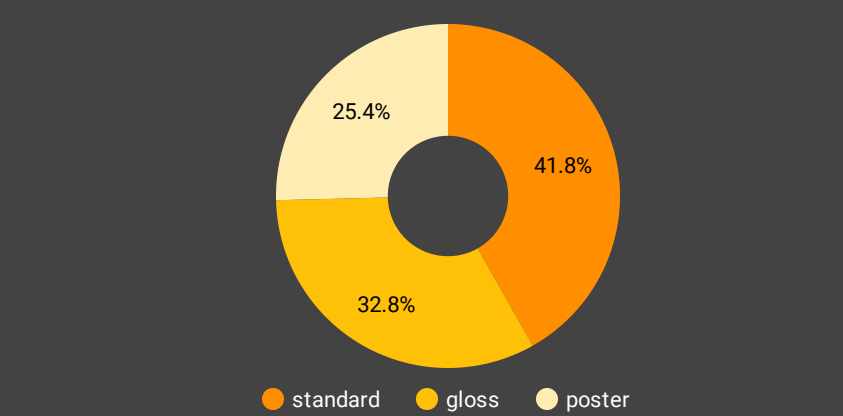
TOTAL UNITS ORDERED BY MONTH



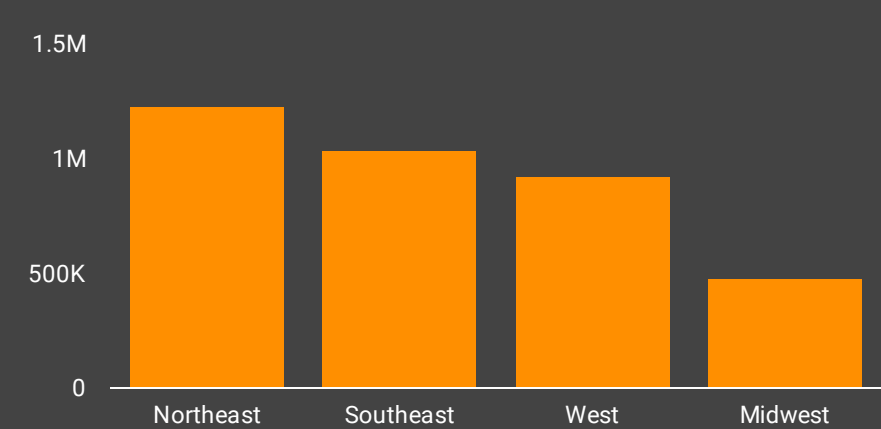
PERCENTAGE OF TOTAL UNITS ORDERED BY PAPER-TYPE



PERCENTAGE OF TOTAL COST BY PAPER TYPE



TOTAL UNITS ORDERED BY REGION



COMPANIES DETAILS BY TOTAL COST

	Account_name	Website	Sales_rep	Total_amount	
1.	EOG Resources	www.eogresources.com	Arica Stoltzfus	382.87K	
2.	Mosaic	www.mosaicco.com	Elwood Shutt	345.62K	
3.	IBM	www.ibm.com	Necole Victory	326.82K	
4.	General Dynamics	www.generaldynamics.com	Tia Amato	300.69K	
5.	Republic Services	www.republicservices.com	Brandie Riva	293.86K	
6.	Leucadia National	www.leucadia.com	Vernita Plump	291.05K	
7.	Arrow Electronics	www.arrow.com	Charles Bidwell	281.02K	
8.	Sysco	www.sysco.com	Tia Amato	278.58K	
9.	Supervalu	www.supervalu.com	Calvin Ollison	275.29K	
10.	Archer Daniels Midland	www.adm.com	Gianna Dossey	272.67K	
11.	Western Digital	www.westerndigital.com	Nelle Meaux	269.16K	
12.	Pacific Life	www.pacificlife.com	Dawna Agnew	255.32K	
13.	DISH Network	www.dish.com	Dorotha Seawell	253.64K	
14.	Fluor	www.fluor.com	Earlie Schleusner	251.30K	
15.	United States Steel	www.usteel.com	Earlie Schleusner	244.70K	