

Summary20212022

Year

2016

2022

Total Amount Transacted

\$435.25M

Total Number of Transaction

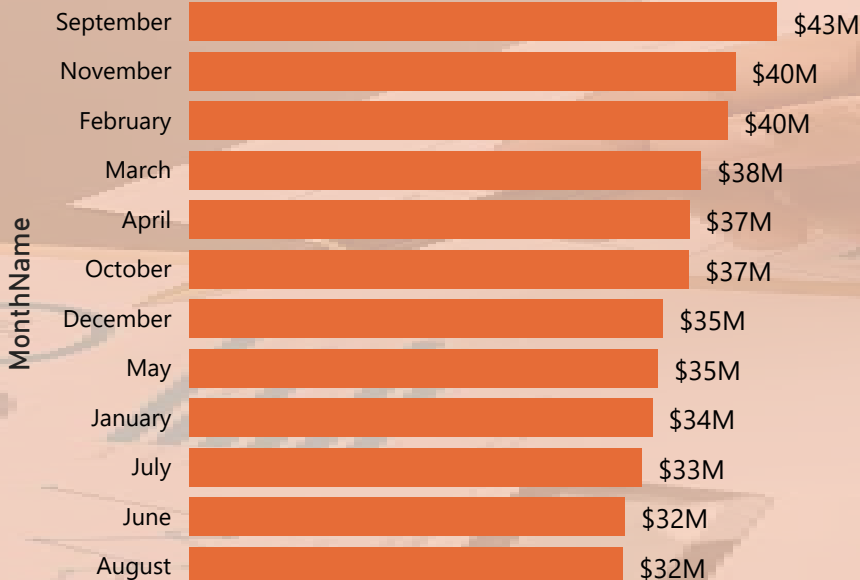
1.05M

Total Number of Merchant

199.38K

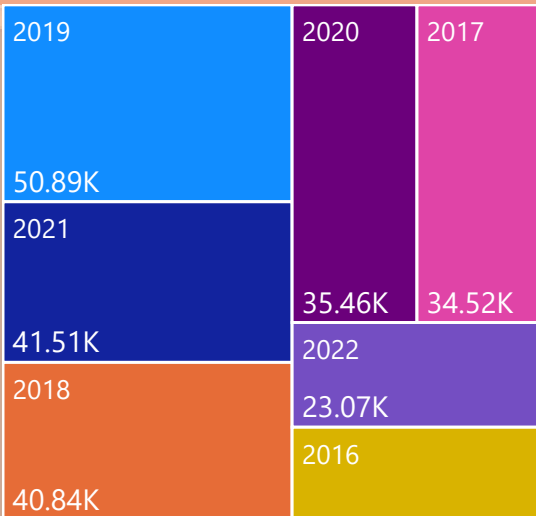
Delaware State Employees Credit Card Transaction Analysis

Sum of MERCHANDISE_AMT by MonthName

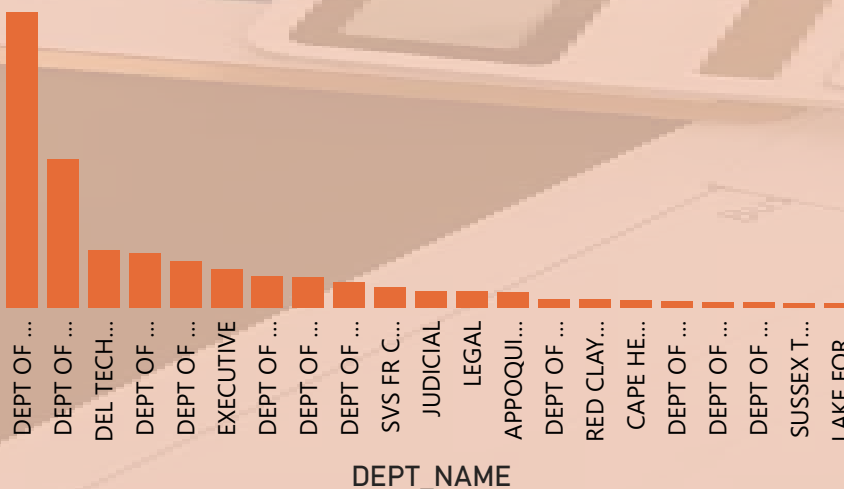


CAT_DESCR	Sum of MERCHANDISE_AMT	MCount
Womens Ready To Wear Stores	\$23,937.1	174
Womens Accessory And Specialty Stores	\$7,318.18	46
Wig And Toupee Shops	\$1,898.09	20
Wholesale Clubs	\$836,452.01	6188
Welding Repair	\$74,277.64	107
Video Game Arcades-Establishments	\$15,397.7	50
Video Entertainment Rental Stores	\$860.26	77
Video Amusement Game Supplies	\$10,362.86	63
Veterinary Services	\$320,950.38	1155
Variety Stores	\$277,961.54	4629
Utlts-Elctrc Gas Heating Oil Sanitary Water	\$12,170,006.45	17028
Typewriter Stores-Rentals Sales Service	\$238.5	1
Total	\$435,246,684.78	1048575

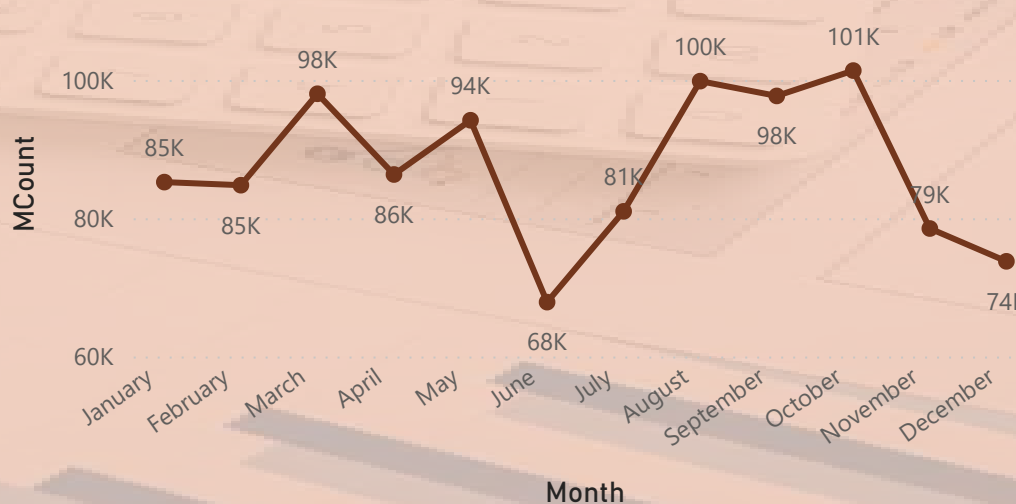
Number of MERCHANT by Year



Department wise Spending



Merchant Count by Month



Summary 2021 2022

Year

2021

2021

Total Amount Transacted

\$72.13M

Total Number of Transaction

153.81K

Total Number of Merchant

41.51K

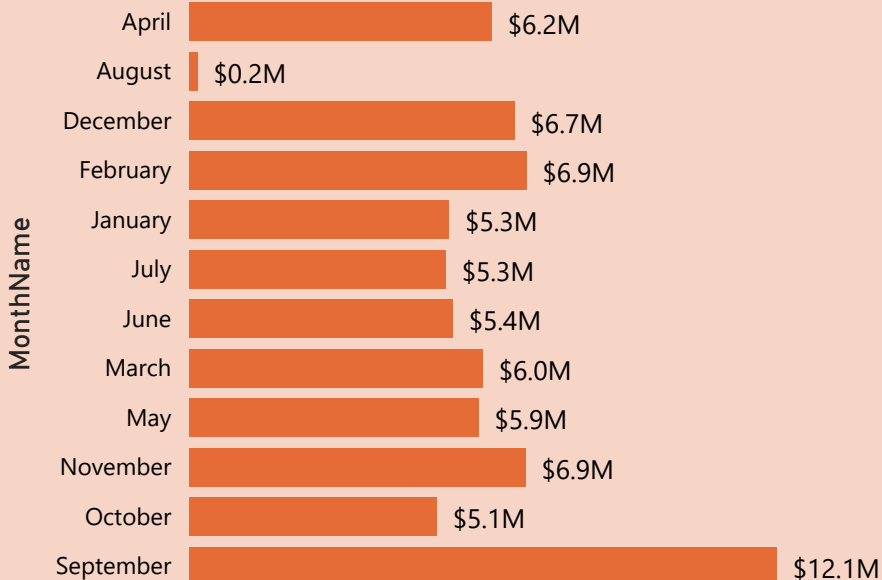
Number of MERCHANT by Year

2021

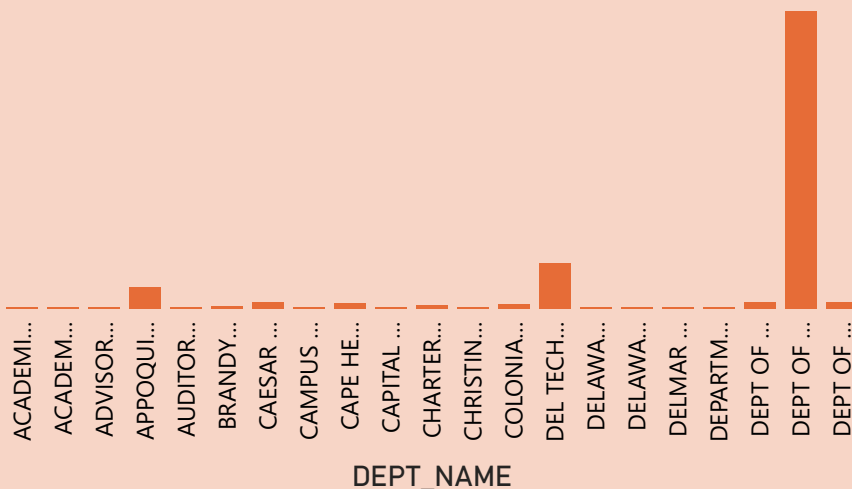
41.51K

Delaware State Employees Credit Card Transaction Analysis

Sum of MERCHANDISE_AMT by MonthName

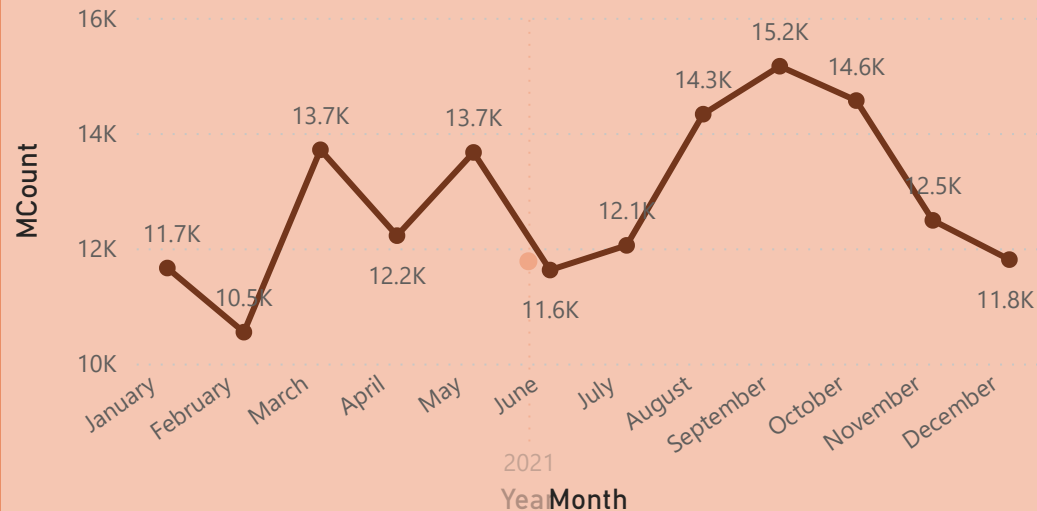


Department wise Spending



CAT_DESCR	Sum of MERCHANDISE_AMT	MCount
Accessory And Apparel Stores-Miscellaneous	\$54,012.36	158
Accounting Auditing And Bookkeeping Services	\$16,647	35
Advertising Services	\$604,403.6	1486
Agricultural Cooperatives	\$111,568.09	238
Air Conditioning And Refrigeration Repair Shops	\$10,428	16
Airline	\$361,173.23	1667
Alterations Mending Seamstresses Tailors	\$34,346.14	58
Amusement Parks Carnivals Circus Fortune Tellers	\$5,188.01	14
Antique Reproduction Stores	\$2,250	4
Antique Shops-Sales Repairs	\$45.43	1
Protection Services		
Total	\$72,126,016.54	153812

Merchant Count by Month



Summary20212022

Year

2022

2022

Total Amount Transacted

\$36.76M

Total Number of Transaction

74.46K

Total Number of Merchant

23.07K

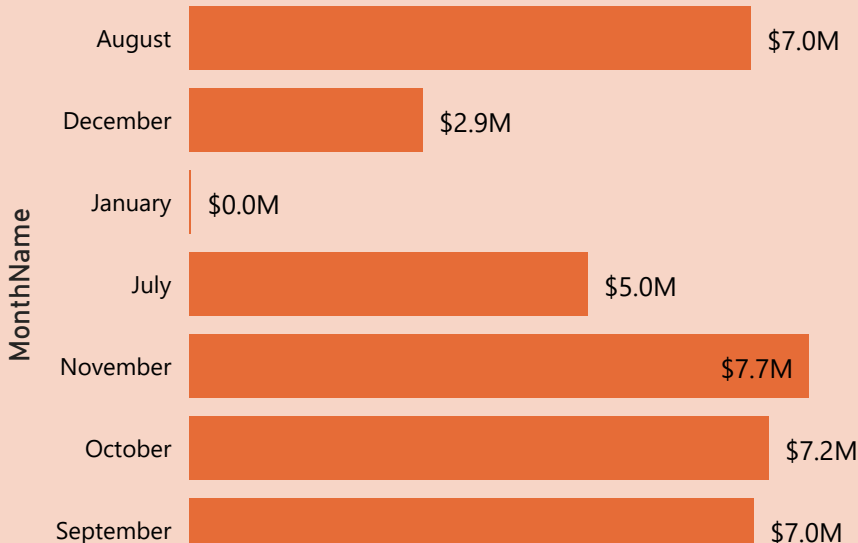
Number of MERCHANT by Year

2022

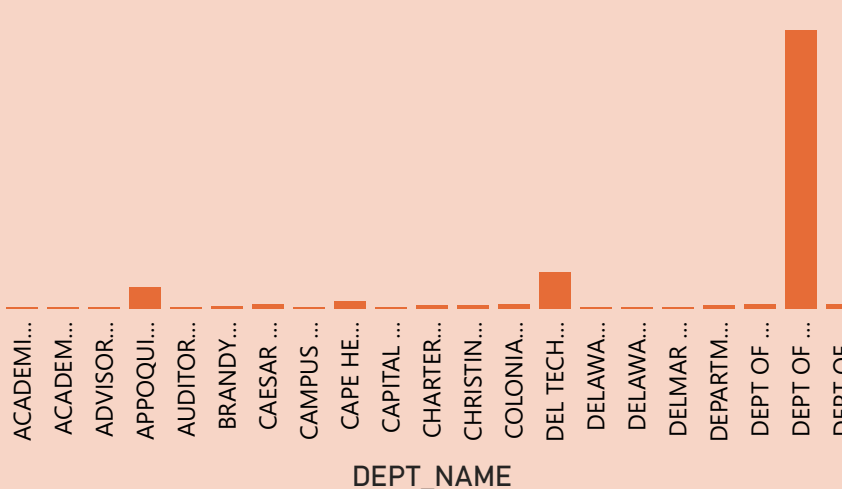
23.07K

Delaware State Employees Credit Card Transaction Analysis

Sum of MERCHANDISE_AMT by MonthName



Department wise Spending



CAT_DESCR	Sum of MERCHANDISE_AMT	MCount
Accessory And Apparel Stores-Miscellaneous	\$19,027.14	92
Accounting Auditing And Bookkeeping Services	\$11,575.7	15
Advertising Services	\$254,111.25	471
Agricultural Cooperatives	\$44,435.39	85
Air Conditioning And Refrigeration Repair Shops	\$3,610.55	6
Airline	\$641,401.45	1947
Alterations Mending Seamstresses Tailors	\$12,117.13	29
Ambulance Services	\$161.43	2
Amusement Parks Carnivals Circus Fortune Tellers	\$108,829.75	37
Antique Reproduction Stores	\$474.65	2
Total	\$36,757,464.57	74464

Merchant Count by Month

