

BANK LOAN REPORT | SUMMARY



Menu

Summary

Overview

Details

Purpose

All

Grade

All

State

All

Total Loan Applications

38.6K

MTD

4.3K

MoM

6.5%

Total Funded Amount

\$435.8M

MTD

\$54.0M

MoM

11.5%

Total Amount Received

\$473.1M

MTD

\$58.1M

MoM

13.7%

Average Interest Rate

12.05%

MTD

12.4%

MoM

3.4%

Average DTI

13.33%

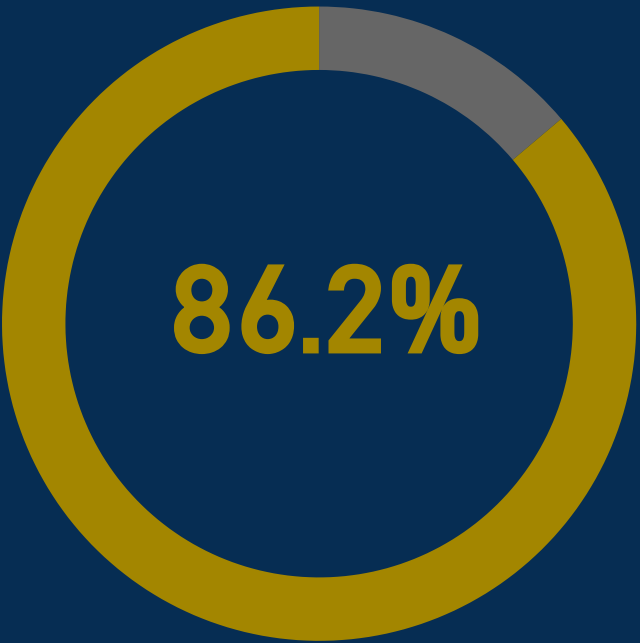
MTD

13.7%

MoM

2.7%

GOOD LOAN ISSUED



Good Loan Applications

\$33.2K

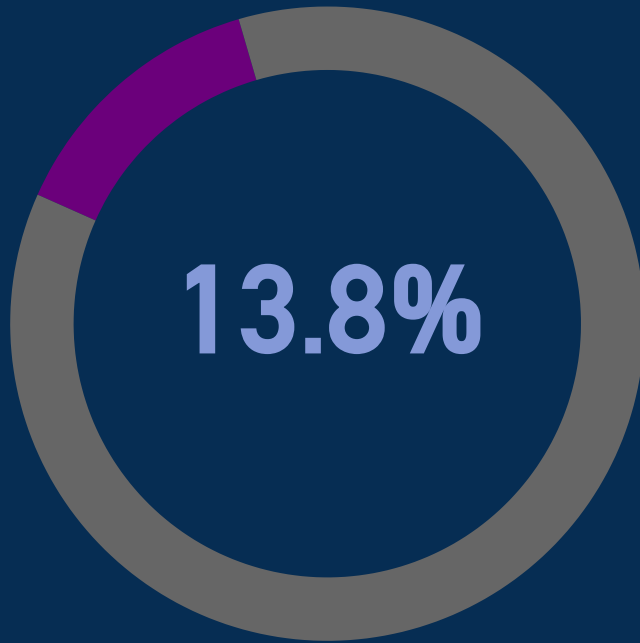
Good Loan Funded Amount

\$370.2M

Good Loan Total Received

\$435.8M

BAD LOAN ISSUED



Bad Loan Applications

\$5.3K

Bad Loan Funded Amount

\$65.5M

Bad Loan Received

\$37.3M

LOAN STATUS

Loan Status	Total Loan Applications	Total Funded Amount	Total Amount Received	MTD(TFA)	MTD(TAR)	Avg Interest Rate	Avg DTI
Current	1098.0	\$18,866,500.0	\$24,199,914.0	\$3,946,625.0	\$4,934,318.0	15.10%	14.72%
Charged Off	5333.0	\$65,532,225.0	\$37,284,763.0	\$8,732,775.0	\$5,324,211.0	13.88%	14.00%
Fully Paid	32145.0	\$351,358,350.0	\$411,586,256.0	\$41,302,025.0	\$47,815,851.0	11.64%	13.17%
Grand Total	38576.0	\$435,757,075.0	\$473,070,933.0	\$53,981,425.0	\$58,074,380.0	12.05%	13.33%

BANK LOAN REPORT | OVERVIEW



Menu

Summary

Overview

Details

Good vs Bad Loan

All

Grade

All

State

All

Total Loan Applications

38.6K

MTD

4.3K

MoM

6.5%

Total Funded Amount

\$435.8M

MTD

\$54.0M

MoM

11.5%

Total Amount Received

\$473.1M

MTD

\$58.1M

MoM

13.7%

Average Interest Rate

12.05%

MTD

12.4%

MoM

3.4%

Average DTI

13.33%

MTD

13.7%

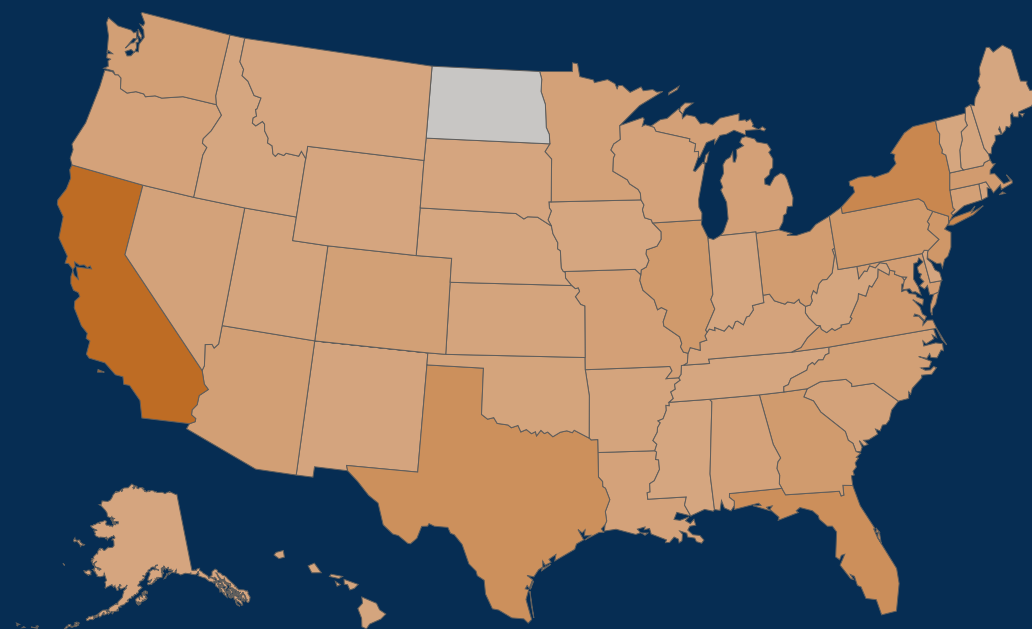
MoM

2.7%

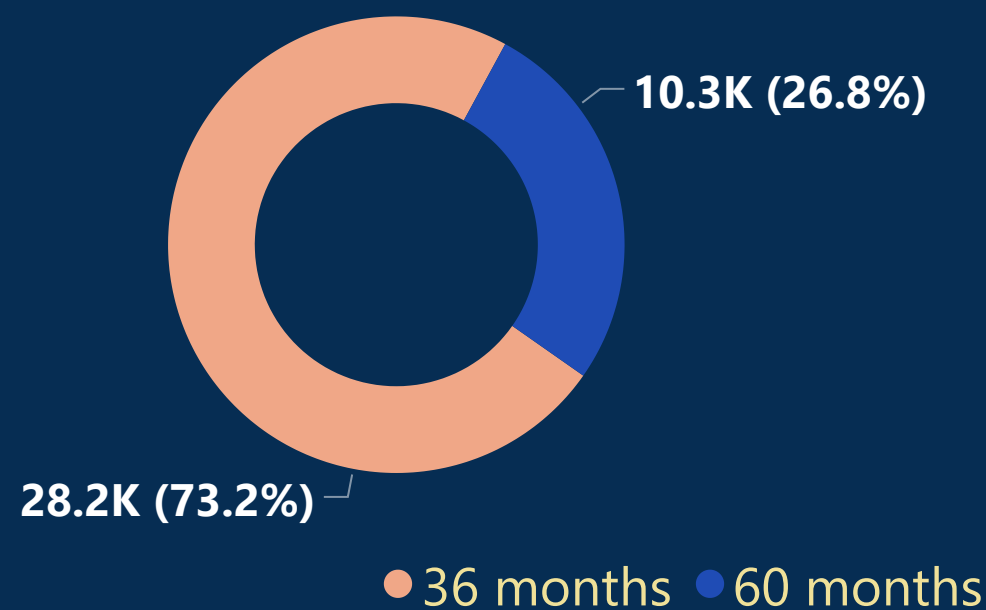
Total Loan Applications by Month




Total Loan Applications by State



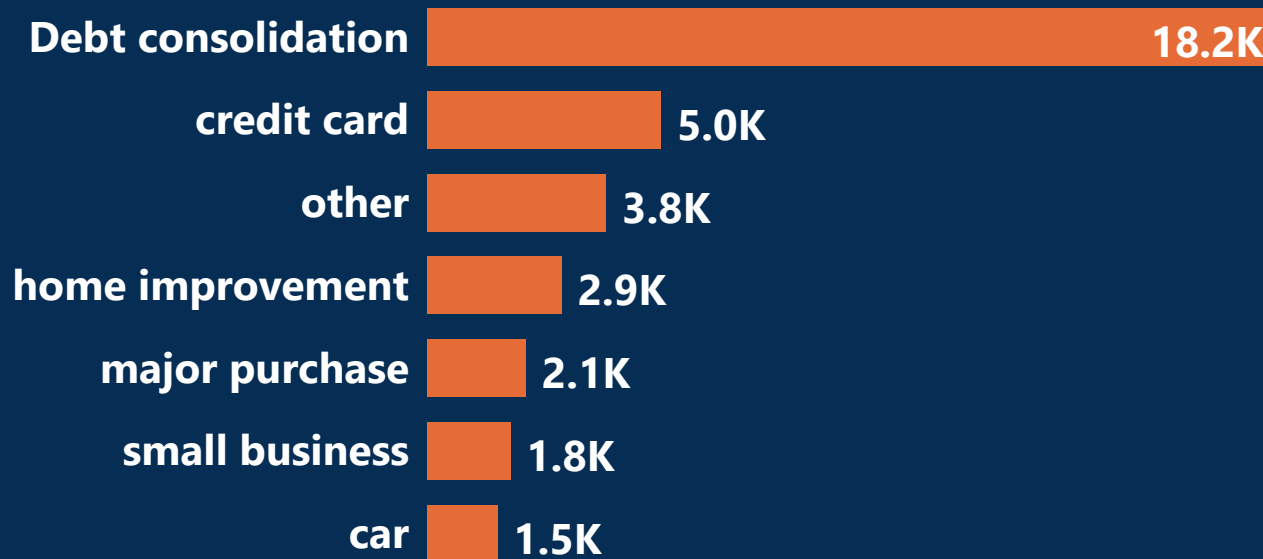
Total Loan Applications by Term



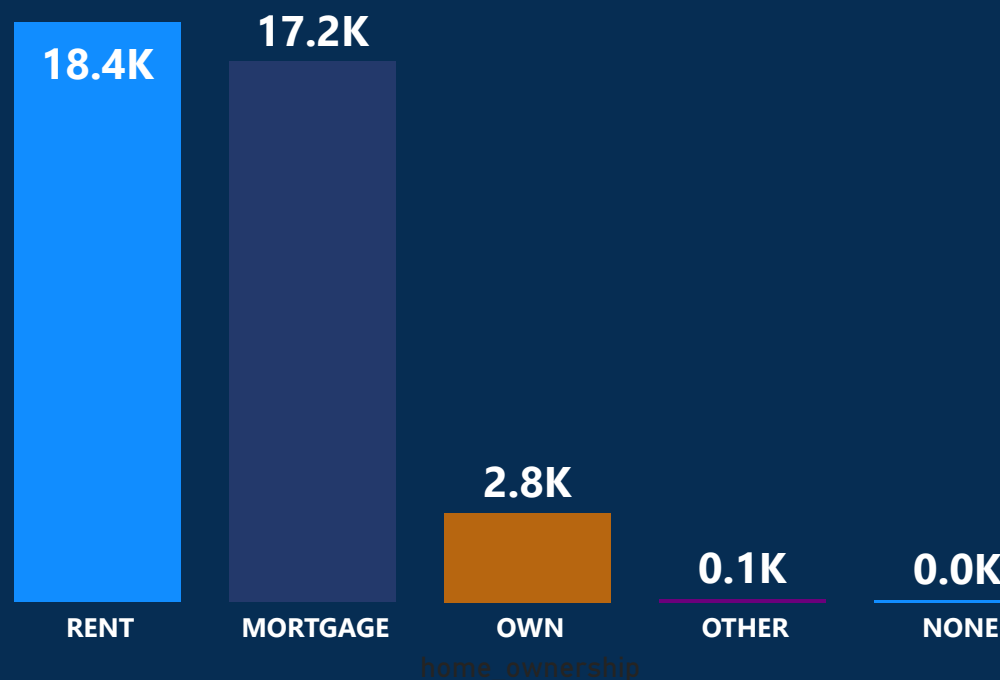
Total Loan Applications by Employee Length



Total Loan Applications by Purpose



Total Loan Applications by home_ownership



BANK LOAN REPORT | DETAILS



Menu

Summary

Overview

Details

Purpose

All

Grade

All

State

All

Total Loan Applications

38.6K

MTD

4.3K

MoM

6.5%

Total Funded Amount

\$435.8M

MTD

\$54.0M

MoM

11.5%

Total Amount Received

\$473.1M

MTD

\$58.1M

MoM

13.7%

Average Interest Rate

12.05%

MTD

12.4%

MoM

3.4%

Average DTI

13.33%

MTD

13.7%

MoM

2.7%

Id	Purpose	Grade	Sub Grade	Home Ownership	Issue Date	Amount Funded	Int Rate	Installment	Amount Received
432820	other	C	C3	RENT	Monday, August 09, 2021	\$1,000.0	13.57%	33.97	\$34.0
763325	moving	D	D5	RENT	Tuesday, May 11, 2021	\$1,000.0	17.49%	35.90	\$36.0
457883	other	B	B5	RENT	Tuesday, November 09, 2021	\$2,000.0	12.53%	66.94	\$67.0
529214	other	B	B3	RENT	Thursday, June 10, 2021	\$1,600.0	11.12%	34.89	\$70.0
690459	small business	C	C5	OWN	Thursday, March 11, 2021	\$3,000.0	14.17%	70.07	\$70.0
543732	moving	D	D3	RENT	Saturday, July 10, 2021	\$1,000.0	15.58%	34.96	\$79.0
366248	Debt consolidation	D	D2	RENT	Wednesday, December 08, 2021	\$2,450.0	14.42%	84.24	\$84.0
660835	wedding	C	C4	RENT	Thursday, February 11, 2021	\$4,000.0	13.80%	92.66	\$92.0
847552	other	E	E4	RENT	Wednesday, August 11, 2021	\$1,200.0	19.29%	44.17	\$97.0
489032	Debt consolidation	B	B2	MORTGAGE	Wednesday, March 10, 2021	\$20,000.0	10.25%	647.70	\$99.0
448326	educational	C	C1	RENT	Saturday, October 09, 2021	\$1,325.0	12.87%	44.57	\$103.0
867876	other	C	C1	RENT	Saturday, September 11, 2021	\$2,500.0	12.99%	56.87	\$113.0
606429	home improvement	C	C3	MORTGAGE	Sunday, October 10, 2021	\$1,200.0	12.98%	40.43	\$121.0
504214	moving	B	B1	RENT	Saturday, April 10, 2021	\$1,600.0	9.88%	51.54	\$122.0
754872	Debt consolidation	C	C5	OWN	Tuesday, May 11, 2021	\$1,600.0	15.23%	55.65	\$126.0
766424	other	E	E3	RENT	Saturday, July 11, 2021	\$5,000.0	18.78%	128.12	\$128.0