















































## FILTER

region All  
market All  
division All

**Customer**  
**Net Sales Performance**  
(All values in \$USD)

Note: Please do not modify this report

Customer	2019	2020	2021	2021 vs 2020
Acclaimed Stores	1.4 M	2.9 M	10.9 M	 378.08%
All-Out		0.2 M	0.8 M	 495.70%
Amazon	12.2 M	37.5 M	82.1 M	 218.87%
Argos (Sainsbury's)	0.4 M	0.7 M	2.3 M	 305.98%
Atlas Stores	0.2 M	0.7 M	3.2 M	 470.34%
Atliq e Store	7.2 M	23.7 M	53.0 M	 223.83%
AtliQ Exclusive	9.6 M	17.7 M	61.1 M	 345.77%
BestBuy	0.9 M	1.8 M	6.3 M	 356.08%
Boulanger	0.2 M	0.8 M	4.1 M	 492.93%
Chip 7	0.6 M	1.3 M	5.5 M	 416.07%
Chiptec		0.4 M	3.0 M	 722.03%
Control	0.9 M	2.2 M	7.7 M	 349.23%
Coolblue	0.5 M	1.2 M	4.2 M	 360.00%
Costco	1.1 M	2.8 M	9.3 M	 337.37%
Croma	1.7 M	2.5 M	7.5 M	 305.11%
Currys (Dixons Carphone)	0.3 M	0.8 M	1.9 M	 246.94%
Digimarket	0.8 M	1.7 M	4.1 M	 241.05%
Ebay	2.6 M	6.3 M	15.2 M	 242.16%
Electricalsara Stores	0.1 M	0.6 M	1.9 M	 285.96%
Electricalsbea Stores		0.1 M	0.7 M	 504.64%
Electricalslance Stores	0.1 M	0.7 M	2.3 M	 313.34%
Electricalslytical	1.8 M	2.6 M	11.9 M	 457.50%
Electricalsocity	2.3 M	3.5 M	12.4 M	 358.75%
Electricalsquipo Stores	0.2 M	0.7 M	3.6 M	 535.32%
Elite	0.4 M	0.8 M	4.1 M	 495.52%
Elkjøp	0.5 M	1.3 M	5.2 M	 391.90%
Epic Stores	0.4 M	0.9 M	4.2 M	 446.06%
Euronics	0.4 M	0.9 M	3.9 M	 444.67%
Expert	0.8 M	1.8 M	6.4 M	 363.98%
Expression	1.7 M	3.0 M	9.8 M	 328.24%
Ezone	1.5 M	2.0 M	7.9 M	 391.62%
Flawless Stores	0.1 M	0.5 M	1.8 M	 396.28%
Flipkart	2.9 M	8.3 M	19.3 M	 231.03%
Fnac-Darty	0.5 M	0.8 M	2.9 M	 349.77%
Forward Stores	0.6 M	1.5 M	4.1 M	 271.97%
Girias	1.5 M	2.1 M	8.7 M	 419.29%
Info Stores	0.1 M	0.5 M	1.8 M	 384.09%
Insight	0.4 M	1.0 M	2.8 M	 271.84%
Integration Stores		0.2 M	1.4 M	 887.19%
Leader	4.7 M	6.0 M	18.8 M	 314.81%
Logic Stores	0.2 M	0.9 M	4.8 M	 515.17%
Lotus	1.5 M	2.1 M	8.1 M	 382.61%
Neptune	1.0 M	3.4 M	16.1 M	 471.50%
Nomad Stores	0.5 M	1.6 M	4.0 M	 246.89%

## AtliQ Hardwares



Notebillig	0.2 M	0.4 M	1.1 M	<div></div>	287.39%
Nova		0.0 M	0.4 M	<div></div>	2664.92%
Novus	1.9 M	3.7 M	9.9 M	<div></div>	264.20%
Otto	0.3 M	0.4 M	1.2 M	<div></div>	298.58%
Premium Stores	0.5 M	1.1 M	3.9 M	<div></div>	353.09%
Propel	1.6 M	2.5 M	10.8 M	<div></div>	440.64%
Radio Popular	0.5 M	1.5 M	5.3 M	<div></div>	362.56%
Radio Shack	0.8 M	1.7 M	5.4 M	<div></div>	311.51%
Reliance Digital	1.6 M	2.6 M	9.7 M	<div></div>	377.90%
Relief	0.4 M	1.0 M	4.1 M	<div></div>	403.57%
Sage	4.8 M	6.4 M	20.7 M	<div></div>	321.52%
Saturn	0.2 M	0.4 M	1.2 M	<div></div>	310.46%
Sorefoz	0.6 M	1.1 M	4.7 M	<div></div>	433.63%
Sound	0.6 M	1.7 M	4.4 M	<div></div>	260.26%
Staples	1.2 M	2.9 M	8.8 M	<div></div>	306.95%
Surface Stores	0.1 M	0.5 M	2.1 M	<div></div>	398.80%
Synthetic	1.9 M	4.4 M	12.2 M	<div></div>	275.98%
Taobao	0.2 M	1.3 M	3.3 M	<div></div>	248.66%
UniEuro	0.6 M	1.6 M	7.3 M	<div></div>	457.03%
Vijay Sales	1.7 M	2.1 M	8.5 M	<div></div>	397.78%
Viveks	1.6 M	2.2 M	7.8 M	<div></div>	348.10%
walmart	1.3 M	2.6 M	9.7 M	<div></div>	370.45%
Zone	0.3 M	1.6 M	5.3 M	<div></div>	336.20%
<b>Grand Total</b>	<b>87.5 M</b>	<b>196.7 M</b>	<b>598.9 M</b>		<b>304.48%</b>