

Results of the Simulation Completed at: 30/01/2023 13:12:01

Overall Response Time Summary

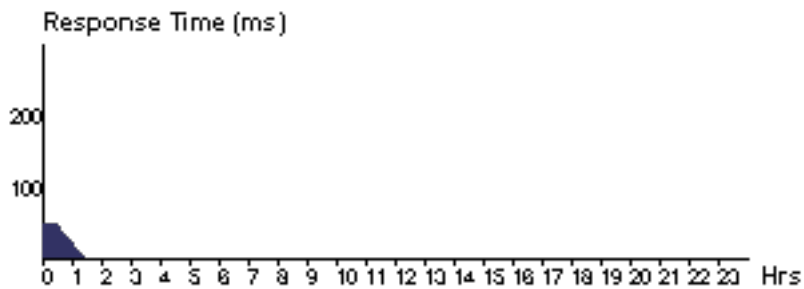
	Avg (ms)	Min (ms)	Max (ms)
Overall response time:	159.21	38.34	370.61
Data Center processing time:	0.30	0.02	0.86

Response Time by Region

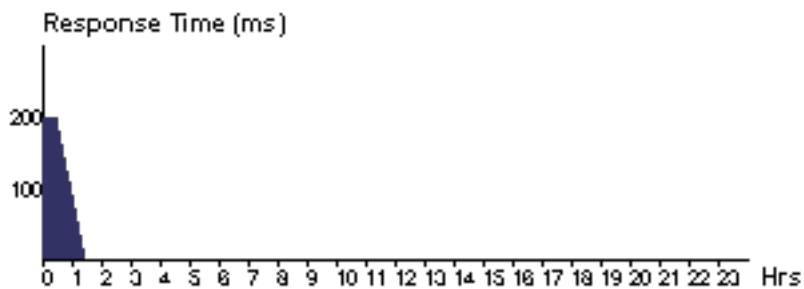
Userbase	Avg (ms)	Min (ms)	Max (ms)
UB1	50.05	41.11	60.61
UB2	200.77	161.11	247.11
UB3	199.59	161.11	246.12
UB4	299.82	234.11	370.61
UB5	50.16	38.34	61.11

User Base Hourly Response Times

UB1

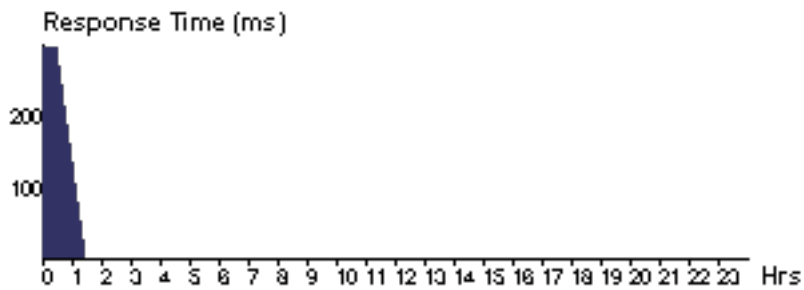
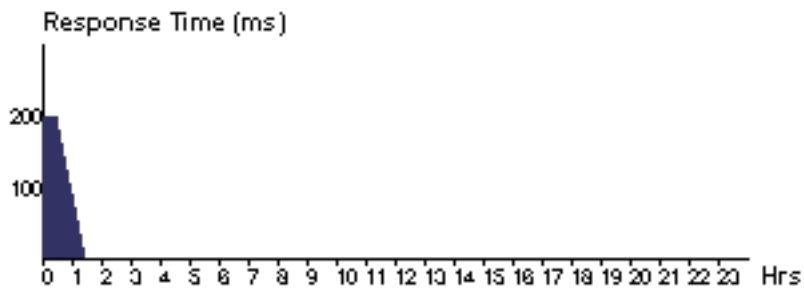


UB2

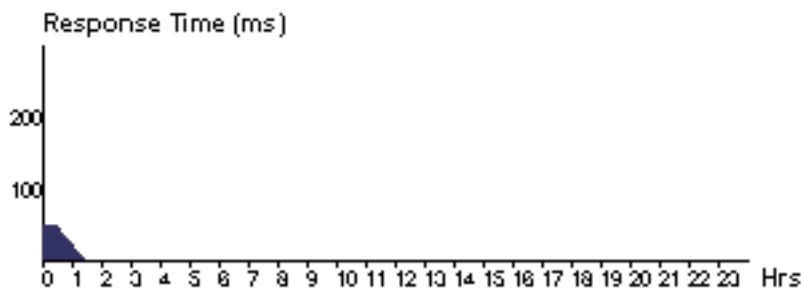


UB3

UB4



UB5



Data Center Request Servicing Times

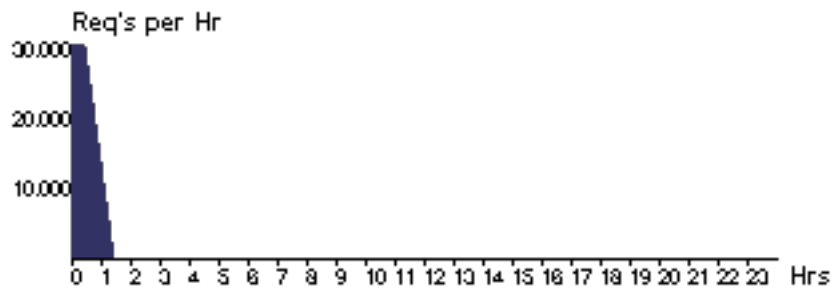
Data Center	Avg (ms)	Min (ms)	Max (ms)
20051634_DC1	0.30	0.02	0.86

Data Center Hourly Average Processing Times

20051634_DC1

Data Center Hourly Loading

20051634_DC1



Cost

Total Virtual Machine Cost (\$): 0.50

Total Data Transfer Cost (\$): 0.32

Grand Total: (\$) 0.82

Data Center	VM Cost \$	Data Transfer Cost \$	Total \$
20051634_DC1	0.50	0.32	0.82