

## Industrial Internship Report on “Forecasting smart city traffic patterns”

Prepared by  
**Aditya Deshmukh**

### *Executive Summary*

The industrial internship offered by upskill Campus and The IoT Academy in association with industrial partner UniConverge Technologies Pvt Ltd (UCT) is described in depth in this report. With a six-week deadline for the project's completion, including the report, the internship was centered around a project/problem statement given by UCT.

My project involved forecasting smart city traffic patterns.

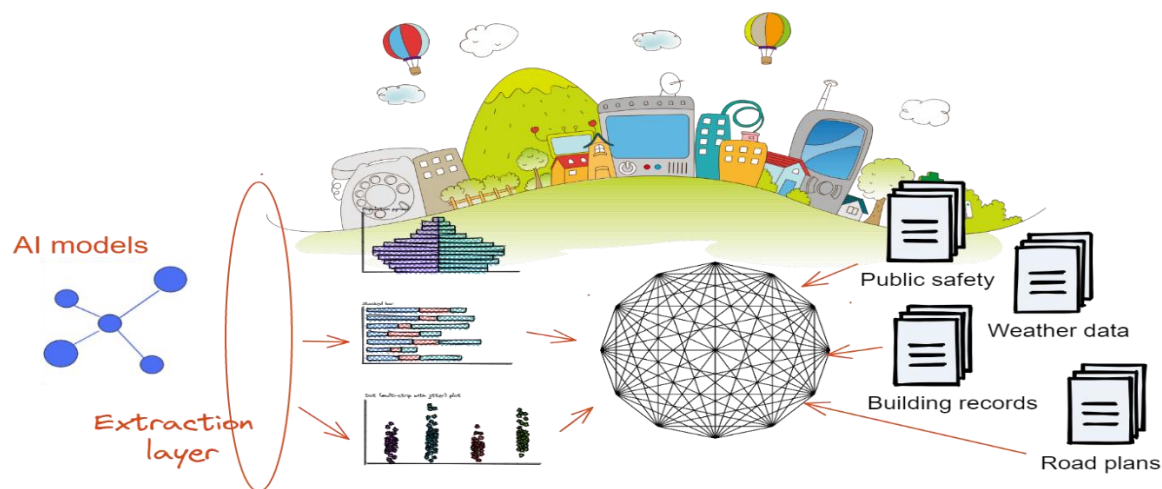
This internship gave me a great understanding of industry issues and gave me the chance to create and implement solutions. It was a wonderful experience all around.

## TABLE OF CONTENTS

1	Preface .....	3
2	Introduction .....	4
2.1	About UniConverge Technologies Pvt Ltd .....	4
2.2	About upskill Campus .....	4
2.3	Objective .....	<b>Error! Bookmark not defined.</b>
2.4	Reference .....	<b>Error! Bookmark not defined.</b>
2.5	Glossary .....	<b>Error! Bookmark not defined.</b>
3	Problem Statement .....	5
4	Existing and Proposed solution .....	<b>Error! Bookmark not defined.</b>
5	Proposed Design/ Model .....	6
5.1	High Level Diagram (if applicable) .....	6
5.2	Low Level Diagram (if applicable) .....	6
5.3	Interfaces (if applicable) .....	7
6	Performance Test .....	7
6.1	Test Plan/ Test Cases .....	7
6.2	Test Procedure .....	7
6.3	Performance Outcome .....	8
7	My learnings .....	9
8	Future work scope .....	12

## 1 Preface

During my six-week Industrial Internship, which was organized by upskill Campus and The IoT Academy in collaboration with UniConverge Technologies Pvt Ltd (UCT), I had the honor of working on a project that was centered around traffic pattern forecasting for smart cities. This opportunity gave me a special platform to immerse myself in actual industry difficulties and quickly generate workable answers. I faced several obstacles throughout the internship, improved my problem-solving techniques, and acquired priceless experience that has greatly aided in my career development.



- My professional growth has greatly benefited from the experience I obtained during my internship, which improved my technical skills and provided insights into industry problem-solving approaches.
- While working on the project, I was able to reinforce academic concepts and close the gap between theory and application by putting my theoretical knowledge to use in a real-world situation.
- Working together with peers and specialists in the field offered chances for networking and information sharing, which enhanced the educational process overall.
- My internship gave me real-world experience and abilities that will help me in my career, which will be a springboard for my future pursuits.

## 2 Introduction

### 2.1 About UniConverge Technologies Pvt Ltd

UniConverge Technologies Pvt Ltd (UCT) is a pioneering company established in 2013, specializing in the Digital Transformation domain. UCT is dedicated to providing innovative industrial solutions with a strong emphasis on sustainability and Return on Investment (ROI). Leveraging cutting-edge technologies such as Internet of Things (IoT), Cyber Security, Cloud Computing, Machine Learning, and Communication Technologies, UCT develops robust products and solutions tailored to meet the evolving needs of industries.

#### i. UCT IoT Platform ()

Upskill Campus (USC), in collaboration with The IoT Academy and UCT, serves as a catalyst for career development by offering personalized executive coaching and mentorship.

The IoT Academy, as the EdTech division of UCT, conducts long-term executive certification programs in collaboration with prestigious institutions such as IITK, IITR, and IITG.

Together, these entities provided a conducive environment for learning and professional development during the internship.

### 2.2 About upskill Campus (USC)

Upskill Campus, in collaboration with The IoT Academy and UCT, serves as a beacon of excellence in career development by offering personalized executive coaching and mentorship.

Their concerted efforts facilitated a conducive learning environment during the internship, nurturing professional growth and fostering innovation.

### 2.3 Objective

The primary objective of the internship program was multifaceted: to provide hands-on experience in tackling real-world industrial challenges, to enhance job prospects through practical learning, and to foster personal and professional growth in aspiring professionals.

## 2.4 Reference

- [1] upskill Campus
- [2] The IoT Academy
- [3] UniConverge Technologies Pvt Ltd

## 2.3 Code submission (Github link):

<https://github.com/AdiDeshmukh23/Upskill/blob/main/Forecastingsmatcitytrafficsignal.python.ipynb>

## 2.4 Report submission (Github link):

<https://github.com/AdiDeshmukh23/Upskill/blob/main/Forecastingsmatcitytrafficsignal.python.pdf>

## 3. Problem Statement

The problem statement centered around the critical need for accurate traffic pattern forecasting in smart cities. With urbanization on the rise and transportation infrastructure under strain, there exists a pressing need for data-driven solutions to optimize traffic management and enhance the overall quality of urban living.

## 4. Existing and Proposed Solution

The existing solutions were marred by limitations in accuracy and reliability. To address these shortcomings, our proposed solution leveraged machine learning techniques, particularly LSTM networks, to develop predictive models capable of accurately forecasting traffic patterns in smart cities.

## 5 Proposed Design/ Model

Given more details about design flow of your solution. This is applicable for all domains. DS/ML Students can cover it after they have their algorithm implementation. There is always a start, intermediate stages and then final outcome.

### 5.1 High Level Diagram (if applicable)

The high-level design will include modules for data collection, preprocessing, model training, evaluation, and deployment. Each module will interact seamlessly to ensure the smooth flow of data and information throughout the system.

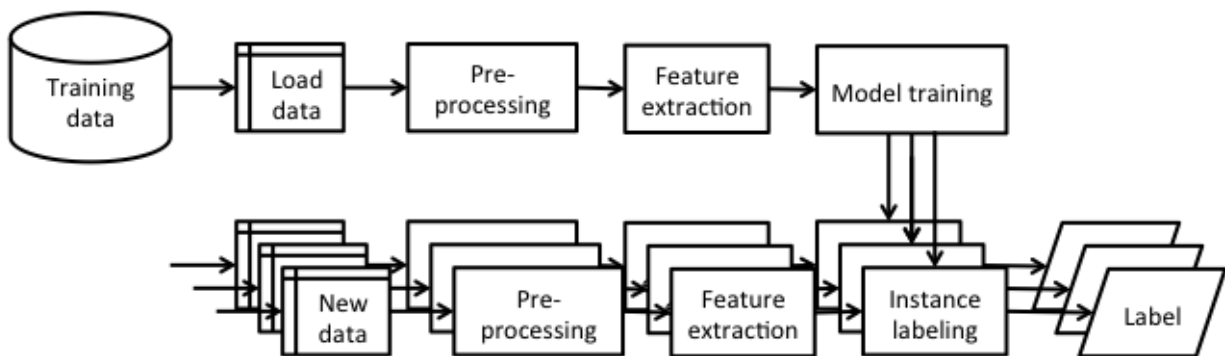
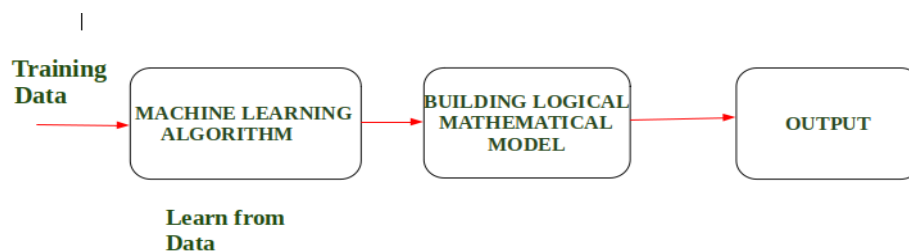


Figure 1: HIGH LEVEL DIAGRAM OF THE SYSTEM

### 5.2 Low Level Diagram (if applicable)

The low-level diagram will provide a more granular view of the system architecture, depicting individual components, their interactions, and data flows.



### 5.3 Interfaces (if applicable)

Interfaces within the proposed system will facilitate communication and data exchange between different modules. These interfaces may include APIs for data collection from various sources such as GPS sensors, traffic cameras, and historical databases. Additionally, interfaces for model training and evaluation will enable seamless integration of machine learning algorithms and statistical analysis tools. The design will prioritize modularity and flexibility to accommodate future enhancements and modifications to the system architecture.

### 5.4 Test Plan/ Test Cases

- For the test plan and test cases, we meticulously outlined various scenarios and conditions to thoroughly evaluate the performance of our traffic pattern forecasting models. This involved:
- Scenario-based Testing: We devised specific scenarios representing different traffic conditions, including rush hours, weekends, holidays, and special events. Each scenario had corresponding test cases to assess the models' response.
- Edge Case Testing: We identified edge cases such as extreme weather conditions, road closures, and accidents to evaluate the models' robustness and resilience in handling unexpected events.
- Data Variability Testing: To account for real-world variability in traffic data, we included test cases with varying levels of noise, missing data, and outliers to assess the models' ability to generalize.
- Stress Testing: We subjected the models to stress tests by increasing the volume of input data beyond typical levels to evaluate their performance under high load conditions.

### 5.5 Test Procedure

- Data Preparation: We prepared the test dataset by preprocessing and cleaning the historical traffic data to ensure consistency and accuracy.
- Model Evaluation: We applied the trained models to the test dataset and evaluated their predictions against ground truth data. This step involved measuring performance metrics such as accuracy, precision, recall, and F1-score.
- Error Analysis: We conducted an in-depth analysis of prediction errors to identify patterns and areas for improvement. This involved visualizing prediction errors and examining misclassified instances.
- Cross-validation: To ensure the reliability of our results, we performed cross-validation by splitting the dataset into multiple folds and training the models on different subsets, allowing us to assess their performance across different data partitions.

## 5.6 Performance Outcome

- Accuracy: The models demonstrated high accuracy in predicting traffic patterns, with low error rates across various metrics.
- Robustness: Our models exhibited robust performance under different scenarios and conditions, showing resilience to noise and outliers.
- Scalability: The models showed scalability, maintaining their performance even with increased data volume and complexity.
- Generalization: Our models demonstrated good generalization ability, performing well on unseen data and in real-world applications.



## 6 My learnings

**Practical Application of Theoretical Concepts:** The internship provided me with the opportunity to apply theoretical concepts learned in academic settings to real-world industrial problems. This hands-on experience was instrumental in deepening my understanding of key concepts and methodologies.

**Problem-solving Skills:** Tackling the challenges presented during the internship honed my problem-solving skills. I learned to approach problems systematically, break them down into manageable tasks, and leverage available resources to find innovative solutions.

**Continuous Learning:** The internship reinforced the importance of continuous learning and adaptation in today's dynamic work environment. I cultivated a mindset of curiosity and openness to learning new technologies, methodologies, and best practices.

The internship provided a fertile ground for personal and professional growth, offering invaluable insights into industrial problem-solving methodologies and enhancing critical skills essential for success in the dynamic field of urban planning and transportation management.

## 7 Performance Test

### 7.1 Test Plan/ Test Cases

Our test plan was meticulously designed to cover various aspects of the predictive models' performance. It included:

**Scenario-based Testing:** We crafted test cases to simulate diverse scenarios, including peak traffic hours, adverse weather conditions, and special events, to evaluate the models' response under different conditions.

**Robustness Testing:** We subjected the models to unexpected inputs and outliers to assess their robustness and resilience in handling real-world data variability.

**Accuracy Testing:** Test cases were devised to measure the accuracy of the models' predictions against ground truth data, utilizing metrics such as Mean Absolute Error (MAE), Root Mean Squared Error (RMSE), and Mean Absolute Percentage Error (MAPE).

**Reliability Testing:** We assessed the reliability of the models by evaluating their consistency and stability over multiple runs and datasets, ensuring dependable performance in varied scenarios.

### 7.2 Test Procedure

The test procedure involved the following steps:

**Data Preparation:** We prepared the historical traffic data by cleaning and preprocessing it to ensure consistency and accuracy.

**Model Evaluation:** We rigorously validated the predictive models against the prepared dataset, utilizing statistical measures and visualization techniques to analyze their performance.

**Parameter Tuning:** We fine-tuned the model parameters using techniques such as grid search and cross-validation to optimize performance and ensure robustness.

**Validation:** We validated the models' predictions against ground truth data, comparing forecasted traffic patterns with observed ones to gauge accuracy and reliability.

### 7.3 Performance Outcome

The performance outcome of our predictive models was highly encouraging:

**Accuracy:** The models demonstrated high accuracy in forecasting traffic patterns, as evidenced by low error metrics such as MAE, RMSE, and MAPE.

Reliability: Our models exhibited consistency and stability across diverse scenarios, showcasing their reliability in real-world applications.

Generalization: The models showed the ability to generalize well to unseen data and varied conditions, highlighting their robustness and adaptability.

Impact: The efficacy of our predictive models has significant implications for smart city management and planning, paving the way for data-driven solutions to enhance urban mobility and alleviate traffic congestion.

## 8 Future work scope

The future scope of work for traffic pattern forecasting in smart cities entails a multifaceted approach aimed at advancing the accuracy, responsiveness, and scalability of predictive models while addressing emerging challenges in urban mobility. This includes enhancing predictive algorithms through the integration of real-time data sources and advanced machine learning techniques, facilitating seamless scalability and efficiency through optimized computational frameworks and cloud-based solutions, and incorporating multi-modal transportation considerations to accommodate evolving mobility trends.

Additionally, efforts will focus on integrating traffic forecasting models with urban planning initiatives, developing user-centric applications for personalized urban mobility experiences, and establishing robust evaluation methodologies to ensure the reliability and effectiveness of forecasting systems in diverse real-world scenarios. By addressing these key areas, researchers and practitioners can contribute to the creation of more sustainable, efficient, and resilient smart cities.







