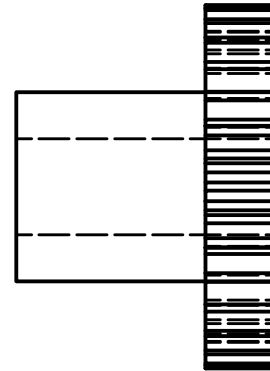
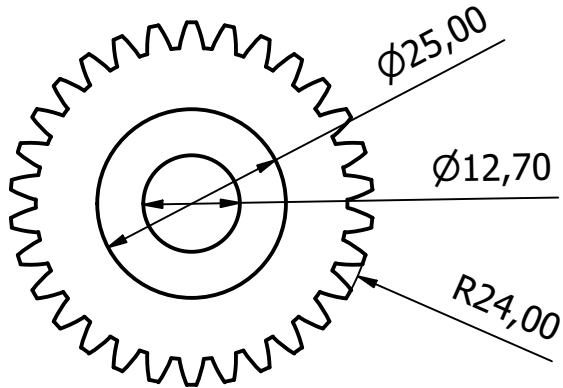
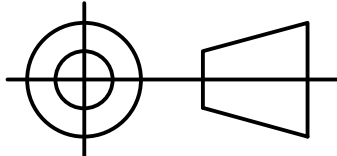


CALCULATIONS:

Module: 1.5
 No. of Teeth: 30
 Facewidth: 10.0
 Gear Ratio: 1.9
 Center Distance: 65.250
 Pressure Angle: 20.0 deg
 Helix angle: 0.0 deg



All dimensions in mm

PART NAME Spur Gear 1		GUIDE Mr. Dharamvir Kumar	
MATERIAL USED Mild Steel		INSTRUCTOR Dr. Mohit Law	
			
QUANTITY 2	PART NO. 3	GROUP 49	
CREATED BY Utkarsh Kumar		DATE 12-02-2023	SCALE 1:1