

Week_Start_Date

All

Customer_Job

All

Q4

Q3

Q2

Q1

F

M

Credit Card Transaction Report

Silver

Blue

Gold

Platinum

Transaction
Count

656K


Total Interest

7.84M

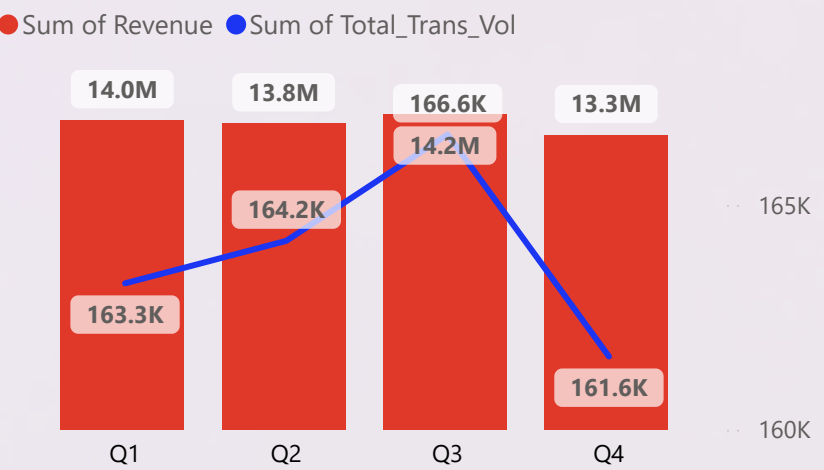
Revenue

55.32M

Revenue by Used Chip



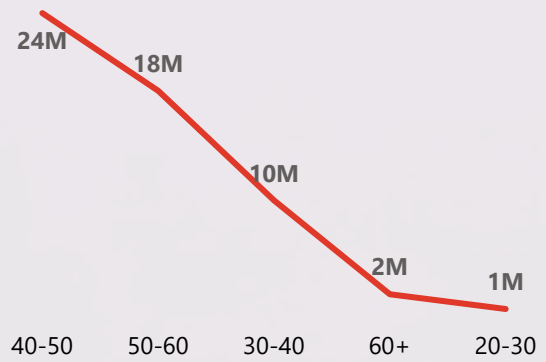
QTR Revenue and Total Trans Count



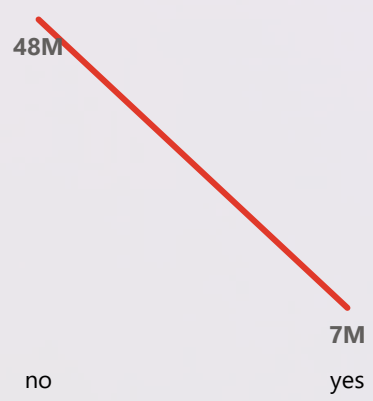
Revenue by Exp Type



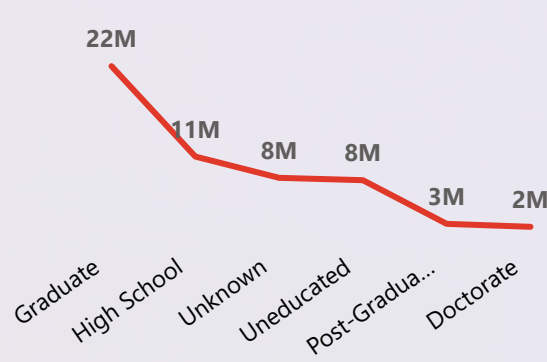
Revenue by Age Group



Revenue by Personal Loan



Revenue Education Level



Card_Category	Sum of Revenue	Sum of Total_Trans_Amt	Sum of Interest_E
Blue	46139521	36957875	64,95,8
Gold	2454073	2024078	3,73,7
Platinum	1135608	953314	1,61,6
Silver	5586343	4586746	8,12,0
Total	55315545	44522013	78,43,3

Week_Start_Date

All

Customer_Job

All

Q4

Q3

Q2

Q1

Credit Card Customer Report

Income

576M

Total Interest

7.84M

Revenue

55.32M

Silver

Blue

Gold

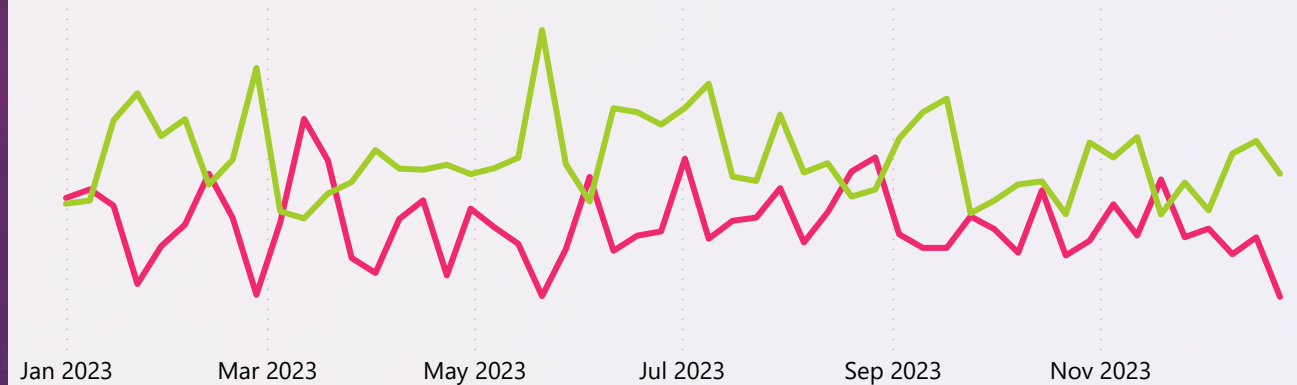
Platinum

M

F

Customer_Job	Sum of Revenue	Sum of Total_Trans_Amt	Sum of Interest_Earned
Businessman	17387850	14285412	25,39,390.31
White-collar	10114685	8221742	14,41,073.93
Govt	8111727	6507875	11,60,016.37
Selfemployeed	8261781	6395026	11,19,741.81
Blue-collar	6004207	5488828	8,53,800.57
Total	55315545	44522013	78,43,382.23

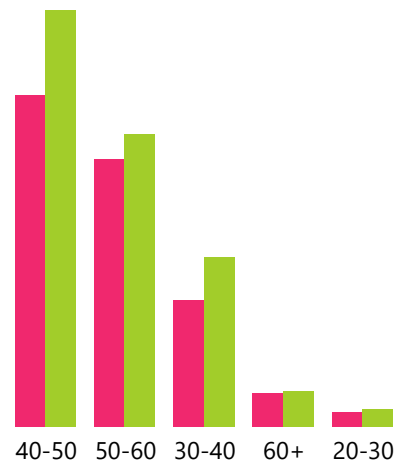
Revenue by Year, Month and Gender



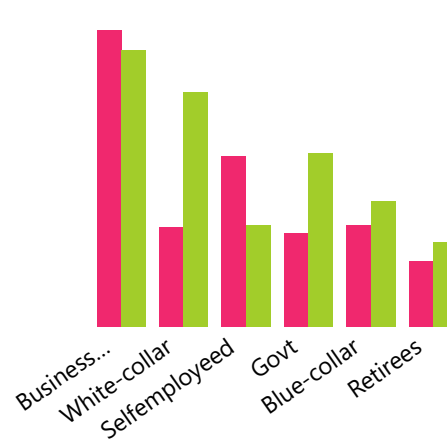
Revenue by Income



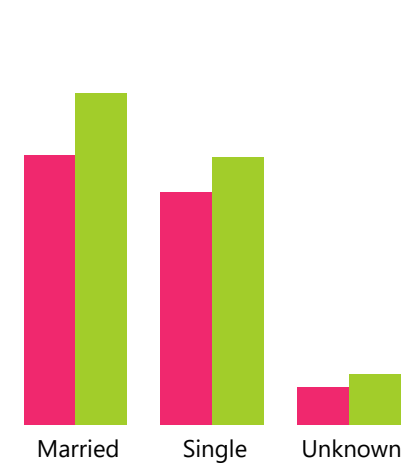
Revenue by Age group



Revenue by Cust_job



Revenue by Marital status



Top 5 States

