



SWASEVA APPLICATION DASHBOARD

Filter Pannel

Date Range

11/02/2024 10/02/2025

Specialization

All

Location

All

Policy Type

All

Age Group

All

Total Appointments

2000

Completed Appointments

502

Total Pharmacy Revenue

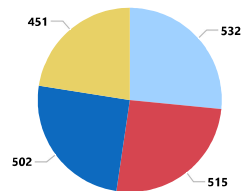
\$5.12M

Total Policies Sold

2000

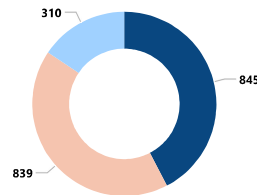
Appointment Status

Scheduled Cancelled Completed Rescheduled



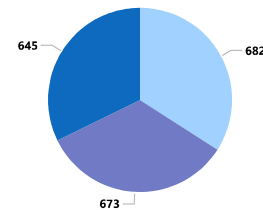
Patient by Gender

Male Female Other



Feedback by Complaint_Status

Resolved Pending Not Applicable

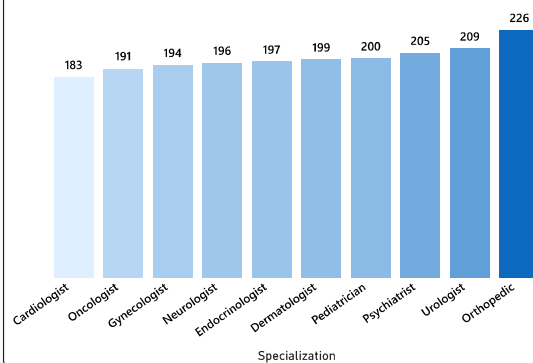


Avg Feedback Rating

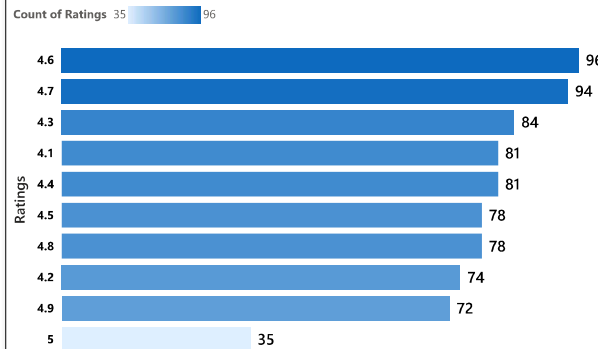
3.03

0.00 5.00

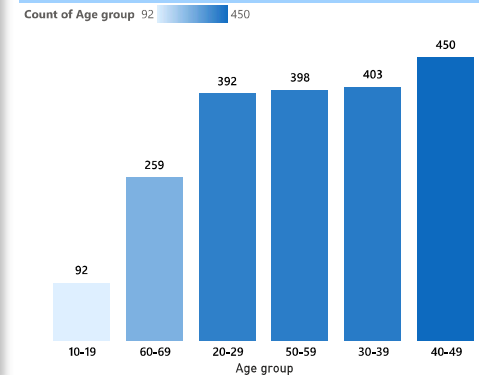
Doctor by Specialization



Hospital by Ratings



Patient by Age group



Count of Appointment by Status