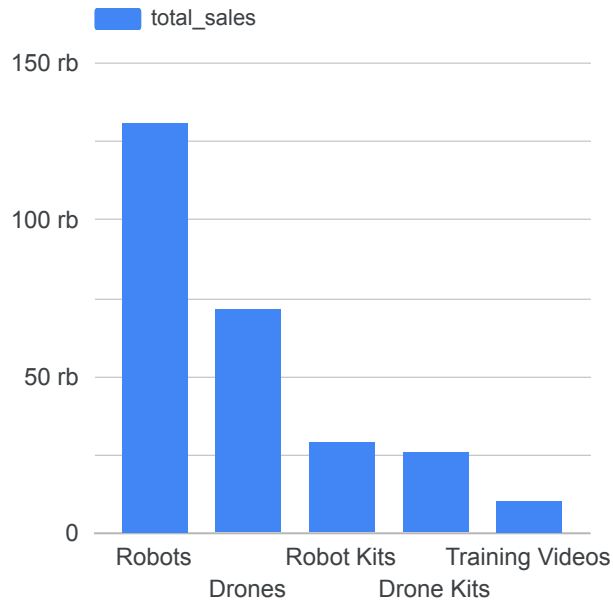
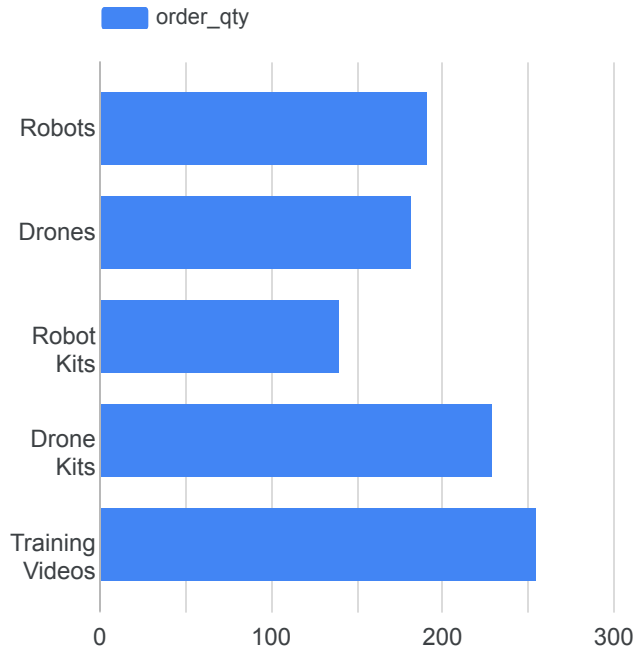


Total Sales by Product Category



Total Quantity by Product Category

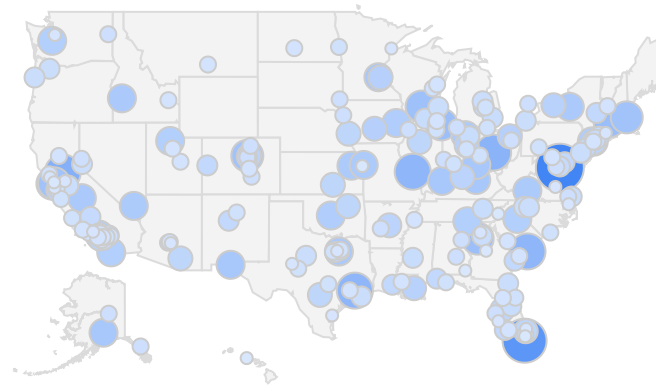


total_sales
277,538 rb

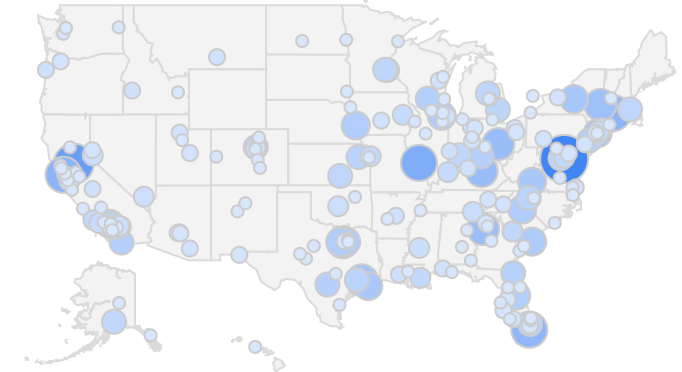
order_qty
1.751,000

cust_email
442,00

Total sales by Based on City



Total Order Quantity Based on City



1 53

Total sales by Customer City

	cust_city	total_sales ▾
1.	Washington	13.351,67
2.	Sacramento	9.776,94
3.	Saint Louis	7.882,85
4.	San Francisco	6.881
5.	Springfield	6.816,91
6.	Miami	6.586,09
7.	Columbus	5.775,89

1 - 100 / 207 < >

15,98 13.351,67

Total quantity by Customer City

	cust_city	order_qty ▾
1.	Washington	53
2.	Miami	44
3.	Birmingham	33
4.	Sacramento	30
5.	Columbus	28
6.	Houston	27
7.	Charleston	27

1 - 100 / 207 < >