

Year

2012

2013

2014

2015

\$12.64M

Sales

178.31K

Quantity

4

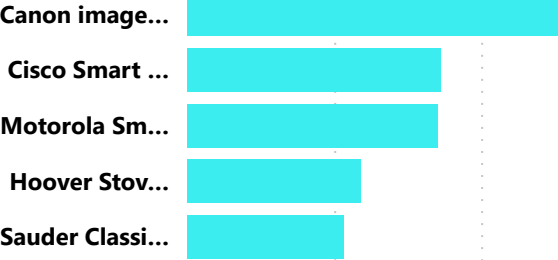
Average of Delivery Days

1079

Return Orders

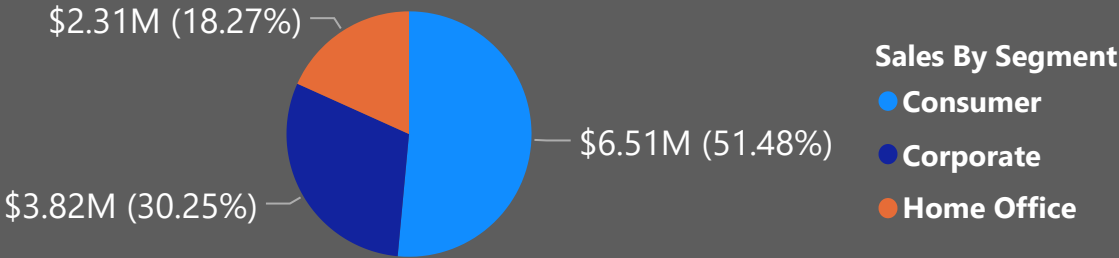
Top 5 Profit Products

Product Name



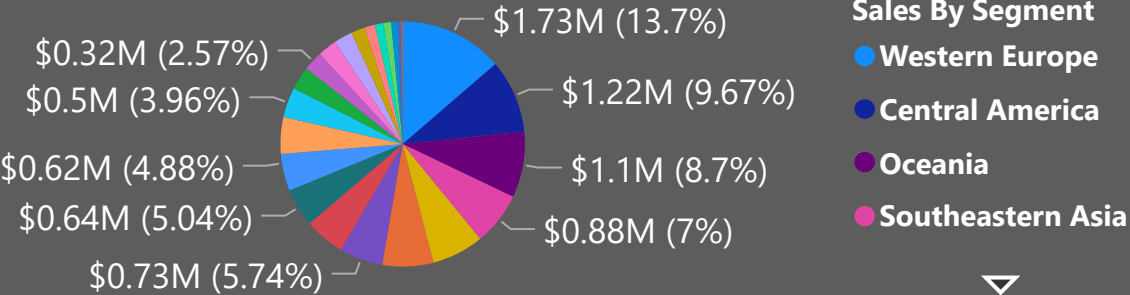
10K 20K  
Profit

Sales by Segment



Sales By Segment  
● Consumer  
● Corporate  
● Home Office

Sales by Region



Sales By Segment  
● Western Europe  
● Central America  
● Oceania  
● Southeastern Asia

Top Regions Profits

