



SALES DASHBOARD

Total Sales

2.33M

Total Profit

292.30K

Total Quantity

39K

Shipment Mode

- ☐ First Class
- ☐ Same Day
- ☐ Second Class
- ☐ Standard Class

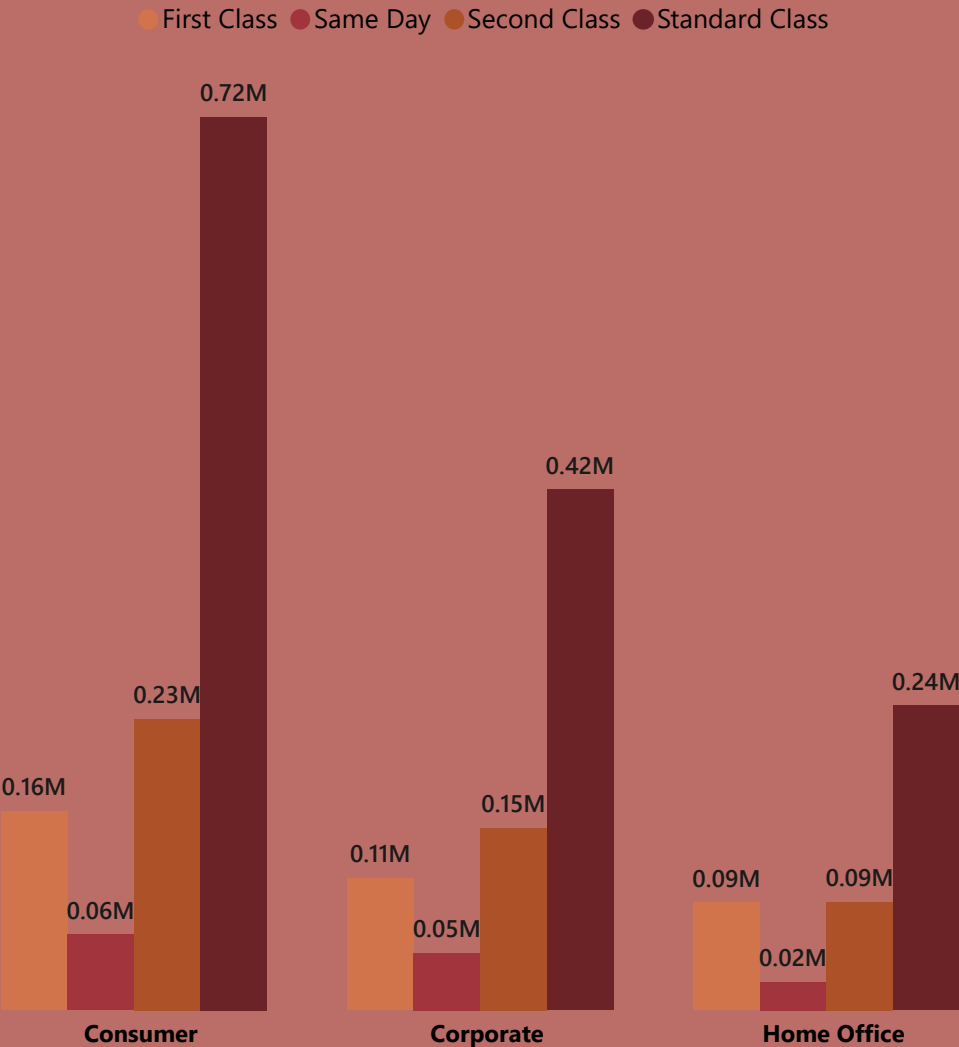
Category

- ☐ Furniture
- ☐ Office Supplies
- ☐ Technology


Country/State

- ☒ Canada
 - ☐ Alberta
 - ☐ British Colu...
 - ☐ Manitoba
 - ☐ New Brunsw...
 - ☐ Newfoundla...
 - ☐ Nova Scotia
 - ☐ Ontario

Sales by Segment and Shipment Mode



Sum of Sales and Profit Category Wise

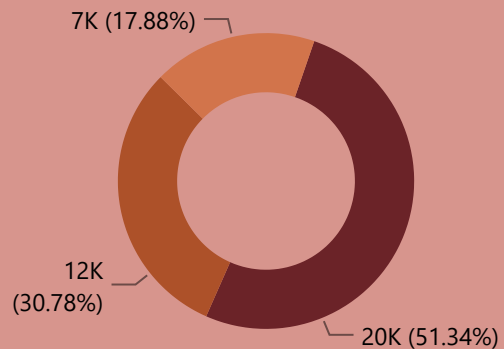


Monthly Distribution of Order Sales and Profit

Month Name	Count of Order ID	Sum of Profit	Sum of Sales
November	1474	35,541.26	3,52,665.99
December	1470	44,229.85	3,30,218.18
September	1399	37,234.56	3,08,883.67
October	843	33,214.51	2,07,126.26
May	758	22,850.03	1,58,765.03
June	725	21,508.21	1,53,460.00
August	722	22,942.42	1,61,821.92
July	718	14,013.55	1,49,001.71
March	711	29,345.04	2,10,672.09
April	670	11,625.52	1,38,098.75
January	404	9,497.25	96,069.52
February	328	10,331.61	1,03,751.05
Total	10194	2,92,296.81	23,26,534.35

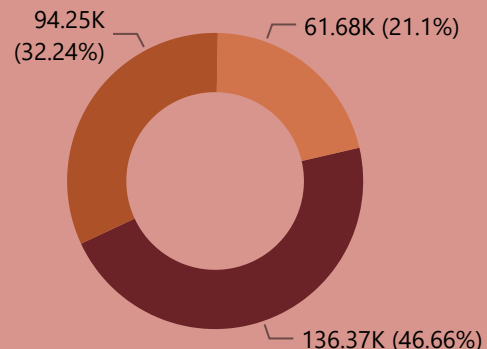
Sum of Quantity by Segment

● Consumer ● Corporate ● Home Office



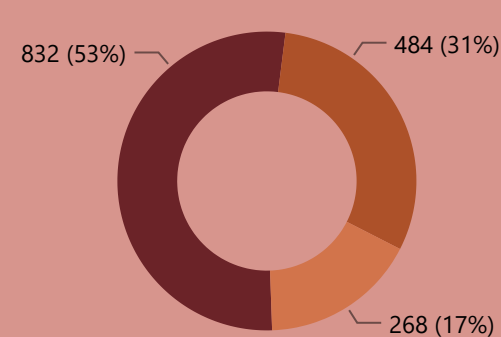
Sum of Profit by Segment

● Consumer ● Corporate ● Home Office



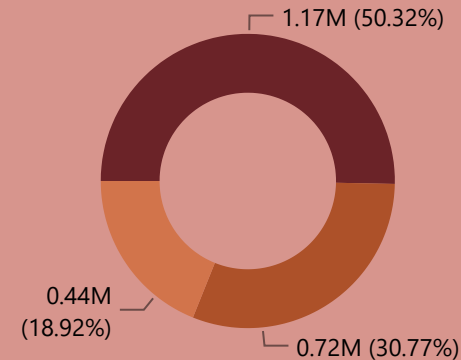
Sum of Discount by Segment

● Consumer ● Corporate ● Home Office

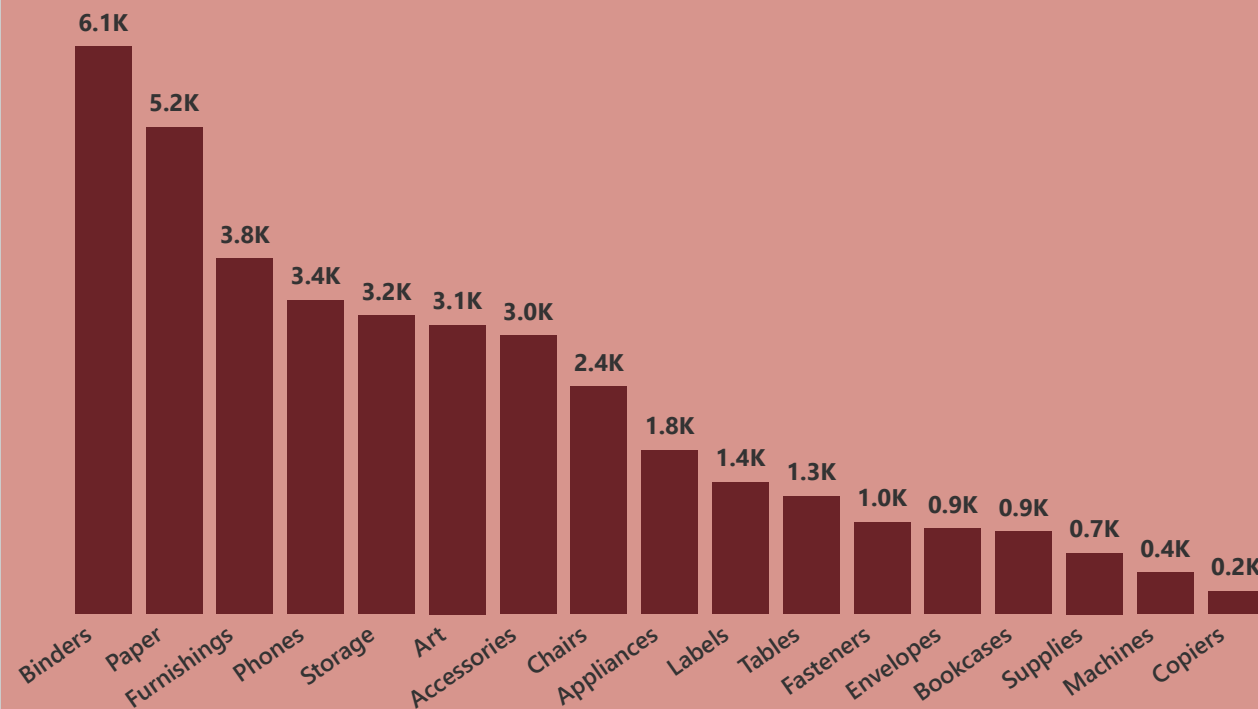


Sum of Sales by Segment

● Consumer ● Corporate ● Home Office



Sum of Quantity by Sub-Category



Sum of Quantity by Shipping Mode

